






ENGINEERED PERFORMANCE SUSPENSION

KEY BENEFITS

The ride quality of rubber, with the performance of solid links. Long lasting durability. Resistant to chemicals, oils and weathering. Enhanced handling, steering response and road holding stability. Increased braking capacities and positive brake pedal 'feel'.

RANGE COVERS Control/wishbone arms Radius/ caster rods Trailing arms Panhard Rods Watts Linkage Subframe Mounts Sway bar mounts & links Bumpstops Engine mounts Steering components & much more...



WHITELINE has engineered a wide range of products to cover the common passenger, commercial and 4x4 markets and will continue to grow the range to service new models and escalating demand.

REPLACEMENT SUSPENSION ARMS

All would agree that the time & stress to remove & replace bushings and ball joints to suspension arms is possibly not worth it. Making up press tools & damaging arms are just two of the problems one can endure. Why put yourself through it when you can purchase complete arms, fitted with market leading Whiteline polyurethane bushings and premium quality ball joints. Research proves by purchasing complete arms you can reduce the time taken to do the job by up to 70%, which means less stress for the DIY repairer and greater job turnover and profit for fitters/workshops.

CAMBER & CASTER BUSH KITS

2

WHITELINE offers a range of offset, eccentric adjustable & shim adjustable bush kits to rectify or optimise wheel alignment settings. Kits have been developed to target caster correction or camber correction in order to prolong tyre life and enhance handling characteristics. WHITELINE's eccentric adjustable licensed design allows wheel aligners to dial in incremental wheel alignment settings with simple hand tools.

WHITELINE's shim adjustable kits also provide incremental changes based on shim thickness and the amount of shims used.

UNIVERSAL SUSPENSION PRODUCTS

Having trouble trying to find a product for your vehicle? Whiteline offers a range of sway bar, shock absorber and spring pad bushings in various shapes and sizes to get you out of trouble.

What is the core differences between polyurethane and rubber bushings?

Although rubber and polyeurathane suspension bushes may have the same purpose, the technology behind their design and outright performance is blatantly different. 'Rubber suspension bushes' are developed to be compressed and/or chemically bonded to the suspension components in its application.

For example, a shackle bush's outer diameter is greater than the eye it is applied to, whilst the centre of the bush - the inner diameter (bore) is a firm fit on the pin or sleeve. Due to this tight fit between the pin/shackle and bush, it is necessary to lubricate the bush internally and externally with soapy water solution (e.g water based hand cleaner) to permit the internal and external access of the bush into the eye. Once the shackle plates are tightened or the component is installed with the chassis clevis, the bush enters a state of static compression.

A metallastic rubber bush (outer steel shell) is under compression from the time of manufacture and is chemically bonded to the outer of the metal centre sleeve and the inner of the steel shell. As a result, suspension movement is restricted when the metallastic bush is press fitted, and clamped by the bolt through to the chassis (subframe).

CONTENTS

Key Benefits	Inside Cover
Brand Overview	4
FAQ	5
Suspension Geometry	6
Installation Guide	7
Suspension Identification Guide	8-9

APPLICATION LISTING

DAIHATSU	
FORD	
GREAT WALL	
HYUNDAI	11
ISUZU	
JEEP	
LAND ROVER - RANGE ROVER	
IEXUS	15-16
MAZDA	
MITSUBISHI	
NISSAN	21-25
OPEL	
SUBARU	26-27
SUZUKI	
ТОУОТА	
VAUXHALL	
VOLKSWAGEN	
UNIVERSAL PRODUCTS	
Terms & Conditions	

United Kingdom & Europe Office Phone +44 1383 723 850 Fax +44 1383 724 458

Sales: sales@redrangeruk.co.uk Technical: support@redrangeruk.co.uk

Address Redranger Pty Ltd Unit 3C 15 Dickson Court, Dunfermline Scotland KY12 7SG United Kingdom

Details

All care has been exercised in the research and production of this manual. Due to vehicle production changes and supercession, no responsibility is accepted by Redranger Pty Ltd for any inaccuracies of any information contained herein. Manufacturers names appearing in this manual are used for identification purposes only.

Copyright Notice 1st September 2012

Redranger Pty Ltd is the owner of Copyright in this publication, including layout, drawings, text and part number systems. This publication must not be reproduced in whole, or in part without authorisation from Redranger Pty Ltd A.B.N. 99 124 177 297.

Website: www.whiteline.com.au

BRAND OVERVIEW

Whiteline is a range of 'NO COMPROMISE' polyurethane suspension bushings and components. By 'NO COMPROMISE' we are referring to the polyurethane's ability to provide the ride quality of rubber at lower speeds and at higher speeds to become firmer, (progressive) when under cornering, accelerating and braking loads, for CHASSIS CONTROL and improved handling.

For those new to Whiteline, the brand graces a number of performance suspension components that work hard to deliver real results and performance outcomes for vehicles and motorists the world over. Whiteline's primary focus was initially delivering 'bang for your buck' handling gains from the simplicity of an anti sway bar. But over the years, the expertise, the knowledge, the reputation and the products have progressed to include additional offerings such as the range of infamous anti lift/caster kits, roll centre adjuster kits, adjustable control arms, camber kits, Whiteline polyurethane bushings, strut and chassis bracing.

Using the complete Whiteline product range, our suspension kits are specially developed as a tuned package and Whiteline represents part of a Whiteline handling system, designed to match and integrate with anti sway (roll or stabiliser) bars, chassis bracing and key alignment products to deliver a fully balanced handling solution. Contact Whiteline, the nearest Whiteline Performance Centre or Whiteline dealer who can supply and/or fit a tailored handling package.

Polyurethanebushinghistor

The use of polyurethane in automotive suspension bushings dates back to the early 1970s when race car enthusiasts looked for improved handling and suspension performance without having to resort to solid pivot points and connections. Traditionally, polyurethane bushings and mounts were made from very hard urethane compounds exceeding 100 on the durometer scale; where rubber was much softer and measured less than 58 on the durometer scale. The main reason for the extreme hardness was the use of low grade polyurethanes.

In order to achieve abrasion resistance, tearing and compression set, the polyurethane needed to be very hard.

The second reason for this hardness was how the component was designed and manufactured.

While high performance polyurethanes were available they were both very expensive and required complex machinery in order to process, mix and cast the component. Few customers would pay for the added expense; especially when the automotive performance aftermarket was selling products at a third of the cost.

One company believed that the market would soon grow weary of ultra hard bushings that were noisy on the road and offered little improvement in handling.

After many years of extensive development and testing of materials that would offer strength and durability, geometry retention and memory without the harshness, WHITELINE created a progressive, long-chain polymer compound incorporating polyurethane constituents, which deliver the combined physical advantages of a solid bushing, with the extreme flexibility characteristics of rubber.

Whiteline polyurethanes provide the softness needed for low vibration, noise and harshness characteristics, while displaying extreme abrasion, tear and cut resistance, and near-zero compression set at lower durometer reading of 70-80.

In addition, these performance polyurethanes allowed the polymer chains to be bonded directly to the metal shell, which provided a method of flow control giving the bushing the characteristics of soft ride, while on smooth roads, and when under cornering pressure caused the bushing to become firmer for improved suspension performance.

The ride quality of rubber, the performance of solid links; offering the best of both worlds That range of product is known as WHITELINE.

WHITELINE

FAG

- Enhance suspension geometry retention
- Provide crisp responsive handling
- Optimise braking capacities
- Reduce suspension serviceability
- Improve tyre performance & tyre wear
- Rectify or optimise wheel alignment settings
- Enhance vehicle cornering stability
- Resistant to ultraviolet, ozone, acid, grease & water

- Poor wheel alignment Poor steering response
- Tvre wear

Shuttering under brakes

- Mechanical fit

- Unrestricted rotational movement free pivoting bush
- Shell bushes centre sleeve not bonded

Rubber

- Compression fit
- Restricted rotational movement
- Shell bushes centre sleeve bonded

WHITELINE

Whiteline	ADVANTAGE	BENEFIT
Progressive	No compromise	The ride of rubber at low speed, chassis control of poly at high speeds
Compliance	Chassis Control	Positive steering feel and increased braking capacities
Black	Neutral Appearance	Less offensive than primary colours ie, red, yellow
Translucency	Modern Appeal	Differentiation to rubber and other black poly alternatives
Durability	Longer lasting than rubber	Reliability, longer service life

EZE GREAZE grease has been supplied in the kits where required and must be used to optimise bush performance and durability. The supplied grease has been formulated from a reinforced No. 2 lithium complex base and selected additives with molybdenum disulphide for mechanical stability, extreme pressure qualities for extended life and a high melting or drop point of 2300 C minimum. The grease should only be applied to the bores and outer flanges of all bushes and components - do not to grease the outside surfaces of bushes and components.

- To gain optimum performance from Whiteline components take the following precautions when installing:
- 1. Ensure all suspension parts are free from rust, scale, paint and previous rubber deposits.

2. Shackle and mounting pins, control arm and spring eyes and shoulders must show no major signs of pitting or damage - any damaged components must be replaced or repaired to vehicle manufacturer's tolerances.

3. Grease has been supplied in the kits where required and must be used to optimise bush performance and durability. The grease has been formulated from a reinforced No. 2 lithium complex base and selected additives with molybdenum disulphide for mechanical stability, extreme pressure qualities for extended life and a high melting or drop point of 2300 C minimum. The grease should only be applied to the bores and outer flanges of all bushes and components - do not grease the outside surfaces of bushes and components.

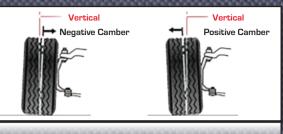
4. Tighten mounting bolts with the vehicle at normal ride height, to minimise risk of premature bush failure.

Located in this web site is a regularly updated & maintained Online Catalogue that can be checked to see if there is a current listing for your vehicle. If not our dedicated technical support team can be contacted 5 days a week on the Technical Hotline -1300 88 2355 to assist with your requirements.

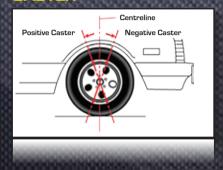
Located on the web site is a Bush Type and Size Register which segments the entire bushing range into different types, based on shape, and then sorts on size from smallest to largest. This is a a great tool for those having difficulty finding any aftermarket bushings for their vehicle. If you would prefer we review your request please contact our dedicated technical support team 5 days a week.

SUSPENSION GEOMETRY

CAMBER



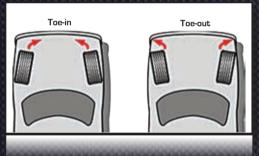
A tyre wears most at the point(s) where the majority of the vehicle's load rests. A properly set camber maximises a tyre's contact patch, leading to even wear. Excessive negative or positive camber has an adverse effect on treadlife by causing premature outer or inner shoulder wear.



- The goal of proper caster alignment is to achieve optimal
- balance between low-speed steering effort and high-speed stability.
- And increasing positive caster enhances highspeed stability,
- but increases low-speed steering effort.
- And increasing negative caster decreases lowspeed steering effort and high-speed stability.

For cars with power steering, and increase in low-speed steering effort, increases the rate of wear in the power steering system. With most suspension designs, there is a trade-off between caster and camber angles at the extreme limits.

TOE



Toe describes how close to parallel the two tyres are, and whether they are toed-in (closer at the front of the tyre) or toed-out (closer at the rear of the tyre). The goal of toe is to provide proper tyre wear through various driving conditions. The amount of toe your suspension is set to varies by the drive layout of your vehicle, driving preference, and car's handling characteristics.

On a rear-wheel-driven car, acceleration forces on the tyre tend to push the front tyres back slightly in the wheel well. Static toe-in will result in a zero-toe situation at speed.

For a front-wheel-driven vehicle, the front wheels will pull themselves forward in the wheel wells under acceleration. This happens because as the (driven) front wheels claw for traction, they pull themselves forward, dragging the rest of the car along. For this situation, static toeout will result in a zero-toe condition at speed.

For information on more wheel alignment produc Whiteline catalogue.



INSTALLATION GUIDE

WHITELINE 'PLUS' suspension components are manufactured to very high standards utilising the very latest and most up to date polyurethane technology available worldwide.

We have formulated #85 Duro, #75 Duro polyurethane and application engineered them to give outstanding ride and geometry control whilst maintaining overall driver and passenger comfort. In all wishbone, control arm and leaf spring applications the WHITELINE 'PLUS' polyurethane bushes act as a flexible bearing and must be greased at the time of assembly.

What type of grease do you supply with your bushes?

Ezy grease has been supplied in the kits where required and must be used to optimise bush performance and durability. Ezy grease has been formulated from a reinforced No. 2 lithium complex base and selected additives with molybdenum disulphide for mechanical stability, extreme pressure qualities for extended life and a high melting or drop point of 2300C minimum. Ezy grease should only be applied to the bores and outer flanges of all bushes and components - do not grease the outside surfaces of bushes and components.

To gain optimum performance from WHITELINE products take the following precautions when installing:





Fig: 1

Fig: 2

1. Ensure all suspension parts are free from rust, scale, paint and previous rubber deposits.

Please use these hints along with any instructions provided when fitting Whiteline products. Vehicle manufacturers manual should be used to ensure Whiteline warranty compliance.

3. Shackle and mounting pins, control arm and spring eyes and shoulders must show no major signs of pitting or damage - any damaged components must be replaced or repaired to vehicle manufacturer's tolerances.

4. Grease has been supplied in the kits where required and must be used to optimise bush performance and durability. Grease has been formulated from a reinforced No. 2 lithium complex base and selected additives with molybdenum disulphide for mechanical stability, extreme pressure qualities for extended life and a high melting or drop point



Fig: 3



Fig: 4



Fig: 4

of 2300C minimum. Grease should only be applied to the bores and outer flanges of all bushes and components - do not grease the outside surfaces of bushes and components.

5. Tighten mounting bolts with the vehicle at normal ride height, to minimise risk of premature bush failure.





DO NOT grease pressed fit surfaces (eg. outer shell) or outside of shackles bushes. NOTE: The major noise producing factor in polyurethane is incorrect fitment and uncleaned mating surfaces.

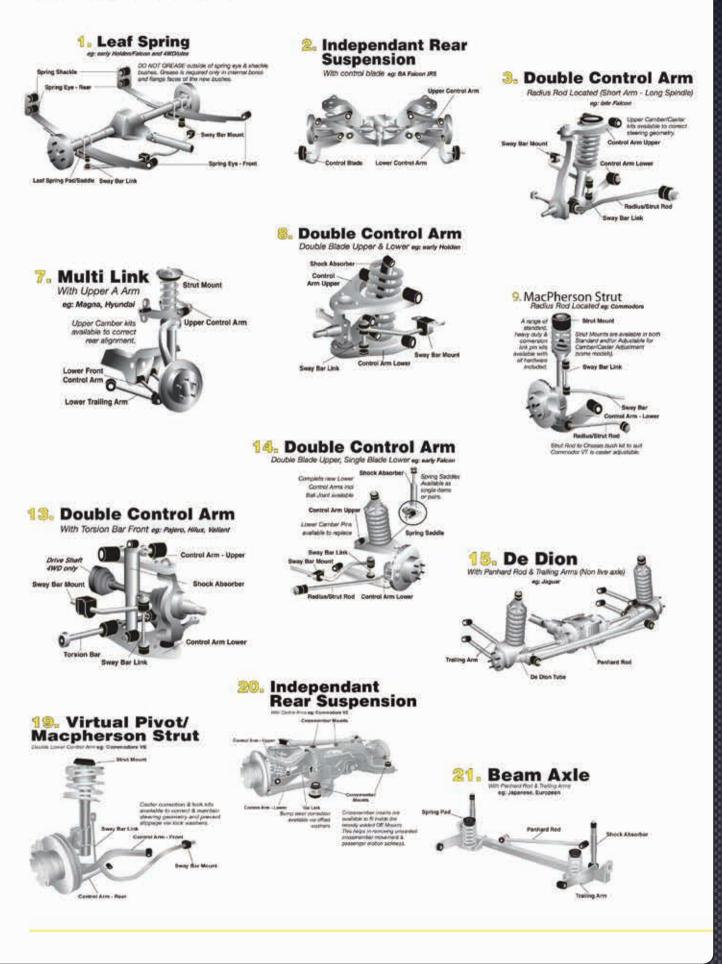


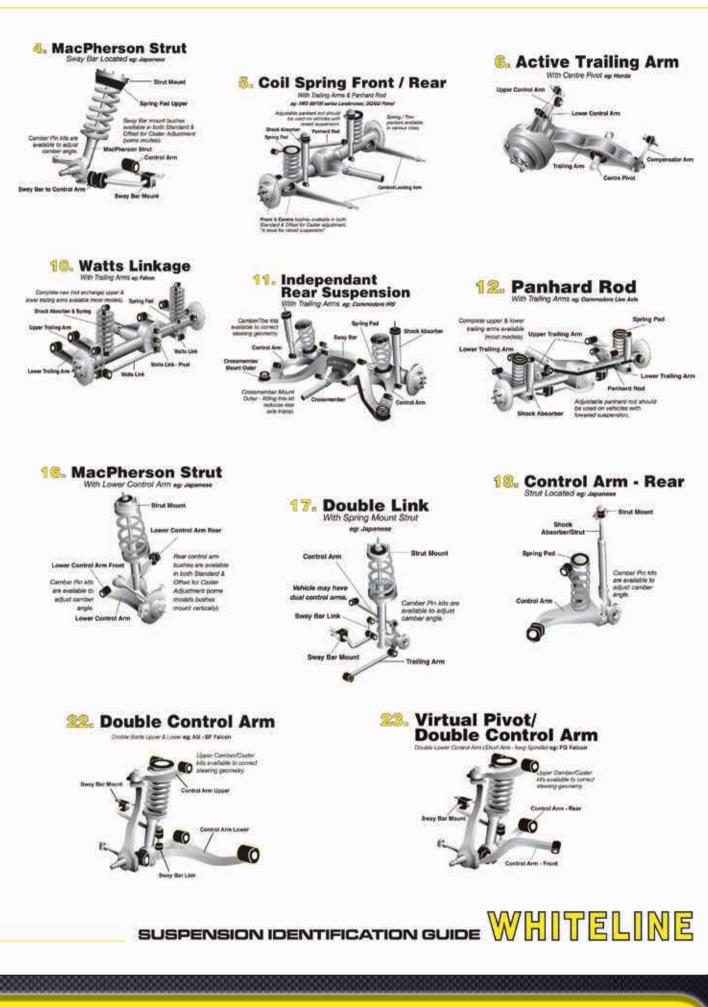
The good stuff from WHITELINE JIM

For more information ask Whiteline Jim.

7

WHITELINE SUSPENSION IDENTIFICATION GUIDE





LOC Description	Whiteline Part #	ΕΤΑ	Kits Req	# in Pack	Key Service	Alignment	Veh Kit	Notes
F SERIES F20, 50, 60 2 DOOR WAGON (TAFT) 4WD 11/78-6/84 4CYL								For Front Suspension Image refer page 8 image 1 For Rear Suspension Image refer page 8 image 1
CHASSIS CONTROL BUSHINGS & OTHER				_			1	For Kear Suspension image feler bage o image 1
F Shock absorber - upper & lower bushing R Shock absorber - upper & lower bushing	W31062 W31062		2	2				
F SERIES F25, 55, 65 PICKUP, CAB CHASSIS & TRAY BACH 11/78-6/84 4CYL	K (TAFT) 4WD							For Front Suspension Image <mark>refer page 8 image 1</mark> For Rear Suspension Image <mark>refer page 8 image 1</mark>
CHASSIS CONTROL BUSHINGS & OTHER	-							For Rear Suspension image refer bage of mage t
F Shock absorber - upper & lower bushing R Shock absorber - upper & lower bushing	W31062 W31062		2	2				
FEROZA F300, 300B, 310 (ROCKY) 4WD								For Front Suspension Image refer page 8 image 9
10/88-1/99 4CYL CHASSIS CONTROL BUSHINGS & OTHER								For Rear Suspension Image refer page 8 image 1
F Shock absorber - upper bushing F Sway bar - link inner & outer bushing	W21173 W21135		1 1	4 8	~~ ~			Suits models to - 5/92
F Sway bar - link washers	KW2		1	8	<u> </u>			Cupped washers only no bushings
F Sway bar - mount bushing 24mm R Shock absorber - lower bushing	W21058 W31062		1	2				Suits F300 & 300B models
R Shock absorber - lower bushing	W21173		1	4				Suits F310 models
R Shock absorber - upper bushing R Shock absorber - upper bushing	W21173 W21172		1	4				Suits F300 & 300B models Suits F310 models
ROCKY F70, 75, 80, 85 HARD TOP, SOFT TOP & WAGON (F		D						For Front Suspension Image refer page 8 image 1
6/84-7/93 4CYL CHASSIS CONTROL BUSHINGS & OTHER								For Rear Suspension Image refer page 8 image 1
F Shock absorber - lower bushing F Shock absorber - upper bushing	W31062 W21172		1	2 4				Suits models to - 10/89
F Sway bar - link inner bushing	W21173		1	4	~~~ ~			
F Sway bar - link outer bushing F Sway bar - mount bushing 22mm	W22107 W21047		1	4 2	~~ ~			
R Shock absorber - lower bushing	W21047 W31062		1	2				
R Shock absorber - upper bushing ROCKY F77, 87 CAB CHASSIS (FOURTRAK) 4WD	W21173		1	4				For Front Suspension Image refer page 8 image 1
1987-6/93 4CYL								For Rear Suspension Image refer page 8 image 1
CHASSIS CONTROL BUSHINGS & OTHER F Shock absorber - lower bushing	W31062		1	2	[[Suits models to - 10/89
F Shock absorber - upper bushing	W21172		1	4	-			
F Sway bar - link inner bushing F Sway bar - link outer bushing	W21173 W22107		1	4				
F Sway bar - mount bushing 22mm	W21047		1	2				
R Shock absorber - lower bushing R Shock absorber - upper bushing	W31062 W21172		1	2				
RUGGER F70, 75, 80, 85 HARD TOP, SOFT TOP & WAGON		WD						For Front Suspension Image refer page 8 image 1
6/84-7/93 4CYL CHASSIS CONTROL BUSHINGS & OTHER								For Rear Suspension Image refer page 8 image 1
F Shock absorber - lower bushing F Shock absorber - upper bushing	W31062 W21172		1 1	2 4				Suits models to - 10/89
F Sway bar - link inner bushing	W21173		1	4	00			
F Sway bar - link outer bushing F Sway bar - mount bushing 22mm	W22107 W21047		1	4	~ ~			
R Shock absorber - lower bushing	W31062		1	2	~~ ~			
R Shock absorber - upper bushing RUGGER F77, 87 CAB CHASSIS (FOURTRAK) 4WD	W21173		1	4	00			For Front Suspension Image refer page 8 image 1
6/84-7/93 4CYL								For Rear Suspension Image refer page 8 image 1
CHASSIS CONTROL BUSHINGS & OTHER F Shock absorber - lower bushing	W31062		1	2				Suits models to - 10/89
F Shock absorber - upper bushing	W21172 W21173		1	4	°			
F Sway bar - link inner bushing F Sway bar - link outer bushing	W21173 W22107		1 1	4				
F Sway bar - mount bushing 22mm R Shock absorber - lower bushing	W21047 W31062		1	2 2				
R Shock absorber - upper bushing	W31062 W21172		1	4				
FORD COURIER PC, PD 4WD								For Front Suspension Image refer page 8 image 13
5/87-2/99 4CYL								For Rear Suspension Image refer page 8 image 1
CHASSIS CONTROL BUSHINGS & OTHER F Shock absorber - upper bushing	W21172		1	4	[[
F Sway bar - link bushing	W21172		1	4				Suits diesel models
F Sway bar - link bushing F Sway bar - link washers	W31207 KW2		1	8 8	~~~ ~			Suits petrol models Cupped washers only no bushings
F Sway bar - mount bushing 22mm	W21047		1	2				Suits models 9/87 - on
F Sway bar - mount bushing 24mm R Spring kit - all	W21058 WFORD9R	Oct-12	1 1	2			Α	Suits models to - 9/87 Essential rear vehicle kit refer items marked "A" for contents
R Spring - eye front bushing	W72065	Oct-12	1	4			Α	
R Spring - eye rear bushing R Spring - shackle bushing	W71136 W71215	Oct-12 Oct-12	1	4 4			A	
COURIER PE, PF, PG 4WD 2/99-7/04 4CYL								For Front Suspension Image refer page 8 image 13 For Rear Suspension Image refer page 8 image 1
CHASSIS CONTROL BUSHINGS & OTHER								
F Control arm - upper inner bushing F Shock absorber - upper bushing	W53179 W21172	Oct-12	1	4 4	~		\vdash	
F Sway bar - link bushing	W21172		1	4	~~~ ~			Suits diesel models
F Sway bar - link bushing F Sway bar - link washers	W31207 KW2		1 1	8 8	~~ ~			Suits petrol models Cupped washers only no bushings
F Sway bar - mount bushing 22mm	W21047		1	2				
F Sway bar - mount bushing 24mm R Spring kit - all	W21058 WFORD9R	Oct-12	1	2	T		Α	Essential rear vehicle kit refer items marked "A" for contents
R Spring - eye front bushing	W72065	Oct-12	1	4			Α	
R Spring - eye rear bushing R Spring - shackle bushing	W71136 W71215	Oct-12 Oct-12	1	4			A	
		000 12		-			. ^	

LOC	Description	Whiteline Part #	ΕΤΑ	Kits Req	# in Pack	Key Service	Alignment	Veh Kit	Notes
COUF	RIER PH 4WD								For Front Suspension Image refer page 8 image 13
CHAS	2/06 6CYL SIS CONTROL BUSHINGS & OTHER								For Rear Suspension Image refer page 8 image 1
F	Control arm - upper inner bushing Spring - eye front bushing	W53179 W72065	Oct-12 Oct-12	1	4				
R	Spring - eye rear bushing	W71136	Oct-12	1	4	0			
	Spring - shackle bushing RES F100, 250, 350 4WD	W71215	Oct-12	1	4	0			For Front Suspension Image refer page 9 image 5
	81 6/8CYL SIS CONTROL BUSHINGS & OTHER								For Rear Suspension Image refer page 8 image 1
F	Shock absorber - lower bushing	W31062		1	2				Suits De Carbon brand stock
F	Shock absorber - upper bushing Sway bar - link washers	W31102 KW2		1	4				Suits Bilstein & De Carbon shocks Cupped washers only no bushings
R R	Shock absorber - upper bushing	W31062 W31062		1 1	2				Suits De Carbon brand shock
R	Shock absorber - upper bushing Sway bar - link washers	KW2		1	2 8				Suits Koni brand shocks Cupped washers only no bushings
	RICK 99 4CYL								For Front Suspension Image refer page 8 image 13 For Rear Suspension Image refer page 8 image 12
CHAS	SIS CONTROL BUSHINGS & OTHER							1	
F	Camber adj bolt kit - 14mm Control arm - lower inner rear bushing	KCA414 W53277		1	2	~~~ ~	Х		Adds +/- 1.5° camber Standard replacement
F	Control arm - lower inner rear bushing (caster correction)	W53278		1	4	-	Х		Adds +0.5° caster
F	Sway bar - link assembly	W23255		1	2				Heavy duty universal ball/ball style link must cut to 190mm
R R	Panhard rod - bushing Sway bar - link bushing	W83395 W21200	Jan-12	1 1	2	0			
R	Sway bar - link washers	KW2 W63351		1	8	<u> </u>		<u> </u>	Cupped washers only no bushings
R	5	W63351 W61705A		2	8 4				Non shelled bushing design Shell bushing design
	ER PJ, PK 4WD 10/11 4CYL								For Front Suspension Image refer page 8 image 13 For Rear Suspension Image refer page 8 image 1
CHAS	SIS CONTROL BUSHINGS & OTHER								
R R	Spring kit - all Spring - eye front bushing	WFORD10R W73383		1	4	~~~ ~		A	Essential rear vehicle kit refer items marked "A" for contents
R	Spring - eye rear bushing	W73384 W73386		1 1	4	Ĵ		A	
RANG	Spring - shackle bushing ER PX 4WD	W/3300		I	4	0		A	For Front Suspension Image refer page 8 image 13
	ON 4CYL SIS CONTROL BUSHINGS & OTHER								For Rear Suspension Image refer page 8 image 1
R	Spring kit - all	WFORD11R	Jan-13					Α	Essential rear vehicle kit refer items marked "A" for contents
R R	Spring - eye front bushing Spring - eye rear bushing	W73392 W73395	Jan-13	1	4			A	
	Spring - shackle bushing T WALL	W73396	Jan-13	1	4	~		Α	
WING 2006-	LE 3 & 5 (STEED/V240 1 & 2) 4WD ON 4CYL SIS CONTROL BUSHINGS & OTHER								For Front Suspension Image refer page 8 image 13 For Rear Suspension Image refer page 8 image 1
R	Shock absorber - upper & lower bushing	W31062		2	2				
R	Spring - eye front bushing Spring - eye rear & shackle bushing	W71506 W71021		1	4				
HYUN	DAI								
SANT 1/01-9	EFE /03 4CYL								For Front Suspension Image <mark>refer page 9 image 16</mark> For Rear Suspension Image <mark>refer page 9 image 17</mark>
-	SIS CONTROL BUSHINGS & OTHER Camber adj bolt kit - 12mm	KCA412		1	2	[[Х	1	Adds +/- 1.5° camber
TERR	ACAN	RCA412		I	2		~		For Front Suspension Image refer page 8 image 13
	/04 6CYL SIS CONTROL BUSHINGS & OTHER								For Rear Suspension Image refer page 8 image 12
R	Trailing arm - upper & lower bushing	W63351 W61705A		2	8				Non shelled bushing design
R ISUZU	J J	W01/05A		2	4	0			Shell bushing design
11/02	X RA SERIES 4WD 8/08 4/6CYL SIS CONTROL BUSHINGS & OTHER								For Front Suspension Image refer page 8 image 13 For Rear Suspension Image refer page 8 image 1
F	Control arm - lower inner front & rear bushing	W53289		1	4				
F	Control arm - upper inner bushing Sway bar - link assembly	W53380 W23180		1	4				Heavy duty universal ball/ball style link must cut to 155mm
R R	Shock absorber - upper & lower bushing Spring - eye front bushing	W31062 W71506		2	2 4	~~ ~			
R	Spring - eye rear & shackle bushing	W71506 W71021		2	4				
	X RC 4WD 012 4/6CYL								For Front Suspension Image refer page 8 image 13 For Rear Suspension Image refer page 8 image 1
CHAS	SIS CONTROL BUSHINGS & OTHER	WEDDED		4	4				
F	Control arm - lower inner front & rear bushing Control arm - upper inner bushing	W53289 W53380		1	4				
R R	Shock absorber - upper & lower bushing Spring - eye front bushing	W31062 W71506		2	2 4	ŝ			
R	Spring - eye rear & shackle bushing	W71506 W71021		2	4				
MU 10/95-	3/99 4CYL								For Front Suspension Image refer page 8 image 13 For Rear Suspension Image refer page 8 image 1
CHAS	SIS CONTROL BUSHINGS & OTHER	WEDDALL		4	4	0			
	Control arm - upper inner bushing JP KB40 4WD	W52811		1	4	0			For Front Suspension Image refer page 8 image 13
1979-	12/80 4CYL SIS CONTROL BUSHINGS & OTHER								For Rear Suspension Image refer page 8 image 1
F	Shock absorber - upper bushing	W21172		1	4				
F	Sway bar - link bushing Sway bar - link washers	W21200 KW2		1	8 8	°			Cupped washers only no bushings
R		W71021		3	4	00			

APPLICATION LISTING

LOC	Description	Whiteline Part #	ETA	Kits Req	# in Pack	Key Service	Alignment	Veh Kit	Notes
PICK	J cont. UP KB/KBD41, 42, 44, 46, 47, 48, 49 4WD 6/88 4CYL								For Front Suspension Image refer page 8 image 13 For Rear Suspension Image refer page 8 image 1
CHAS	SIS CONTROL BUSHINGS & OTHER		-						
F	Shock absorber - upper bushing	W21172			4	0			Suits models to - 3/87
F	Sway bar - link bushing Sway bar - link centre bushing	W21173 W21173			4 4				Suits models to - 3/87
F	Sway bar - link washers	KW2		1	8	• •			Cupped washers only no bushings
	Shock absorber - upper & lower bushing	W31062			2				Suits models to - 3/87
	Spring - eye front bushing	W71104 W71021	-		4				
	Spring - eye rear & shackle bushing UP TF SERIES 4WD	W71021		2	4				For Front Suspension Image refer page 8 image 13
6/88-1	1/98 4/6CYL								For Rear Suspension Image refer page 8 image 1
	SIS CONTROL BUSHINGS & OTHER	· · · · · · · · ·						1	
F	Control arm - lower inner front bushing	W53466 W53446			2				56mm length
F	Control arm - lower inner rear bushing Control arm - upper inner bushing	W53446 W52811			4 4				Crush tube length - 85mm urethane only design
F	Shock absorber - upper bushing	W21172			4	• •			
F	Sway bar - link bushing	W21135			8	0			
F	Sway bar - link washers	KW2			8				Cupped washers only no bushings
R R	Shock absorber - upper & lower bushing Spring kit - all	W31062 WHOL6R		2	2			Α	Essential rear vehicle kit refer items marked "A" for contents
R	Spring - eye front bushing	W71506			4	0-0		Â	
	Spring - eye rear & shackle bushing	W71021			4	0		Α	
	UP R7, R9 SERIES 4WD								For Front Suspension Image refer page 8 image 13
	2/03 4/6CYL SSIS CONTROL BUSHINGS & OTHER								For Rear Suspension Image refer page 8 image 1
F	Control arm - lower inner front bushing	W53466		1	2	0 0			Crush tube length - 56mm
F	Control arm - lower inner rear bushing	W53446			4	ŏ			Crush tube length - 85mm
F	Control arm - upper inner bushing	W52811			4	0			
F	Shock absorber - upper bushing	W21172			4				
F	Sway bar - link bushing Sway bar - link washers	W21135 KW2			8 8	~ ~			Curphed weathers only no husbings
R	Shock absorber - upper & lower bushing	W31062			2				Cupped washers only no bushings
R	Spring kit - all	WHOL6R		1	-			Α	Essential rear vehicle kit refer items marked "A" for contents
R	Spring - eye front bushing	W71506			4	°		Α	
	Spring - eye rear & shackle bushing	W71021		2	4			Α	
	DPER UBS13,16, 52 86 4CYL								For Front Suspension Image <mark>refer page 8 image 13</mark> For Rear Suspension Image <mark>refer page 8 image 1</mark>
	SSIS CONTROL BUSHINGS & OTHER								r of Real Suspension intage refer page of intage r
F	Shock absorber - upper bushing	W21172			4				
F	Sway bar - link bushing	W21173			4	00			
R	Shock absorber - upper & lower bushing	W31062 W71104			2				
	Spring - eye front bushing Spring - eye rear & shackle bushing	W71104 W71021			4 4				
	DPER UBS16, 17, 56			-		ů ů			For Front Suspension Image refer page 8 image 13
	3/92 4CYL								For Rear Suspension Image refer page 8 image 1
	SIS CONTROL BUSHINGS & OTHER Control arm - lower inner front bushing	WE24CC	1		2	0		1	
F	Control arm - lower inner front bushing	W53466 W53446			2 4				
F	Control arm - upper inner bushing	W52811			4	ŏ			
F	Radius/strut rod - to chassis bushing	W81507			4	Ô			
F	Shock absorber - upper bushing	W21172			4	•			
F	Sway bar - link bushing	W21135 KW2			8 8	~ ~			Curphed weathers only no husbings
R	Sway bar - link washers Shock absorber - upper & lower bushing	W31062			2				Cupped washers only no bushings
-		WHOL6R		1	-			Α	
R	Spring kit - all					-		A	Suits 1/87- on - essential rear vehicle kit refer items marked "A" for contents
R	Spring - eye front bushing	W71104 W71506			4				Suits models to - 12/86
	Spring - eye front bushing Spring - eye rear & shackle bushing	W71506 W71021			4 4			A	Suits models 1/87 - on
	DPER UBS25, 26, 69, 73	1111021		-	-	ů ů		A	For Front Suspension Image refer page 8 image 13
4/92-9	9/04 4/6CYL								For Rear Suspension Image refer page 8 or 9 image 12 or 1
	SIS CONTROL BUSHINGS & OTHER	W53446		11	4			1	
F	Control arm - lower inner rear bushing Control arm - upper inner bushing	W53446 W52811			4 4				
F	Shock absorber - upper bushing	W31487			4	~ ~~~			Suits models to - 11/01
F	Shock absorber - upper bushing	W21172			4				Suits models 12/01 - on
F	Sway bar - link assembly	W23180			2	°			Heavy duty universal ball/ball style link must cut to 150mm
	Sway bar - link assembly	W23180		1	2				Heavy duty universal ball/ball style link must cut to 210mm
	ROKEE								For Front Suspension Image refer page 8 image 1
	4/85 8CYL								For Rear Suspension Image refer page 8 image 1
	SIS CONTROL BUSHINGS & OTHER								
	Shock absorber - upper & lower bushing	W31469	1		4	<u> </u>			
F	Spring - eye rear bushing Spring - shackle bushing	W73397 W73398	Jan-12 Jan-12		4 4				
R	Spring - snackle busning Shock absorber - upper & lower bushing	W73398 W31469	JdII-12		4 4	<u> </u>		1	
CHER	ROKEE XJ							1	For Front Suspension Image refer page 9 image 12
	I/01 6CYL								For Rear Suspension Image refer page 8 image 1
-	SIS CONTROL BUSHINGS & OTHER	Webeez		11	1		V		Honwy duty off our adjustable complete accombing the Office of States (
F	Panhard rod - complete adjustable assembly Panhard rod - to diff bushing	W82687 W82589		1	1	 _	Х	+	Heavy duty off - car adjustable - complete assembly with 85mm adjustment Suits diff end only chassis end has ball joint
F	Shock absorber - upper bushing	W02509 W21172			4	<u> </u>		1	
F	Trailing arm - lower bushing	W53478	Mar-13	1	4				
F	Trailing arm - upper bushing	W51749		1	4	0			
R	Panhard rod - bushing	W82590 W73079			2 4				Suite 65mm aftermarket apring ave
R R	Spring - eye front bushing Spring - eye rear bushing	W73079 W73080	Jan-13		4			+	Suits 65mm aftermarket spring eye Suits 65mm aftermarket spring eye
	Spring - shackle bushing	W73401	Jan-13		4			1	
						<i>.</i>			

IFED	Description	Whiteline Part #	ΕΤΑ	Kits Req	# in Pack	Key Service	Alignment	Veh Kit	Notes
CJ5,	CJ6								For Front Suspension Image refer page 8 image 1
CHAS	1977 6CYL SSIS CONTROL BUSHINGS & OTHER								For Rear Suspension Image refer page 8 image 1
F	Spring - eye front/rear & shackle bushing Shock absorber - upper & lower bushing	W72315 W31469		1	12 4				22mm OD - suits some models
R CJ7,	Spring - eye front/rear & shackle bushing	W72315		1	12	0			22mm OD - suits some models For Front Suspension Image refer page 8 image 1
1973-	-85 4CYL								For Rear Suspension Image refer page 8 image 1
CHAS F	SSIS CONTROL BUSHINGS & OTHER Shock absorber - upper & lower bushing	W31469		2	4				
F	Spring - eye front & shackle bushing Spring - eye rear bushing	W72319 W72317		1	8 4				
R	Shock absorber - upper & lower bushing	W31469		2	4	-			
R GRA	Spring - eye rear & shackle bushing ND CHEROKEE ZG, ZJ	W72318		1	8	00			For Front Suspension Image refer page 9 image 12
	-7/99 6CYL SSIS CONTROL BUSHINGS & OTHER								For Rear Suspension Image refer page 8 image 12
F	Panhard rod - complete adjustable assembly	W82687		1	1	-	Х	<u> </u>	Heavy duty off - car adjustable - complete assembly with 85mm adjustment
F	Panhard rod - to diff bushing Sway bar - link bushing	W82589 W21172		1	1				
F	Trailing arm - lower bushing	W51750 W51749		1	4				
R		W82688		1	2	00	Х		Heavy duty off - car adjustable - complete assembly with 85mm adjustment
R	Trailing arm - lower bushing Trailing arm - upper bushing	W51750 W51749		1	4				
GRA	ND CHEROKEE WJ, WG								For Front Suspension Image refer page 9 image 12
CHAS	5/05 6/8CYL SSIS CONTROL BUSHINGS & OTHER								For Rear Suspension Image refer page 8 image 12
	Panhard rod - bushing NGLER TJ	W83394	Jan-12	1	4	°			For Front Suspension Image refer page 9 image 12
10/96	5-7/06 6CYL								For Rear Suspension Image refer page 8 image 12
	SSIS CONTROL BUSHINGS & OTHER Vehicle Enhancement Kit	WJEEP3		1				Α	Essential vehicle kit refer items marked "A" for contents
F	Panhard rod - to diff bushing	W82589		1	1			A	Suits diff end only chassis end has ball joint
F	Trailing arm - lower bushing Trailing arm - upper bushing	W51750 W51749		1	4			A	
	Panhard rod - bushing Trailing arm - lower bushing	W82590 W51750		1	2			A	
R	Trailing arm - upper bushing	W51749		1	4	ŏ		A	
	D ROVER - RANGE ROVER D ROVER SERIES 1 & 2								For Front Suspension Image refer page 8 image 1
	-61 4CYL SSIS CONTROL BUSHINGS & OTHER								For Rear Suspension Image refer page 8 image 1
F	Shock absorber - upper & lower bushing	W31088		2	4				Excl Troop Carrier models
R LAND	Shock absorber - upper & lower bushing DROVER SERIES 2A	W31088		2	4				Excl Troop Carrier models For Front Suspension Image refer page 8 image 1
	-71 4CYL SSIS CONTROL BUSHINGS & OTHER								For Rear Suspension Image refer page 8 image 1
F	Shock absorber - upper & lower bushing			2	4				
		W31088			4				
F	Steering - damper bushing	W31088 W31704 W31088		1	4				
R LAND	Steering - damper bushing Shock absorber - upper & lower bushing D ROVER SERIES 3	W31704			4				For Front Suspension Image refer page 8 image 1
R LAND 1971-	Steering - damper bushing Shock absorber - upper & lower bushing D ROVER SERIES 3 84 6/8CYL SSIS CONTROL BUSHINGS & OTHER	W31704 W31088			4				For Front Suspension Image refer page 8 image 1 For Rear Suspension Image refer page 8 image 1
R LAND 1971- CHAS F	Steering - damper bushing Shock absorber - upper & lower bushing D ROVER SERIES 3 84 6/8CYL SSIS CONTROL BUSHINGS & OTHER Shock absorber - upper & lower bushing	W31704 W31088 W31088		2	4				ge en ge en ge en ge en ge en de ge e
R LAND 1971- CHAS F F R	Steering - damper bushing Shock absorber - upper & lower bushing D ROVER SERIES 3 84 6/8CYL SSIS CONTROL BUSHINGS & OTHER Shock absorber - upper & lower bushing Steering - damper bushing Shock absorber - lower bushing	W31704 W31088 W31088 W31088 W31704 W31102		2 2 1 1	4 4 4				For Rear Suspension Image refer page 8 image 1
R LAND 1971- CHAS F F R R R	Steering - damper bushing Shock absorber - upper & lower bushing D ROVER SERIES 3 84 6/8CYL SSIS CONTROL BUSHINGS & OTHER Shock absorber - upper & lower bushing Steering - damper bushing Shock absorber - lower bushing Shock absorber - upper bushing Shock absorber - upper bushing	W31704 W31088 W31088 W31704 W31102 W31088 W31088		2 2 1	4				For Rear Suspension Image refer page 8 image 1 Suits pin type shocks Excl pin type shocks
R 1971- CHAS F F R R R LAND	Steering - damper bushing Shock absorber - upper & lower bushing D ROVER SERIES 3 84 6/8CYL SSIS CONTROL BUSHINGS & OTHER Shock absorber - upper & lower bushing Steering - damper bushing Shock absorber - lower bushing Shock absorber - lower bushing	W31704 W31088 W31088 W31704 W31102 W31088 W31088		2 2 1 1 1	4 4 4 4				For Rear Suspension Image refer page 8 image 1 Suits pin type shocks Excl pin type shocks For Front Suspension Image refer page 9 image 5
R 1971- CHAS F F R R LAND 11/84	Steering - damper bushing Shock absorber - upper & lower bushing D ROVER SERIES 3 84 6/8CYL SSIS CONTROL BUSHINGS & OTHER Shock absorber - upper & lower bushing Steering - damper bushing Shock absorber - lower bushing Shock absorber - lower bushing Shock absorber - upper bushing Shock absorber - upper bushing D ROVER 110 COUNTY WAGON, HARDTOP & TRAY BA 868 4/6CYL SSIS CONTROL BUSHINGS & OTHER	W31704 W31088 W31088 W31704 W31102 W31088 W31088		2 2 1 1 1	4 4 4 4				For Rear Suspension Image refer page 8 image 1 Suits pin type shocks Excl pin type shocks
R LANE 1971- CHAS F F R R R LANE 11/84 CHAS	Steering - damper bushing Shock absorber - upper & lower bushing D ROVER SERIES 3 84 6/8CYL Sis CONTROL BUSHINGS & OTHER Shock absorber - upper & lower bushing Steering - damper bushing Shock absorber - lower bushing Shock absorber - lower bushing Shock absorber - upper bushing D ROVER 110 COUNTY WAGON, HARDTOP & TRAY BA 186 4/6CYL SIS CONTROL BUSHINGS & OTHER Leading arm - front/centre to diff bushing (caster correction)	W31704 W31088 W31088 W3102 W31088 W31088 W31088 CK W83390		2 1 1 1 1	4 4 4 4 4		X		For Rear Suspension Image refer page 8 image 1 Suits pin type shocks Excl pin type shocks For Front Suspension Image refer page 9 image 5
R 1971- CHAS F F R R LAND 11/84	Steering - damper bushing Shock absorber - upper & lower bushing D ROVER SERIES 3 84 6/8CYL SSIS CONTROL BUSHINGS & OTHER Shock absorber - upper & lower bushing Steering - damper bushing Shock absorber - lower bushing Shock absorber - lower bushing Shock absorber - upper bushing D ROVER 110 COUNTY WAGON, HARDTOP & TRAY BA 86 4/6CYL SSIS CONTROL BUSHINGS & OTHER Leading arm - front/centre to diff bushing (caster correction) Panhard rod - bushing	W31704 W31088 W31088 W31088 W31704 W31102 W31088 W31088 W31088 W31088 W31088 W31088 W31088 W31088 W31088 W3109 W81237		2 2 1 1 1 1	4 4 4 4 4 4		×		For Rear Suspension Image refer page 8 image 1 Suits pin type shocks Excl pin type shocks For Front Suspension Image refer page 9 image 5 For Rear Suspension Image refer page 8 image 12
R 1971- CHAS F R R R LAND 11/84 CHAS F F F	Steering - damper bushing Shock absorber - upper & lower bushing PROVER SERIES 3 84 6/8CYL SSIS CONTROL BUSHINGS & OTHER Shock absorber - upper & lower bushing Stock absorber - lower bushing Shock absorber - lower bushing Shock absorber - lower bushing Shock absorber - lower bushing DROVER 110 COUNTY WAGON, HARDTOP & TRAY BA -86 4/6CYL SSIS CONTROL BUSHINGS & OTHER Leading arm - front/centre to diff bushing (caster correction) Panhard rod - bushing Shock absorber - upper & lower bushing Shock absorber - upper & lower bushing	W31704 W31088 W31088 W31704 W31028 W31088 W31088 W31088 W31088 W83390 W81237 W31649 W31088		2 1 1 1 1 1 1 1 1 1 1 1	4 4 4 4 4 4 4 8 4		×		For Rear Suspension Image refer page 8 image 1 Suits pin type shocks Excl pin type shocks For Front Suspension Image refer page 9 image 5 For Rear Suspension Image refer page 8 image 12
R 1971- CHAS F R R R LANE 11/84 CHAS F F	Steering - damper bushing Shock absorber - upper & lower bushing D ROVER SERIES 3 84 6/8CYL SSIS CONTROL BUSHINGS & OTHER Shock absorber - upper & lower bushing Steering - damper bushing Shock absorber - lower bushing Shock absorber - lower bushing Shock absorber - upper bushing D ROVER 110 COUNTY WAGON, HARDTOP & TRAY BA 868 4/6CYL SSIS CONTROL BUSHINGS & OTHER Leading arm - front/centre to diff bushing (caster correction) Panhard rod - bushing Shock absorber - upper & lower bushing	W31704 W31088 W31088 W31704 W31102 W31088 W31088 W83390 W81237 W31649 W31088 W31088 W31088		2 1 1 1 1 1 1 1 1	4 4 4 4 4 4 4 4 8		×		For Rear Suspension Image refer page 8 image 1 Suits pin type shocks Excl pin type shocks For Front Suspension Image refer page 9 image 5 For Rear Suspension Image refer page 8 image 12
R 1971- CHAS F R R R LAND 11/84 CHAS F F F F F R R R R R	Steering - damper bushing Shock absorber - upper & lower bushing D ROVER SERIES 3 84 6/8CYL SSIS CONTROL BUSHINGS & OTHER Shock absorber - upper & lower bushing Steering - damper bushing Shock absorber - lower bushing Shock absorber - lower bushing Shock absorber - upper bushing D ROVER 110 COUNTY WAGON, HARDTOP & TRAY BA 868 4/6CYL SSIS CONTROL BUSHINGS & OTHER Leading arm - front/centre to diff bushing (caster correction) Panhard rod - bushing Shock absorber - upper & lower bushing Shock absorber - upper & lower bushing Shock absorber - upper bushing	W31704 W31088 W31088 W31704 W31704 W31028 W31088 W31088 W81237 W31649 W31088 W31088 W31088 W31088 W31088 W31088		2 1 1 1 1 1 1 1 1 1 1 1 1 1 1 1 1 1 1 1	4 4 4 4 4 4 8 4 4 4 8		X		For Rear Suspension Image refer page 8 image 1 Suits pin type shocks Excl pin type shocks For Front Suspension Image refer page 9 image 5 For Rear Suspension Image refer page 8 image 12 Caster offset adds +2.0°
R 1971- CHAS F F R R R LANE LANE CHAS F F F F R R R R R R R R R R	Steering - damper bushing Shock absorber - upper & lower bushing PROVER SERIES 3 84 6/8CYL SSIS CONTROL BUSHINGS & OTHER Shock absorber - upper & lower bushing Shock absorber - lower bushing Shock absorber - lower bushing Shock absorber - lower bushing Shock absorber - upper bushing DROVER 110 COUNTY WAGON, HARDTOP & TRAY BA -86 4/6CYL SSIS CONTROL BUSHINGS & OTHER Leading arm - front/centre to diff bushing (caster correction) Panhard rod - bushing Shock absorber - upper & lower bushing Shock absorber - upper & lower bushing Shock absorber - upper bushing Trailing arm - lower front bushing Trailing arm - lower rear bushing	W31704 W31088 W31088 W31704 W31088 W31088 W31088 W31088 W31088 W31088 W31088 W31088 W31088 W31088 W31088 W31088 W31088 W31088 W31649 W31654 W81653		2 1 1 1 1 1 1 1 1 1 1 1 1 1 1 1 1 1 1 1	4 4 4 4 4 4 4 8 4 4 4 4 4 8 2 4		X		For Rear Suspension Image refer page 8 image 1 Suits pin type shocks Excl pin type shocks For Front Suspension Image refer page 9 image 5 For Rear Suspension Image refer page 8 image 12
R 1971 F F R R LAND 11/84 CHAS F F F R R R R R R R R R R R R R	Steering - damper bushing Shock absorber - upper & lower bushing PROVER SERIES 3 84 6/8CYL SSIS CONTROL BUSHINGS & OTHER Shock absorber - upper & lower bushing Steering - damper bushing Shock absorber - lower bushing Shock absorber - lower bushing Shock absorber - upper bushing DROVER 110 COUNTY WAGON, HARDTOP & TRAY BA 186 4/6CYL SSIS CONTROL BUSHINGS & OTHER Leading arm - front/centre to diff bushing (caster correction) Panhard rod - bushing Shock absorber - upper & lower bushing Shock absorber - upper & lower bushing Shock absorber - upper bushing Shock absorber - upper bushing Shock absorber - upper bushing Shock absorber - lower bushing Shock absorber - lower bushing Shock absorber - lower bushing Shock absorber - upper bushing	W31704 W31088 W31088 W31704 W31704 W31102 W31088 W31088 W31088 W31088 W31649 W31689 W31688 W31688 W31688 W31649 W31653 W81653		2 1 1 1 1 1 1 1 1 1 1 1 1 1 1 1 1 1 1 1	4 4 4 4 4 4 4 8 4 4 4 4 8 2		X		For Rear Suspension Image refer page 8 image 1 Suits pin type shocks Excl pin type shocks For Front Suspension Image refer page 9 image 5 For Rear Suspension Image refer page 8 image 12 Caster offset adds +2.0° Caster off
R 19711- CHAS F F R R R R R R R R R R R R R R R R R	Steering - damper bushing Shock absorber - upper & lower bushing PROVER SERIES 3 84 6/8CYL SSIS CONTROL BUSHINGS & OTHER Shock absorber - upper & lower bushing Steering - damper bushing Shock absorber - lower bushing Shock absorber - lower bushing Shock absorber - upper bushing DROVER 110 COUNTY WAGON, HARDTOP & TRAY BA -86 4/8CYL SSIS CONTROL BUSHINGS & OTHER Leading arm - front/centre to diff bushing (caster correction) Panhard rod - bushing Shock absorber - upper & lower bushing Shock absorber - upper & lower bushing Shock absorber - upper bushing Shock absorber - upper bushing Shock absorber - upper bushing Shock absorber - lower bushing Shock absorber - lower bushing Trailing arm - lower rear bushing Trailing arm - lower rear bushing Trailing arm - upper bushing DROVER 110 COUNTY WAGON, HARDTOP & TRAY BA -99 4/6CYL	W31704 W31088 W31088 W31704 W31704 W31102 W31088 W31088 W31088 W31088 W31649 W31689 W31688 W31688 W31688 W31649 W31653 W81653		2 1 1 1 1 1 1 1 1 1 1 1 1 1 1 1 1 1 1 1	4 4 4 4 4 4 4 8 4 4 4 4 4 8 2 4		X		For Rear Suspension Image refer page 8 image 1 Suits pin type shocks Excl pin type shocks For Front Suspension Image refer page 9 image 5 For Rear Suspension Image refer page 8 image 12 Caster offset adds +2.0°
R 19711- CHAS F F R R R R R R R R R R R R R R R R R	Steering - damper bushing Shock absorber - upper & lower bushing PROVER SERIES 3 84 6/8CYL SSIS CONTROL BUSHINGS & OTHER Shock absorber - upper & lower bushing Steering - damper bushing Shock absorber - lower bushing Shock absorber - lower bushing Shock absorber - upper bushing DROVER 110 COUNTY WAGON, HARDTOP & TRAY BA 86 4/6CYL SSIS CONTROL BUSHINGS & OTHER Leading arm - front/centre to diff bushing (caster correction) Panhard rod - bushing Shock absorber - upper & lower bushing Shock absorber - upper & lower bushing Shock absorber - upper & lower bushing Shock absorber - upper bushing Smay bar - link bushing Trailing arm - lower front bushing Trailing arm - upper bushing DROVER 110 COUNTY WAGON, HARDTOP & TRAY BA 99 4/6CYL SSIS CONTROL BUSHINGS & OTHER Leading arm - font/centre to diff bushing (caster	W31704 W31088 W31088 W3102 W31088 W31088 W31088 W31088 CFK W83390 W81237 W31649 W31088 W31088 W31649 W31088 W31649 W81654 W81652 CFK		2 1 1 1 1 1 1 1 1 1 1 1 1 1 1 1 1 1 1 1	4 4 4 4 4 4 4 4 8 4 4 4 4 8 2 4 4				For Rear Suspension Image refer page 8 image 1 Suits pin type shocks Excl pin type shocks For Front Suspension Image refer page 9 image 5 For Rear Suspension Image refer page 8 image 12 Caster offset adds +2.0° Caster offset adds +2.0° Caster offset adds exclosed by the structure of the structu
R 1971-1 CHAS F F R R R LANE F F F F F F F R R R R R R R R R R R R	Steering - damper bushing Shock absorber - upper & lower bushing D ROVER SERIES 3 84 6/8CYL SSIS CONTROL BUSHINGS & OTHER Shock absorber - upper & lower bushing Steering - damper bushing Shock absorber - lower bushing Shock absorber - lower bushing Shock absorber - upper bushing D ROVER 110 COUNTY WAGON, HARDTOP & TRAY BA 868 4/6CYL SSIS CONTROL BUSHINGS & OTHER Leading arm - front/centre to diff bushing (caster correction) Panhard rod - bushing Shock absorber - upper & lower bushing Shock absorber - upper & lower bushing Shock absorber - upper bushing Shock absorber - upper bushing Shock absorber - upper bushing Shock absorber - lower bushing Shock absorber - lower bushing Shock absorber - lower bushing Shock absorber - upper bushing Shock absorber - upper bushing Trailing arm - lower front bushing Trailing arm - lower rear bushing Trailing arm - upper bushing D ROVER 110 COUNTY WAGON, HARDTOP & TRAY BA 99 4/6CYL SSIS CONTROL BUSHINGS & OTHER Leading arm - front/centre to diff bushing (caster correction)	W31704 W31088 W31088 W31704 W31704 W31102 W31088 W31088 W31088 W31088 W31649 W31689 W31688 W31688 W31688 W31649 W31653 W81653		2 1 1 1 1 1 1 1 1 1 1 1 1 1 1 1 1 1 1 1	4 4 4 4 4 4 4 4 4 8 8 4 4 4 4 4 4		x x		For Rear Suspension Image refer page 8 image 1 Suits pin type shocks Excl pin type shocks For Front Suspension Image refer page 9 image 5 For Rear Suspension Image refer page 8 image 12 Caster offset adds +2.0° Caster offset adds +2.0° Caster offset adds exclosed by the statement of the stateme
R 19711- CHAS F F R R R LANE F F F R R R R R R R R R R R R R R R F	Steering - damper bushing Shock absorber - upper & lower bushing D ROVER SERIES 3 84 6/8CYL SSIS CONTROL BUSHINGS & OTHER Shock absorber - upper & lower bushing Shock absorber - lower bushing Shock absorber - lower bushing Shock absorber - upper bushing D ROVER 110 COUNTY WAGON, HARDTOP & TRAY BA 486 4/6CYL SSIS CONTROL BUSHINGS & OTHER Leading arm - front/centre to diff bushing (caster correction) Panhard rod - bushing Shock absorber - upper bushing Shock absorber - upper & lower bushing Shock absorber - upper & lower bushing Shock absorber - upper & lower bushing Shock absorber - upper bushing Shock absorber - lower bushing Shock absorber - upper bushing Shock absorber - upper bushing Trailing arm - lower rear bushing Trailing arm - lower rear bushing Trailing arm - upper bushing D ROVER 110 COUNTY WAGON, HARDTOP & TRAY BA 99 4/6CYL SSIS CONTROL BUSHINGS & OTHER Leading arm - font/centre to diff bushing (caster correction) Leading arm - to chassis bushing Panhard rod - bushing	W31704 W31088 W31088 W31704 W31088 W31088 W31088 W31088 W31088 W31088 W31088 W31088 W31088 W31088 W31088 W31088 W31088 W31088 W31088 W31649 W31654 W81651 W81051 W81292		2 1 1 1 1 1 1 1 1 1 1 1 1 1 1 1 1 1 1 1	4 4 4 4 4 4 4 4 4 4 4 4 4 4 4 4 4 4				For Rear Suspension Image refer page 8 image 1 Suits pin type shocks Excl pin type shocks For Front Suspension Image refer page 9 image 5 For Rear Suspension Image refer page 8 image 12 Caster offset adds +2.0° Caster offset adds +2.0° Caster offset adds exclosed by the structure of the structu
R 19711- CHAS F F R R R R R R R R R R R R R R R R R	Steering - damper bushing Shock absorber - upper & lower bushing PROVER SERIES 3 84 6/8CYL SSIS CONTROL BUSHINGS & OTHER Shock absorber - upper & lower bushing Steering - damper bushing Shock absorber - lower bushing Shock absorber - lower bushing Shock absorber - upper bushing DROVER 110 COUNTY WAGON, HARDTOP & TRAY BA 168 4/8CYL SSIS CONTROL BUSHINGS & OTHER Leading arm - front/centre to diff bushing (caster correction) Panhard rod - bushing Shock absorber - upper & lower bushing Shock absorber - upper & lower bushing Shock absorber - upper bushing Shock absorber - upper bushing Shock absorber - upper bushing Shock absorber - upper bushing Shock absorber - lower bushing Trailing arm - lower rear bushing Trailing arm - lower rear bushing Trailing arm - upper bushing DROVER 110 COUNTY WAGON, HARDTOP & TRAY BA 99 4/6CYL SSIS CONTROL BUSHINGS & OTHER Leading arm - to chassis bushing	W31704 W31088 W31088 W31088 W31704 W3102 W31088 W31088 W31088 W31088 W31088 W31649 W31088 W31088 W31088 W31088 W31088 W31649 W81653 W81652 CK		2 1 1 1 1 1 1 1 1 1 1 1 1 1 1 1 1 1 1 1	4 4 4 4 4 4 4 4 4 4 4 4 4 4 4 4				For Rear Suspension Image refer page 8 image 1 Suits pin type shocks Excl pin type shocks For Front Suspension Image refer page 9 image 5 For Rear Suspension Image refer page 8 image 12 Caster offset adds +2.0° Caster offset adds +2.0° Caster offset adds exclosed by the structure of the structu
R 19711- CHAS F F R R R R R R R R R R R R R R R R R	Steering - damper bushing Shock absorber - upper & lower bushing D ROVER SERIES 3 84 6/8CYL SSIS CONTROL BUSHINGS & OTHER Shock absorber - upper & lower bushing Shock absorber - lower bushing Shock absorber - lower bushing Shock absorber - upper bushing D ROVER 110 COUNTY WAGON, HARDTOP & TRAY BA 686 4/6CYL SSIS CONTROL BUSHINGS & OTHER Leading arm - front/centre to diff bushing (caster correction) Panhard rod - bushing Shock absorber - upper & lower bushing Shock absorber - upper & lower bushing Shock absorber - upper & lower bushing Shock absorber - upper bushing D ROVER 110 COUNTY WAGON, HARDTOP & TRAY BA 99 4/6CYL SSIS CONTROL BUSHINGS & OTHER Leading arm - lower rear bushing Trailing arm - upper bushing D ROVER 110 COUNTY WAGON, HARDTOP & TRAY BA 99 4/6CYL SSIS CONTROL BUSHINGS & OTHER Leading arm - to chassis bushing Panhard rod - bushing Shock absorber - upper & lower bushing Shock absorber - upper bushing Shock absorber - upper bushing SSI Trailing arm - to chassis bushing Panhard rod - bushing Shock absorber - upper & lower bushing Shock absorber - upper & lower bushing Shock absorber - upper bushing	W31704 W31088 W31088 W31088 W31704 W3102 W31088 W31088 W31088 W31088 W31088 W31088 W31649 W81654 W81653 W81652 CFK W83075 W81651 W81651 W81629 W31649 W31649		2 1 1 1 1 1 1 1 1 1 1 1 1 1 1 1 1 1 1 1	4 4 4 4 4 4 4 4 4 4 4 4 4 4 4 4 4 4 4				For Rear Suspension Image refer page 8 image 1 Suits pin type shocks Excl pin type shocks For Front Suspension Image refer page 9 image 5 For Rear Suspension Image refer page 8 image 12 Caster offset adds +2.0° I6mm ID For Front Suspension Image refer page 9 image 5 For Rear Suspension Image refer page 9 image 5 Caster offset adds +2.0°
R 19711- CHAS F F R R R LANE CHAS F F F F R R R R R R R R R R R R R R R	Steering - damper bushing Shock absorber - upper & lower bushing D ROVER SERIES 3 84 6/8CYL SSIS CONTROL BUSHINGS & OTHER Shock absorber - upper & lower bushing Steering - damper bushing Shock absorber - lower bushing Shock absorber - lower bushing Shock absorber - upper bushing D ROVER 110 COUNTY WAGON, HARDTOP & TRAY BA 86 4/6CYL SSIS CONTROL BUSHINGS & OTHER Leading arm - front/centre to diff bushing (caster correction) Panhard rod - bushing Shock absorber - upper & lower bushing Shock absorber - upper & lower bushing Shock absorber - upper & lower bushing Shock absorber - upper bushing Smay bar - link bushing Trailing arm - lower front bushing Trailing arm - upper bushing D ROVER 110 COUNTY WAGON, HARDTOP & TRAY BA 99 4/6CYL SSIS CONTROL BUSHINGS & OTHER Leading arm - font/centre to diff bushing (caster correction) Leading arm - to chassis bushing Panhard rod - bushing Shock absorber - upper & lower bushing Shock absorber - upper bushing Shock absorber - link bushing Shock absorber - lower bushing Shock absorber - lower bushing Shock absorber - lower bushing Shock absorber - lower bushing	W31704 W31088 W31088 W31704 W31102 W31088 W31088 W31088 W31088 W31088 W31088 W31088 W31088 W31088 W31088 W31654 W81654 W81655 W81655 W81655 W816551 W8		2 1 1 1 1 1 1 1 1 1 1 1 1 1 1 1 1 1 1 1	4 4 4 4 4 4 4 4 4 4 4 4 4 4 4 4 4 4 4				For Rear Suspension Image refer page 8 image 1 Suits pin type shocks Excl pin type shocks For Front Suspension Image refer page 9 image 5 For Rear Suspension Image refer page 8 image 12 Caster offset adds +2.0° I6mm ID For Front Suspension Image refer page 9 image 5 For Rear Suspension Image refer page 9 image 5 For Rear Suspension Image refer page 9 image 5 Caster offset adds +2.0° Caster offset adds +2.0° not rec for auto trans due to vibration problems Eye type
R 19711- CHAS F F R R R R R R R R R R R R R R R R R	Steering - damper bushing Shock absorber - upper & lower bushing D ROVER SERIES 3 84 6/8CYL SSIS CONTROL BUSHINGS & OTHER Shock absorber - upper & lower bushing Shock absorber - lower bushing Shock absorber - lower bushing Shock absorber - upper bushing D ROVER 110 COUNTY WAGON, HARDTOP & TRAY BA 868 4/6CYL SSIS CONTROL BUSHINGS & OTHER Leading arm - front/centre to diff bushing (caster correction) Panhard rod - bushing Shock absorber - upper & lower bushing Shock absorber - upper & lower bushing Shock absorber - upper bushing Trailing arm - lower front bushing Trailing arm - upper bushing D ROVER 110 COUNTY WAGON, HARDTOP & TRAY BA 99 4/6CYL SSIS CONTROL BUSHINGS & OTHER Leading arm - to chassis bushing Panhard rod - bushing Shock absorber - upper & lower bushing Shock absorber - upper bushing Statering - damper bushing Shock absorber - upper & lower bushing Shock absorber - upper & lower bushing Shock absorber - upper bushing Shock absorber - upper bushing Shock absorber - upper bushing Shock absorber - upper bushing Steering - damper bushing Shock absorber - upper bushing	W31704 W31088 W31088 W31704 W31088 W31028 W31088 W31088 W31088 W31088 W31088 W31088 W31088 W31088 W31649 W31649 W31649 W31649 W31649 W31649 W31654 W81651 W81652 CK W83075 W81651 W81292 W31649 W31649 W31654 W81652 CK		2 1 1 1 1 1 1 1 1 1 1 1 1 1 1 1 1 1 1 1	4 4 4 4 4 4 4 4 4 4 4 4 4 4 4 4 4 4 4				For Rear Suspension Image refer page 8 image 1 Suits pin type shocks Excl pin type shocks For Front Suspension Image refer page 9 image 5 For Rear Suspension Image refer page 8 image 12 Caster offset adds +2.0° I6mm ID For Front Suspension Image refer page 9 image 5 For Rear Suspension Image refer page 9 image 5 For Rear Suspension Image refer page 9 image 5 Caster offset adds +2.0° Caster offset adds +2.0° not rec for auto trans due to vibration problems Eye type
R 19711- CHAS F F R R R LANE CHAS F F F F R R R R R R R R R R R R R R R	Steering - damper bushing Shock absorber - upper & lower bushing D ROVER SERIES 3 84 6/8CYL SSIS CONTROL BUSHINGS & OTHER Shock absorber - upper & lower bushing Steering - damper bushing Shock absorber - lower bushing Shock absorber - lower bushing Shock absorber - upper bushing D ROVER 110 COUNTY WAGON, HARDTOP & TRAY BA 86 4/6CYL SSIS CONTROL BUSHINGS & OTHER Leading arm - front/centre to diff bushing (caster correction) Panhard rod - bushing Shock absorber - upper & lower bushing Shock absorber - upper & lower bushing Shock absorber - upper & lower bushing Shock absorber - upper bushing Smay bar - link bushing Trailing arm - lower front bushing Trailing arm - upper bushing D ROVER 110 COUNTY WAGON, HARDTOP & TRAY BA 99 4/6CYL SSIS CONTROL BUSHINGS & OTHER Leading arm - font/centre to diff bushing (caster correction) Leading arm - to chassis bushing Panhard rod - bushing Shock absorber - upper & lower bushing Shock absorber - upper bushing Shock absorber - link bushing Shock absorber - lower bushing Shock absorber - lower bushing Shock absorber - lower bushing Shock absorber - lower bushing	W31704 W31088 W31088 W31088 W3102 W31088 W31088 W31088 W31088 W31088 W31088 W31088 W31088 W31088 W31088 W31088 W31649 W81651 W81652 CK W83075 W81651 W81652 CK		2 1 1 1 1 1 1 1 1 1 1 1 1 1 1 1 1 1 1 1	4 4 4 4 4 4 4 4 4 4 4 4 4 4 4 4 4 4 4				For Rear Suspension Image refer page 8 image 1 Suits pin type shocks Excl pin type shocks For Front Suspension Image refer page 9 image 5 For Rear Suspension Image refer page 8 image 12 Caster offset adds +2.0° I6mm ID For Front Suspension Image refer page 9 image 5 For Rear Suspension Image refer page 9 image 5 For Rear Suspension Image refer page 9 image 5 Caster offset adds +2.0° Caster offset adds +2.0° not rec for auto trans due to vibration problems Eye type

APPLICATION LISTING

	Activate more grip.	Whiteline		o	ŝ		ent		
LOC	Description	Part #	ETA	kits Req	≄in Pa	Key Service	Alignment	/eh Kil	Notes
LAND	ROVER - RANGE ROVER cont. ROVER DEFENDER 90, 110 & 130 WAGON & CAB CH	ASSIS							For Front Suspension Image refer page 9 image 5
	3/99 4/5/8CYL SIS CONTROL BUSHINGS & OTHER								For Rear Suspension Image refer page 8 image 12
F	Leading arm - front/centre to diff bushing (caster	W83075		1	4		х		Caster offset adds +2.0° not rec for auto trans due to vibration problems
F	correction) Leading arm - to chassis bushing	W81651		1	4	00			
F	Panhard rod - bushing Shock absorber - upper & lower bushing	W81292 W31649		1	4				
F	Steering - damper bushing	W22107		1	4				Eye type
F	Steering - damper bushing Sway bar - link bushing	W31704 W31088		1	4	~ ~			Pin type
R	Shock absorber - lower bushing	W31088		1	4				
R R	Shock absorber - upper bushing Sway bar - link bushing	W31088 W31088		1 1	4				
R R	Trailing arm - lower front bushing Trailing arm - lower rear bushing	W81655 W81653		1 1	2	Ĵ			20mm ID
R	Trailing arm - upper bushing	W81652		1	4	°			
	NOVER DEFENDER 110, 130 WAGON & CAB CHASS	S							For Front Suspension Image refer page 9 image 5 For Rear Suspension Image refer page 8 image 12
CHAS	SIS CONTROL BUSHINGS & OTHER	14/24054						-	
F	Leading arm - to chassis bushing Panhard rod - complete adjustable assembly	W81651 W83063		1 1	4	~	х	-	Heavy duty off - car adjustable - complete assembly with 85mm adjustment
F	Panhard rod - complete adjustable assembly	W83101		1	1		х		LHD only - heavy duty off-car adjustable - complete assembly with 85mm adjustment
F	Shock absorber - lower bushing	W31088		1	4				
F	Shock absorber - upper bushing Sway bar - link bushing	W31649 W31088		1	8 4	~~~ ~			
R	Shock absorber - lower bushing	W31088		1	4				
R R	Shock absorber - upper bushing Sway bar - link bushing	W31649 W31649		1 1	8 8	~~~ ~			
R R	Trailing arm - lower front bushing Trailing arm - lower rear bushing	W81655 W81653		1	2				20mm ID
R	Trailing arm - upper bushing	W81652		1	4				
	ROVER DISCOVERY 1 3/99 4/8CYL								For Front Suspension Image refer page 9 image 5 For Rear Suspension Image refer page 8 image 12
	SIS CONTROL BUSHINGS & OTHER								
F	Leading arm - front/centre to diff bushing (caster correction)	W83075		1	4		х		Caster offset adds +2.0° not rec for auto trans due to vibration problems
F	Leading arm - to chassis bushing Panhard rod - bushing	W81651 W81292		1 1	4	0 0 0			Suits models to - Vin No. MA085512
F	Shock absorber - lower bushing	W31088		1	4	\sim			
F	Shock absorber - upper & lower bushing Steering - damper bushing	W31649 W22107		1	8				Eye type
F	Steering - damper bushing	W31704		1	4	A			Pin type
F	Sway bar - link bushing Shock absorber - lower bushing	W31088 W31088		1 1	4	~ ~		-	
R R	Shock absorber - upper bushing Sway bar - link bushing	W31088 W31088		1 1	4				
R	Trailing arm - lower front bushing	W81655		1	2	0			20mm ID
R	Trailing arm - lower rear bushing Trailing arm - upper bushing	W81653 W81652		1	4				
LAND	ROVER DISCOVERY 2			·					For Front Suspension Image refer page 9 image 5
	3/05 5/8CYL SIS CONTROL BUSHINGS & OTHER								For Rear Suspension Image refer page 8 image 12
F	Leading arm - front/centre to diff bushing (caster correction)	W83076		1	4		х		Offset for caster adjustment
F	Leading arm - to chassis bushing	W81651		1	4				
F	Panhard rod - complete adjustable assembly	W83064		1	1		X		Heavy duty off - car adjustable - complete assembly with 85mm adjustment LHD only - heavy duty off-car adjustable - complete assembly with 85mm
F	Panhard rod - complete adjustable assembly	W83100		1	1		Х		adjustment
	ROVER DISCOVERY 3								For Front Suspension Image refer page 9 image 22
	09 4/8CYL SIS CONTROL BUSHINGS & OTHER								For Rear Suspension Image refer page 8 image 20
F/R	Vehicle Enhancement Kit	WLAND5	Nov-13		~			A	Essential vehicle kit refer items marked "A" for contents
F	Control arm - lower front bushing Control arm - lower rear bushing	W53479 W53480	Nov-13 Nov-13	1 1	2			A A	
F	Control arm - upper front & rear bushing Control arm - lower front bushing	W53481 W63422	Nov-13 Nov-13	1 1	4			A A	
R	Control arm - lower rear bushing	W63423	Nov-13	1	2			Α	
R	Control arm - upper front bushing Control arm - upper rear bushing	W63424 W63425	Nov-13 Nov-13	1	2			A	
LAND	ROVER DISCOVERY 4								For Front Suspension Image refer page 9 image 22
CHAS	ON 4/8CYL SIS CONTROL BUSHINGS & OTHER								For Rear Suspension Image refer page 8 image 20
	Vehicle Enhancement Kit Control arm - lower front bushing	WLAND5 W53479	Nov-13 Nov-13	1 1	2			A A	Essential vehicle kit refer items marked "A" for contents
F	Control arm - lower rear bushing	W53480	Nov-13	1	2			Α	
F	Control arm - upper front & rear bushing Control arm - lower front bushing	W53481 W63422	Nov-13 Nov-13	1	4			A	
R	Control arm - lower rear bushing	W63423	Nov-13	1	2			Α	
R R	Control arm - upper front bushing Control arm - upper rear bushing	W63424 W63425	Nov-13 Nov-13	1	2			A A	
	ROVER FREELANDER -7/02 4CYL								For Front Suspension Image <mark>refer page 9 image 5</mark> For Rear Suspension Image refer page 8 image 12
CHAS	SIS CONTROL BUSHINGS & OTHER								
	Camber adj bolt kit - 17mm ROVER FREELANDER	KCA417		1	2		Х		Adds +/- 1.5° camber For Front Suspension Image refer page 9 image 5
7/02-4	1/07 4CYL								For Rear Suspension Image refer page 8 image 12
ICHAS	SIS CONTROL BUSHINGS & OTHER								
	Camber adj bolt kit - 14mm	KCA414		1	2		Х		Adds +/- 1.5° camber

LOC	Description	Whiteline Part #	ΕΤΑ	Kits Req	# in Pack	Key Service	Alignment	Veh Kit	Notes
	ROVER - RANGE ROVER cont.								
RANG	E ROVER E ROVER WAGON 1/86 8CYL								For Front Suspension Image refer page 9 image 5 For Rear Suspension Image refer page 8 image 12
	SIS CONTROL BUSHINGS & OTHER				•		r		
F	Leading arm - front/centre to diff bushing (caster	W83390		1	4	00	х		Caster offset adds +2.0° not rec for auto trans due to vibration problems
F	correction) Panhard rod - bushing	W81237		2	4	0			
	Shock absorber - upper & lower bushing	W31649		1	8	00			
	Steering - damper bushing	W31704		1	4	0			
	Shock absorber - lower bushing	W31102 W31088		1	4				De Carbon Standard & De Carbon shocks
	Shock absorber - upper bushing Sway bar - link bushing	W31088 W31649		1	8				Standard & De Carbon shocks
R	Trailing arm - lower front bushing	W81654		1	2	00			16mm ID
	Trailing arm - lower rear bushing	W81653		1	4	Ĵ			
	Trailing arm - upper bushing	W81652		1	4	0			
	E ROVER WAGON INCL AIR SUSPENSION /95 8CYL								For Front Suspension Image refer page 9 image 5 For Rear Suspension Image refer page 8 image 12
	SIS CONTROL BUSHINGS & OTHER								
F	Leading arm - front/centre to diff bushing (caster	W83075		1	4		х		Caster offset adds +2.0° not rec for auto trans due to vibration problems
	correction) Leading arm - to chassis bushing	W81651		1	4		~		
	Panhard rod - bushing	W81651 W81292		1	4			1	
	Shock absorber - upper & lower bushing	W31649		1	8				
F	Steering - damper bushing	W31704		1	4	~			
	Sway bar - link bushing	W31088		1	4	0			De Carbon
	Shock absorber - lower bushing Shock absorber - upper bushing	W31102 W31088		1	4				Standard & De Carbon shocks
	Sway bar - link bushing	W31088		1	4	00			
R	Trailing arm - lower front bushing	W81655		1	2	0			20mm ID
R	Trailing arm - lower rear bushing	W81653		1	4	0			
	Trailing arm - upper bushing E ROVER SPORT	W81652		1	4	0			For Front Supportion Image refer name 0 image 00
2005-0	DN 6/8CYL								For Front Suspension Image refer page 9 image 22 For Rear Suspension Image refer page 8 image 20
	SIS CONTROL BUSHINGS & OTHER						-		
	Vehicle Enhancement Kit Control arm - lower front bushing	WLAND5 W53479	Nov-13 Nov-13		2			A	Essential vehicle kit refer items marked "A" for contents
	Control arm - lower rear bushing	W53480	Nov-13	_	2			Â	
	Control arm - upper front & rear bushing	W53481	Nov-13	-	4			Α	
	Control arm - lower front bushing	W63422	Nov-13		2			Α	
	Control arm - lower rear bushing Control arm - upper front bushing	W63423 W63424	Nov-13 Nov-13	_	2			A	
	Control arm - upper front bushing Control arm - upper rear bushing	W63424 W63425	Nov-13 Nov-13	_				A	
LEXU		1100.20	1101 15						
) URJ150								For Front Suspension Image refer page 8 image 13
	DN 8CYL SIS CONTROL BUSHINGS & OTHER								For Rear Suspension Image refer page 8 image 12
	Vehicle Enhancement Kit	WTOY8X	1	1	1			A	Essential vehicle kit refer items marked "A" for contents
	Control Arm kit - all	WTOY8FX		1				B	Essential front vehicle kit refer items marked "B" for contents
	Control arm - lower inner front & rear bushing	W53312		1	4	0		A,B	
F	Control arm - upper inner bushing	W53313		1	4	~			Standard replacement
F	Control arm - upper inner bushing (camber correction)	W53270		1	4		Х	A,B	Adds +/- 0.75° camber - suits raised vehicles
F	Diff - mount bushing	W93385		1	6				Front & rear mounts
F	Steering - rack & pinion mount bushing	W13373	Oct-12	1	4				
	Panhard rod - complete adjustable assembly Panhard rod - bushing	W83384 W83383		1	1	<u> </u>	Х	•	Heavy duty off - car adjustable - complete assembly with 85mm adjustment
R	Panhard rod - bushing Trailing arm - complete lower arm assembly	W83383 W63096		1	4			Α	Heavy duty
R	Trailing arm - complete lower arm assembly Trailing arm - lower bushing	W63098 W63380		1	4	0		Α	
R	Trailing arm - upper bushing	W63215		1	8	0		Α	
) UZJ120)9 8CYL								For Front Suspension Image refer page 8 image 13
	SIS CONTROL BUSHINGS & OTHER								For Rear Suspension Image refer page 8 image 12
	Vehicle Enhancement Kit	WTOY8X		1	L			Α	Essential vehicle kit refer items marked "A" for contents
	Control Arm kit - all	WTOY8FX		1				В	Essential front vehicle kit refer items marked "B" for contents
	Control arm - lower inner front & rear bushing	W53312		1	4			A,B	
	Control arm - upper inner bushing	W53313		1	4	00			Standard replacement
F	Control arm - upper inner bushing (camber correction)	W53270		1	4		Х	A,B	Adds +/- 0.75° camber - suits raised vehicles
	Diff - mount bushing	W93385		1	6			1	Front & rear mounts
	Steering - rack & pinion mount bushing	W13373	Oct-12	1	4			\square	
	Panhard rod - complete adjustable assembly	W83384		1	1	<u> </u>	Х		Heavy duty off - car adjustable - complete assembly with 85mm adjustment
R R	Panhard rod - bushing Spring - pad bushing (+20mm)	W83383 W72821		1	4	0		Α	Ride height increase
R	Spring - pad bushing (+25mm)	W72821 W72820		1	2	-		1	Ride height increase
R	Spring - pad bushing (+30mm)	W73385		1	2			L	Ride height increase
R	Trailing arm - complete lower arm assembly	W63096		1	2				Heavy duty
R	Trailing arm - lower bushing Trailing arm - upper bushing	W63380 W63215		1	4	00		A	
R			1	1	8	00	1	Α	

	Activate more grip.								
LOC	Description	Whiteline Part #	ΕΤΑ	lits Req	in Pack	Key Service	Alignment	'eh Kit	Notes
LEXU	IS cont.			×	#	×σ	4	>	
LX470									For Front Suspension Image refer page 8 image 13
	0/02 8CYL SSIS CONTROL BUSHINGS & OTHER								For Rear Suspension Image refer page 8 image 12
F	Steering - rack & pinion mount bushing	W13210	1	1	4			1	Suits models to - 9/02
F	Steering - rack & pinion mount bushing	W13208		1	4				Suits models 9/02 - on
F	Sway bar - link upper bushing	W21172		1	4	°			
F	Sway bar - mount bushing 25mm	W23369		1	2				
R R	Spring - pad bushing (+20mm) Spring - pad bushing (+30mm)	W72821 W73385		1	2				Ride height increase Ride height increase
R	Panhard rod - complete adjustable assembly	KPR203		1	1		Х		Heavy duty off - car adjustable - complete assembly with 85mm adjustment
R	Panhard rod - bushing	W83388	Oct-12	1	2	0			Suits models with 14mm Bolt
R	Sway bar - link lower bushing	W22107		1	4	00			
R R	Sway bar - link upper bushing Trailing arm - lower bushing	W31704 W63352		1	4				
R	Trailing arm - upper bushing	W63351		1	8	õ			
	Trailing arm - upper bushing	W61699A		1	4	00			
MAZD									
	0, 2600 BRAVO 4WD 1998 4CYL								For Front Suspension Image refer page 8 image 13 For Rear Suspension Image refer page 8 image 1
	SSIS CONTROL BUSHINGS & OTHER								For Real Suspension image refer page 6 image 1
F	Shock absorber - upper bushing	W21172		1	4				
F	Sway bar - link bushing	W31207		1	8	ļ		<u> </u>	
F	Sway bar - link washers Sway bar - mount bushing 24mm	KW2 W21058		1	8	-			Cupped washers only no bushings
R	Spring kit - all	WFORD9R	Oct-12	1	2			Α	Essential rear vehicle kit refer items marked "A" for contents
R	Spring - eye front bushing	W72065	Oct-12 Oct-12	1	4	00		A	
R	Spring - eye rear bushing	W71136	Oct-12	1	4	Ĵ		Α	
	Spring - shackle bushing	W71215	Oct-12	1	4	0		Α	For Front Ourse and in the set of the set of the
	0, 2600 BRAVO 4WD -11/06 4CYL								For Front Suspension Image refer page 8 image 13 For Rear Suspension Image refer page 8 image 1
	SSIS CONTROL BUSHINGS & OTHER								ron hear ouspension image refer page o image r
	Control arm - upper inner bushing	W53179	Oct-12		4	0			
		WFORD9R	Oct-12			<u> </u>			Essential rear vehicle kit refer items marked "A" for contents
R R	Spring - eye front bushing Spring - eye rear bushing	W72065 W71136	Oct-12 Oct-12	1				A	
	Spring - shackle bushing	W71215	Oct-12	1	4	õ		Â	
) J97M 4WD								For Front Suspension Image refer page 8 image 13
									For Rear Suspension Image refer page 8 image 1
	SIS CONTROL BUSHINGS & OTHER	WFORD10R		1	1			Δ	Essential rear vehicle kit refer items marked "A" for contents
R		W73383		1	4	0-0		Â	
R	Spring - eye rear bushing	W73384		1	4			Α	
	Spring - shackle bushing	W73386		1	4	0		Α	
) GEN II <mark>4WD</mark> -ON 4CYL								For Front Suspension Image refer page 8 image 13 For Rear Suspension Image refer page 8 image 1
	SSIS CONTROL BUSHINGS & OTHER								
	Spring kit - all	WFORD11R	Jan-13	1					Essential rear vehicle kit refer items marked "A" for contents
R	Spring - eye front bushing Spring - eye rear bushing	W73392 W73395	Jan-13	1	4			A	
R		W73395 W73396	Jan-13 Jan-13	1	4			A	
	UBISHI								
	MA, MB (FORTE) 4WD								For Front Suspension Image refer page 8 image 9
	9/82 4CYL SSIS CONTROL BUSHINGS & OTHER								For Rear Suspension Image refer page 8 image 1
F	Control arm - lower inner front bushing	W51602	1	1	4	0		1	
F	Control arm - lower inner rear bushing	W51603		1	4	ŏ o			
F	Shock absorber - upper bushing	W21172		1					
F	Steering - damper bushing	W31062 W21173		1	2	~			
F	Sway bar - link inner & outer bushing Sway bar - mount bushing 22mm	W21173 W21047		2	4				
F	Sway bar - mount bushing 23mm	W21175		1	2				
R	Shock absorber - upper & lower bushing	W31062		2	2				
R	Spring - eye front bushing	W71600		1	4				30mm OD
R R	Spring - eye rear bushing Spring - shackle bushing	W71056 W71050		1	4				
	MC, MD (FORTE) 4WD								For Front Suspension Image refer page 8 image 13
10/82-	-10/86 4CYL								For Rear Suspension Image refer page 8 image 1
	SIS CONTROL BUSHINGS & OTHER	WE4600		4	Α				
F	Control arm - lower inner front bushing Control arm - lower inner rear bushing	W51602 W51603		1	4			-	
F	Radius/strut rod - to chassis bushing	W81191		1	4	õ			
F	Shock absorber - upper bushing	W21172		1	4				
F	Steering - damper bushing	W31062		1	2	~			
F	Sway bar - link inner & outer bushing Sway bar - link washers	W21173 KW2		2	4 8	~~ ~			Cunned washers only no hushings
F	Sway bar - link washers Sway bar - mount bushing 23mm	W21175		1	8				Cupped washers only no bushings
R	Shock absorber - upper & lower bushing	W31062		2					Suits MD models
R	Spring - eye front bushing	W71600		1	4				30mm OD
	Spring - eye rear bushing	W71056		1	4	00			
R R	Spring - shackle bushing	W71050		1		00			

MITCI	Description UBISHI cont.	Whiteline Part #	ΕΤΑ	Kits Req	# in Pack	Key Service	Alignment	Veh Kit	Notes
L200 I	ME, MF, MG, MH, MJ 4WD								For Front Suspension Image refer page 8 image 13
	10/96 4/6CYL SSIS CONTROL BUSHINGS & OTHER								For Rear Suspension Image refer page 8 image 1
F	Control arm - lower inner front bushing	W51602		1	4	00			
F	Control arm - lower inner rear bushing Control arm - upper inner bushing	W51603 W51177		1	4				
F	Shock absorber - lower bushing	W31177 W32051		1	2				Suits MH & MJ models
F	Shock absorber - upper bushing	W21172		1	4				
F	Steering - damper bushing	W31062		1	2	~			
F	Sway bar - link inner & outer bushing Sway bar - mount bushing 23mm	W21173 W21175		2	4	0			
R	Shock absorber - lower bushing	W31469		1	4				
R	Spring kit - all	WMIT8R		1		-		Α	Essential rear vehicle kit refer items marked "A" for contents
R R	Spring - eye front bushing	W72127 W71056		1	4			A	
R	Spring - eye rear bushing Spring - shackle bushing	W71056 W71050		1	4			A	
L200 I	MK 4WD								For Front Suspension Image refer page 8 image 13
	-6/06 4/6CYL								For Rear Suspension Image refer page 8 image 1
	SIS CONTROL BUSHINGS & OTHER Control arm - lower inner front bushing	W51602		1	4		1		
F	Control arm - lower inner rear bushing	W61610		1	2	õ			
	Control arm - upper inner bushing	W52969		1	4	l			
F	Diff - mount bushing	W93406	Jan-12	1	2	~			Centre mount only
R	Sway bar - link inner upper bushing Shock absorber - upper & lower bushing	W21173 W31469	-	1	4	0			To chassis - suits V6 models
					- <u>-</u>				Quite 20mm OD
R	Spring kit - all	WMIT8R		1		-		Α	Suits 36mm OD - essential rear vehicle kit refer items marked "A" for contents
R		W72127		1	4			A	36mm OD
	Spring - eye rear bushing Spring - shackle bushing	W71056 W71050		1	4			A	
	ML, MN 4WD	1050		1	Ŧ	0		~	For Front Suspension Image refer page 8 image 13
	ON 4CYL								For Rear Suspension Image refer page 8 image 1
	SSIS CONTROL BUSHINGS & OTHER	MAUTADE		1			1		Energia de la la la companya de la la companya de l
	Control Arm kit - all Control arm - lower inner bushing	WMIT13F W53292		1	4	 o		A	Essential front vehicle kit refer items marked "A" for contents
F	Control arm - upper inner bushing	W53293		1	4	0		A	Reuse original shell
F	Shock absorber - lower bushing	W33244		1	2				Suits original shock only
F	Shock absorber - upper bushing	W33245 W33241		1	4				
R	Sway bar - mount bushing 25.4mm Spring kit - all	WIT13R		1	2			в	Essential rear vehicle kit refer items marked "B" for contents
	Spring - eye rear bushing	W71056		1	4	0		В	
	Spring - shackle bushing	W71050		1	4			В	
	SC, SD, SE <mark>(DELICA, EXPRESS, STARWAGON)</mark> 4WD \ 7/87 4CYL	EHICLE WITH	OUT BON	INET					For Front Suspension Image refer page 8 image 13 For Rear Suspension Image refer page 8 image 1
	SSIS CONTROL BUSHINGS & OTHER								r or real ouspension image refer page o image r
_	Control arm - lower inner front bushing	W51602		1	4	Ĵ			
F	Control arm lower inner rear bushing				4	Ô			
	Control arm - lower inner rear bushing	W51603		1					
_	Shock absorber - upper bushing	W21172		1		0			
F					4	°			Cupped washers only no bushings
F F R	Shock absorber - upper bushing Sway bar - link inner & outer bushing Sway bar - link washers Spring - eye front bushing	W21172 W21173 KW2 W71600		1 2 1	4 8 4	Ô			Cupped washers only no bushings
F F R R	Shock absorber - upper bushing Sway bar - link inner & outer bushing Sway bar - link washers Spring - eye front bushing Spring - eye rear bushing	W21172 W21173 KW2 W71600 W71056		1 2 1 1	4 8 4 4	Ĵ			Cupped washers only no bushings
F F R R	Shock absorber - upper bushing Sway bar - link inner & outer bushing Sway bar - link washers Spring - eye front bushing Spring - eye rear bushing Spring - shackle bushing	W21172 W21173 KW2 W71600 W71056 W71050	THOUT	1 2 1 1 1 1	4 8 4 4 4	Ĵ			
F F R R L300 S 10/86-	Shock absorber - upper bushing Sway bar - link inner & outer bushing Sway bar - link washers Spring - eye front bushing Spring - eye rear bushing Spring - shackle bushing SF, SG, SH, SJ (DELICA, EXPRESS, STARWAGON) 4V -7/05 40YL	W21172 W21173 KW2 W71600 W71056 W71050	THOUT	1 2 1 1 1 1	4 8 4 4 4	Ĵ			Cupped washers only no bushings For Front Suspension Image refer page 8 image 13 For Rear Suspension Image refer page 8 image 1
F F R R L300 S 10/86- CHAS	Shock absorber - upper bushing Sway bar - link inner & outer bushing Syary bar - link washers Spring - eye front bushing Spring - eye rear bushing Spring - shackle bushing SF, SG, SH, SJ (DELICA, EXPRESS, STARWAGON) 4W -7/05 4CYL SIS CONTROL BUSHINGS & OTHER	W21172 W21173 KW2 W71600 W71056 W71050 VD VEHICLE W		1 2 1 1 1 1	4 8 4 4 8				For Front Suspension Image refer page 8 image 13
F F R R L300 S 10/86- CHAS F	Shock absorber - upper bushing Sway bar - link inner & outer bushing Sway bar - link washers Spring - eye front bushing Spring - eye rear bushing Spring - shackle bushing SF, SG, SH, SJ (DELICA, EXPRESS, STARWAGON) 4W -7/05 4CYL SIS CONTROL BUSHINGS & OTHER Control arm - lower inner front bushing	W21172 W21173 KW2 W71600 W71056 W71050 VD VEHICLE W		1 2 1 1 1 1 3 0 N	4 8 4 4 NET	Ĵ			For Front Suspension Image refer page 8 image 13 For Rear Suspension Image refer page 8 image 1
F F R R L300 S 10/86- CHAS F	Shock absorber - upper bushing Sway bar - link inner & outer bushing Syary bar - link washers Spring - eye front bushing Spring - eye rear bushing Spring - shackle bushing SF, SG, SH, SJ (DELICA, EXPRESS, STARWAGON) 4W -7/05 4CYL SIS CONTROL BUSHINGS & OTHER	W21172 W21173 KW2 W71600 W71056 W71050 VD VEHICLE W	THOUT P	1 2 1 1 1 1	4 8 4 4 8				For Front Suspension Image refer page 8 image 13
F R R L300 S 10/86- CHAS F F F F	Shock absorber - upper bushing Sway bar - link inner & outer bushing Syaring - eye front bushing Spring - eye front bushing Spring - eye rear bushing Spring - shackle bushing SF, SG, SH, SJ (DELICA, EXPRESS, STARWAGON) 4V -7/05 40YL SIS CONTROL BUSHINGS & OTHER Control arm - lower inner front bushing Diff - mount bushing Shock absorber - upper bushing Sway bar - link bushing	W21172 W21173 KW2 W71600 W71056 W71056 W71050 VD VEHICLE W W51602 W93406 W21172 W21135		1 1 1 1 1 1 80N	4 4 4 4 4 4 2 4 8				For Front Suspension Image refer page 8 image 13 For Rear Suspension Image refer page 8 image 1 Centre mount only
F F R R L300 S 10/86- CHAS F F F F F	Shock absorber - upper bushing Sway bar - link inner & outer bushing Spring - eye front bushing Spring - eye rear bushing Spring - shackle bushing SF, SG, SH, SJ (DELICA, EXPRESS, STARWAGON) 4V -7/05 4CYL SIS CONTROL BUSHINGS & OTHER Control arm - lower inner front bushing Diff - mount bushing Shock absorber - upper bushing Sway bar - link bushing Sway bar - link washers	W21172 W21173 KW2 W71600 W71056 W71050 VD VEHICLE W W51602 W93406 W21172 W21135 KW2		1 1 1 1 30N	4 4 4 4 4 4 2 4 8 8				For Front Suspension Image refer page 8 image 13 For Rear Suspension Image refer page 8 image 1
F F R R L300 5 F CHAS F F F F R	Shock absorber - upper bushing Sway bar - link inner & outer bushing Sway bar - link washers Spring - eye front bushing Spring - eye rear bushing Spring - shackle bushing SF, SG, SH, SJ (DELICA, EXPRESS, STARWAGON) 4W 7/05 4CYL SIS CONTROL BUSHINGS & OTHER Control arm - lower inner front bushing Diff - mount bushing Shock absorber - upper bushing Sway bar - link bushing Sway bar - link washers Shock absorber - lower bushing	W21172 W21173 KW2 W71600 W71056 W71056 W71050 VD VEHICLE W W51602 W93406 W21172 W21135		1 1 1 1 1 1 80N	4 4 4 4 4 2 4 8 8 8 4				For Front Suspension Image refer page 8 image 13 For Rear Suspension Image refer page 8 image 1 Centre mount only Cupped washers only no bushings
F R R L300 S L300 S F F F F R R	Shock absorber - upper bushing Sway bar - link inner & outer bushing Sway bar - link washers Spring - eye rear bushing Spring - shackle bushing SF, SG, SH, SJ (DELICA, EXPRESS, STARWAGON) 4W -7/05 4CYL SIS CONTROL BUSHINGS & OTHER Control arm - lower inner front bushing Diff - mount bushing Shock absorber - upper bushing Sway bar - link washers Shock absorber - lower bushing	W21172 W21173 KW2 W71600 W71056 W71056 W71050 W51602 W93406 W21172 W21172 W21135 KW2 W21172 W211756 W71056		1 2 1 1 1 1 30N	4 8 4 4 4 4 2 4 8 8 8 8 4 4 4 4				For Front Suspension Image refer page 8 image 13 For Rear Suspension Image refer page 8 image 1 Centre mount only
F R R L300 9 F F F F F R R R R R	Shock absorber - upper bushing Sway bar - link inner & outer bushing Spring - eye front bushing Spring - eye rear bushing Spring - shackle bushing SF, SG, SH, SJ (DELICA, EXPRESS, STARWAGON) 4V -7/05 4CYL SIS CONTROL BUSHINGS & OTHER Control arm - lower inner front bushing Diff - mount bushing Shock absorber - upper bushing Sway bar - link bushing Sway bar - link washers Shock absorber - lower bushing Spring - eye front bushing Spring - eye rear bushing Spring - shackle bushing	W21172 W21173 KW2 W71600 W71056 W71050 VD VEHICLE W W51602 W93406 W21172 W21172 W21135 KW2 W21172 W21175 KW2		1 1 1 1 1 1 1 1 1 1 1 1 1 1 1 1 1 1 1	4 4 4 NET 4 2 4 8 8 8 4 4				For Front Suspension Image refer page 8 image 13 For Rear Suspension Image refer page 8 image 1 Centre mount only Cupped washers only no bushings Suits round bushing type
F R R 10/86 CHAS F F F F R R R R R R L400	Shock absorber - upper bushing Sway bar - link inner & outer bushing Spring - eye front bushing Spring - eye rear bushing Spring - shackle bushing SF, SG, SH, SJ (DELICA, EXPRESS, STARWAGON) 4W -7/05 4CYL SIS CONTROL BUSHINGS & OTHER Control arm - lower inner front bushing Diff - mount bushing Shock absorber - upper bushing Sway bar - link washers Shock absorber - lower bushing Spring - eye front bushing Spring - eye rear bushing Spring - shackle bushing WA (DELICA, EXPRESS, STARWAGON) VEHICLE WIT	W21172 W21173 KW2 W71600 W71056 W71050 VD VEHICLE W W51602 W93406 W21172 W21172 W21135 KW2 W21172 W21175 KW2		1 2 1 1 1 1 1 1 1 1 1 1 1 1 1 1 1 1 1 1	4 8 4 4 4 4 2 4 8 8 8 8 4 4 4 4				For Front Suspension Image refer page 8 image 13 For Rear Suspension Image refer page 8 image 1 Centre mount only Cupped washers only no bushings Suits round bushing type For Front Suspension Image refer page 8 image 13
F R R 10/86- CHAS F F F F R R R R R R L400 5/94-2	Shock absorber - upper bushing Sway bar - link inner & outer bushing Syring - eye front bushing Spring - eye front bushing Spring - eye rear bushing Spring - shackle bushing SF, SG, SH, SJ (DELICA, EXPRESS, STARWAGON) 4V -7/05 4CYL SIS CONTROL BUSHINGS & OTHER Control arm - lower inner front bushing Diff - mount bushing Shock absorber - upper bushing Sway bar - link bushing Sway bar - link washers Shock absorber - lower bushing Syring - eye front bushing Spring - eye rear bushing Spring - eye rear bushing Spring - shackle bushing WA (DELICA, EXPRESS, STARWAGON) VEHICLE WIT 2006 4CYL	W21172 W21173 KW2 W71600 W71056 W71050 VD VEHICLE W W51602 W93406 W21172 W21172 W21135 KW2 W21172 W21175 KW2		1 2 1 1 1 1 1 1 1 1 1 1 1 1 1 1 1 1 1 1	4 8 4 4 4 4 2 4 8 8 8 8 4 4 4 4				For Front Suspension Image refer page 8 image 13 For Rear Suspension Image refer page 8 image 1 Centre mount only Cupped washers only no bushings Suits round bushing type
F R R L300 S 10/86- CHAS F F F F F F R R R R R L400 V S/94-2 CHAS	Shock absorber - upper bushing Sway bar - link inner & outer bushing Spring - eye front bushing Spring - eye rear bushing Spring - shackle bushing SF, SG, SH, SJ (DELICA, EXPRESS, STARWAGON) 4W -7/05 4CYL SIS CONTROL BUSHINGS & OTHER Control arm - lower inner front bushing Diff - mount bushing Shock absorber - upper bushing Sway bar - link washers Shock absorber - lower bushing Spring - eye front bushing Spring - eye rear bushing Spring - shackle bushing WA (DELICA, EXPRESS, STARWAGON) VEHICLE WIT	W21172 W21173 KW2 W71600 W71056 W71050 W51602 W93406 W21172 W21172 W21135 KW2 W21172 W21175 KW2 W21175 W21175 H056 W71056 W71056 W71056 W71050 H BONNET		1 2 1 1 1 1 1 1 1 1 1 1 1 1 1 1 1 1 1 1	4 8 4 4 4 4 2 4 8 8 8 8 4 4 4 4				For Front Suspension Image refer page 8 image 13 For Rear Suspension Image refer page 8 image 1 Centre mount only Cupped washers only no bushings Suits round bushing type For Front Suspension Image refer page 8 image 13
F R R L300 9 CHAS F F F F F R R R R R R L400 5 5/94-2 5/94-2 F	Shock absorber - upper bushing Sway bar - link inner & outer bushing Spring - eye front bushing Spring - eye rear bushing Spring - shackle bushing SF, SG, SH, SJ (DELICA, EXPRESS, STARWAGON) 4W -7/05 4CYL SIS CONTROL BUSHINGS & OTHER Control arm - lower inner front bushing Diff - mount bushing Shock absorber - upper bushing Sway bar - link bushing Sway bar - link bushing Spring - eye front bushing Spring - eye rear bushing Spring - shackle bushing Spring - shackle bushing Spring - shackle bushing Spring - shackle bushing SARY BAR (DELICA, EXPRESS, STARWAGON) VEHICLE WIT 2006 4CYL Shock absorber - upper bushing Shock absorber - upper bushing Shock absorber - upper bushing Shock absorber - upper bushing	W21172 W21173 KW2 W71600 W71056 W71056 W71050 W51602 W93406 W21172 W21172 W21135 KW2 W21172 W211756 W71056 W71056		1 2 1 1 1 1 1 1 1 1 1 1 1 1 1 1 1 1 1 1	4 8 4 4 4 8 8 8 8 4 4 4 4 4 4				For Front Suspension Image refer page 8 image 13 For Rear Suspension Image refer page 8 image 1 Centre mount only Cupped washers only no bushings Suits round bushing type For Front Suspension Image refer page 8 image 13
F R R L300 S F F F F R R R R R R R R R R C HAS F F F F F F F F F F F F F F F F F F F	Shock absorber - upper bushing Sway bar - link inner & outer bushing Syring - eye front bushing Spring - eye front bushing Spring - eye front bushing Spring - shackle bushing SF, SG, SH, SJ (DELICA, EXPRESS, STARWAGON) 4W -7/05 4CYL SIS CONTROL BUSHINGS & OTHER Control arm - lower inner front bushing Diff - mount bushing Shock absorber - upper bushing Sway bar - link bushing Sway bar - link washers Shock absorber - lower bushing Spring - eye front bushing Spring - eye front bushing Spring - eye rear bushing Spring - shackle bushing WA (DELICA, EXPRESS, STARWAGON) VEHICLE WIT 2006 4CYL Steering - damper bushing Steering - damper bushing Steering - damper bushing Coil Spring Rear	W21172 W21173 KW2 W71600 W71056 W71050 VD VEHICLE W W51602 W93406 W21172 W21172 W21135 KW2 W21172 W71056 W71056 W71056 W71050 H BONNET		1 2 1 1 1 1 30N	4 8 4 4 4 2 4 8 8 8 8 4 4 4 4 4 4 4 4 4				For Front Suspension Image refer page 8 image 13 For Rear Suspension Image refer page 8 image 1 Centre mount only Cupped washers only no bushings Suits round bushing type For Front Suspension Image refer page 8 image 13 For Rear Suspension Image refer page 8 or 9 image 12 or 1
F F R R L300 9 F F F F F R R R R R R R R R R R R R	Shock absorber - upper bushing Sway bar - link inner & outer bushing Syring - eye front bushing Spring - eye front bushing Spring - eye front bushing Spring - shackle bushing SF, SG, SH, SJ (DELICA, EXPRESS, STARWAGON) 4V 7/05 4CYL SIS CONTROL BUSHINGS & OTHER Control arm - lower inner front bushing Diff - mount bushing Shock absorber - upper bushing Sway bar - link bushing Sway bar - link washers Shock absorber - lower bushing Spring - eye front bushing Spring - eye rear bushing Spring - eye rear bushing Spring - eye rear bushing Spring - shackle bushing Spring - shackle bushing Spring - bushing Spring - bushing Shock absorber - upper bushing Steering - damper bushing	W21172 W21173 KW2 W71600 W71056 W71056 W71050 VD VEHICLE W W31602 W21172 W21172 W21172 W21172 W21172 W211756 W71056 W71056 W71056 W71050 H BONNET W31704		1 2 1 1 1 1 1 1 1 1 1 1 1 1 1 1 1 1 1 1	4 8 4 4 4 4 2 4 8 8 8 8 4 4 4 4 4 4 4 4				For Front Suspension Image refer page 8 image 13 For Rear Suspension Image refer page 8 image 1 Centre mount only Cupped washers only no bushings Suits round bushing type For Front Suspension Image refer page 8 image 13 For Rear Suspension Image refer page 8 or 9 image 12 or 1 Suits models with ECS motorised shocks
F R R L300 0 10/86- F F F F F R R R R L400 V 5/94-2 S F F R R R R R R R	Shock absorber - upper bushing Sway bar - link inner & outer bushing Spring - eye front bushing Spring - eye rear bushing Spring - eye rear bushing Spring - shackle bushing SF, SG, SH, SJ (DELICA, EXPRESS, STARWAGON) 4V -7/05 4CYL Sis CONTROL BUSHINGS & OTHER Control arm - lower inner front bushing Diff - mount bushing Shock absorber - upper bushing Sway bar - link bushing Sway bar - link bushing Spring - eye front bushing Spring - eye front bushing Spring - shackle bushing WA (DELICA, EXPRESS, STARWAGON) VEHICLE WIT 2006 4CYL Sis CONTROL BUSHINGS & OTHER Shock absorber - upper bushing Steering - damper bushing Svay bar - link bushing Steering - damper bushing Sway bar - link bushing Sway bar - link bushing Sway bar - link bushing Sway bar - link bushing Leaf Spring Rear	W21172 W21173 KW2 W71600 W71056 W71050 VD VEHICLE W W51602 W93406 W21172 W21172 W21135 KW2 W21172 W211756 W71056 W71056 W71056 W71056 W71056 W71056 W71056 W71056 W71056 W71056 W71056 W71056 W71056 W71056 W71056 W71056 W71076 W21173		1 2 1 1 1 1 30N 1 1 1 1 1 1 1 1 1 1 1 1 1 1 1 1 1 1 1	4 8 4 4 4 2 4 8 8 8 8 4 4 4 4 4 4 4 4 4				For Front Suspension Image refer page 8 image 13 For Rear Suspension Image refer page 8 image 1 Centre mount only Cupped washers only no bushings Suits round bushing type For Front Suspension Image refer page 8 image 13 For Rear Suspension Image refer page 8 or 9 image 12 or 1
F R R L3000 G CHAS3 F F F R R R R R R R R R R R R R R	Shock absorber - upper bushing Sway bar - link inner & outer bushing Syay bar - link washers Spring - eye front bushing Spring - eye front bushing Spring - shackle bushing SF, SG, SH, SJ (DELICA, EXPRESS, STARWAGON) 4W -7/05 4CYL SIS CONTROL BUSHINGS & OTHER Control arm - lower inner front bushing Diff - mount bushing Shock absorber - upper bushing Sway bar - link bushing Sway bar - link washers Shock absorber - lower bushing Spring - eye front bushing Spring - eye front bushing Spring - eye rear bushing Spring - eye rear bushing Spring - shackle bushing WA (DELICA, EXPRESS, STARWAGON) VEHICLE WIT 2006 4CYL Steering - damper bushing Steering - damper bushing Steering - damper bushing Steering - link bushing Leaf Spring Rear Shock absorber - upper bushing Sway bar - link bushing Sway bar - link bushing Steering - damper bushing Steering - damper bushing Sway bar - link bushing	W21172 W21173 KW2 W71600 W71056 W71050 W51602 W93406 W21172 W21172 W21172 W21175 KW2 W71056 W71056 W71057 W31704 W317056 W31704 W317056 W71056		1 2 1 1 1 1 1 1 1 1 1 1 1 1 1 1 1 1 1 1	4 8 4 4 4 2 4 8 8 8 8 4 4 4 4 4 4 4 4 4				For Front Suspension Image refer page 8 image 13 For Rear Suspension Image refer page 8 image 1 Centre mount only Cupped washers only no bushings Suits round bushing type For Front Suspension Image refer page 8 image 13 For Rear Suspension Image refer page 8 or 9 image 12 or 1 Suits models with ECS motorised shocks Suits 2.0 & 2.4L standard & 3.0L long body models Round bushing type
F R R I 3000 5 F F F F F R R R R R R R R R R R R R R	Shock absorber - upper bushing Sway bar - link inner & outer bushing Syring - eye front bushing Spring - eye front bushing Spring - eye front bushing Spring - shackle bushing SF, SG, SH, SJ (DELICA, EXPRESS, STARWAGON) 4V 7/05 4CYL SIS CONTROL BUSHINGS & OTHER Control arm - lower inner front bushing Diff - mount bushing Shock absorber - upper bushing Sway bar - link bushing Sway bar - link washers Shock absorber - lower bushing Spring - eye front bushing Spring - bushing Spring - bushing Spring - bushing Spring - bushing Spring - bushing Spring - bushing Steering - damper bushing Steering - dep rear bushing Sway bar - link bushing Sway bar - link bushing Spring - eye rear bushing	W21172 W21173 KW2 W71600 W71056 W71050 VD VEHICLE W W51602 W93406 W21172 W21172 W21135 KW2 W21172 W211756 W71056 W71056 W71056 W71056 W71056 W71056 W71056 W71056 W71056 W71056 W71056 W71056 W71056 W71056 W71056 W71056 W71076 W21173		1 2 1 1 1 1 30N 1 1 1 1 1 1 1 1 1 1 1 1 1 1 1 1 1 1 1	4 8 4 4 4 2 4 8 8 8 8 4 4 4 4 4 4 4 4 4				For Front Suspension Image refer page 8 image 13 For Rear Suspension Image refer page 8 image 1 Centre mount only Cupped washers only no bushings Suits round bushing type For Front Suspension Image refer page 8 image 13 For Rear Suspension Image refer page 8 or 9 image 12 or 1 Suits models with ECS motorised shocks Suits 2.0 & 2.4L standard & 3.0L long body models Round bushing type Suits 2.4L long body models
F R R L3000 F F F F F F R R R R R R R R R R R R R R	Shock absorber - upper bushing Sway bar - link inner & outer bushing Sway bar - link washers Spring - eye front bushing Spring - eye front bushing Spring - shackle bushing SF, SG, SH, SJ (DELICA, EXPRESS, STARWAGON) 4V -7/05 40YL SIS CONTROL BUSHINGS & OTHER Control arm - lower inner front bushing Diff - mount bushing Shock absorber - upper bushing Sway bar - link bushing Sway bar - link washers Shock absorber - lower bushing Spring - eye front bushing Spring - eye rear bushing Spring - eye rear bushing Spring - eye rear bushing Shock absorber - upper bushing Shock absorber - upper bushing Shock absorber - upper bushing Steering - damper bushing Steering - damper bushing Sway bar - link bushing Shock absorber - upper bushing Steering - damper bushing Sway bar - link bushing Shock absorber - upper bushing Shock absorber - upper bushing Sway bar - link bushing Leaf Spring Rear Spring - eye front bushing Spring - eye rear bushing Shock Absorber - upper bushing Sway bar - link bushing Shock absorber - upper bushing Sway bar - link bushing Sway bar - link bushing Shock absorber - upper bushing Sway bar - link bushing Spring - eye rear bushing	W21172 W21173 KW2 W71600 W71056 W71050 W51602 W93406 W21172 W21172 W21172 W21175 KW2 W71056 W71056 W71057 W31704 W317056 W31704 W317056 W71056		1 2 1 1 1 1 1 1 1 1 1 1 1 1 1 1 1 1 1 1	4 8 4 4 4 2 4 8 8 8 8 4 4 4 4 4 4 4 4 4				For Front Suspension Image refer page 8 image 13 For Rear Suspension Image refer page 8 image 1 Centre mount only Cupped washers only no bushings Suits round bushing type For Front Suspension Image refer page 8 image 13 For Rear Suspension Image refer page 8 or 9 image 12 or 1 Suits models with ECS motorised shocks Suits 2.0 & 2.4L standard & 3.0L long body models Round bushing type Suits 2.4L long body models For Front Suspension Image refer page 8 image 13 For For Suspension Image refer page 8 image 14 Cupped washers only no bushings Suits 2.0 & 2.4L standard & 3.0L long body models For Front Suspension Image refer page 8 image 13 For Fort Suspension Image refer page 8 image 14 Cupped Washers only no bushing type Suits 2.4L long body models For Front Suspension Image refer page 8 image 13
F R R L3000 F F F F F R R R R R R R R R R R R R	Shock absorber - upper bushing Sway bar - link inner & outer bushing Syay bar - link washers Spring - eye front bushing Spring - eye front bushing SF, SG, SH, SJ (DELICA, EXPRESS, STARWAGON) 4W 7/05 4CYL SIS CONTROL BUSHINGS & OTHER Control arm - lower inner front bushing Diff - mount bushing Shock absorber - upper bushing Sway bar - link washers Shock absorber - upper bushing Spring - eye front bushing Spring - eye front bushing Spring - eye rear bushing Spring - shackle bushing Spring - eye rear bushing Spring - shackle bushing Spring - shackle bushing Spring - shackle bushing Spring - shackle bushing Spring - bushing Spring - bushing Steering - damper bushing Steering - damper bushing Steering - damper bushing Steering - damper bushing Steering - link bushing Leaf Spring Rear Spring - eye front bushing Spring - eye front bushing Sway bar - link bushing Leaf Spring Rear Spring - eye front bushing Spring - eye front bushing Sigs CONTROL BUSHINGS & OTHER Shock absorber - upper bushing Sway bar - link bushing Leaf Spring Rear Spring - eye front bushing Spring - eye	W21172 W21173 KW2 W71600 W71056 W71056 W51602 W93406 W21172 W21172 W21172 W21172 W21172 W21175 KW2 W71056 W71056 W71057 W31704 W31704 W317056 W71056 W71056 W31704 W31705 W71056 W71056		1 2 1 1 1 1 1 1 1 1 1 1 1 1 1 1 1 1 1 1	4 8 4 4 4 4 2 4 8 8 8 4 4 4 4 4 4 4 4 4				For Front Suspension Image refer page 8 image 13 For Rear Suspension Image refer page 8 image 1 Centre mount only Cupped washers only no bushings Suits round bushing type For Front Suspension Image refer page 8 image 13 For Rear Suspension Image refer page 8 or 9 image 12 or 1 Suits models with ECS motorised shocks Suits 2.0 & 2.4L standard & 3.0L long body models Round bushing type Suits 2.4L long body models
F F R R R 10/86- CHAS F F F F F R R R R R R R R R R R R R	Shock absorber - upper bushing Sway bar - link inner & outer bushing Syring - eye front bushing Spring - eye front bushing Spring - eye front bushing SF, SG, SH, SJ (DELICA, EXPRESS, STARWAGON) 4V 7/05 4CYL SIS CONTROL BUSHINGS & OTHER Control arm - lower inner front bushing Diff - mount bushing Shock absorber - upper bushing Sway bar - link bushing Sway bar - link washers Shock absorber - upper bushing Spring - eye front bushing Spring - eye rear bushing Spring - eye rear bushing Spring - bushing Sbrock absorber - upper bushing Steering - damper bushing Subock absorber - upper bushing Steering - damper bushing Subock absorber - upper bushing Steering - damper bushing Steering - damper bushing Steering - damper bushing Subock absorber - upper bushing Steering - damper bushing Subock absorber - upper bushing Steering - damper bushing Subock absorber - upper bushing Suboc	W21172 W21173 KW2 W71050 W71056 W71056 W71050 VD VEHICLE W W31602 W21172 W21172 W21175 KW2 W21172 W211756 W71056 W71056 W31704 W31704 W31704 W31704 W31704 W317056 W71056 W71056 W71056		1 2 1 1 1 1 1 1 1 1 1 1 1 1 1	4 8 4 4 4 4 2 4 8 8 8 4 4 4 4 4 4 4 4 4				For Front Suspension Image refer page 8 image 13 For Rear Suspension Image refer page 8 image 1 Centre mount only Cupped washers only no bushings Suits round bushing type For Front Suspension Image refer page 8 image 13 For Rear Suspension Image refer page 8 or 9 image 12 or 1 Suits models with ECS motorised shocks Suits 2.0 & 2.4L standard & 3.0L long body models Round bushing type Suits 2.4L long body models For Front Suspension Image refer page 8 image 13 For For Suspension Image refer page 8 image 13 For Rear Suspension Image refer page 8 or 9 image 12 or 1 Suits models with ECS motorised shocks Suits 2.0 & 2.4L standard & 3.0L long body models For Front Suspension Image refer page 8 image 13
F R R L3000 F F F F F F F F R R R R R R R R R R R R	Shock absorber - upper bushing Sway bar - link inner & outer bushing Sway bar - link washers Spring - eye front bushing Spring - eye front bushing SF, SG, SH, SJ (DELICA, EXPRESS, STARWAGON) 4V -7/05 4CYL SIS CONTROL BUSHINGS & OTHER Control arm - lower inner front bushing Shock absorber - upper bushing Sway bar - link bushing Spring - eye rear bushing Sbock absorber - upper bushing Steering - damper bushing Steering - damper bushing Steering - link bushing Sway bar - link bushing Leaf Spring Rear Spring - eye rear bushing Spring - eye rear bushing Coil Spring Rear Spring - eye rear bushing Spring - eye rear bushing Steering - link bushing Steering - link bushing Steering - damper bushing Steering - eye rear bushing Steering - font bushing Spring - eye rear bushing Coil Spring Rear Spring - eye rear bushing Spring - eye rear bushing Spring - eye rear bushing Steering - link bushing Coil Spring Rear Spring - eye rear bushing Coil Spring Rear Spring - eye rear bushing Steering - link bushing Steering - link bushing Spring - eye rear bushing Spr	W21172 W21173 KW2 W71050 W71056 W71050 VD VEHICLE W W51602 W93406 W21172 W21172 W21172 W21172 W21172 W71056 W71056 W71056 W31704 W31704 W31704 W317056 W71056 W71056 W71056 W71056 W71056 W71056 W71056 W71056 W51602 W61610		1 2 1 1 1 1 1 1 1 1 1 1 1 1 1	4 8 4 4 4 4 4 8 8 8 8 4 4 4 4 4 4 4 4 4				For Front Suspension Image refer page 8 image 13 For Rear Suspension Image refer page 8 image 1 Centre mount only Cupped washers only no bushings Suits round bushing type For Front Suspension Image refer page 8 image 13 For Rear Suspension Image refer page 8 or 9 image 12 or 1 Suits models with ECS motorised shocks Suits 2.0 & 2.4L standard & 3.0L long body models Round bushing type Suits 2.4L long body models For Front Suspension Image refer page 8 image 13 For For Suspension Image refer page 8 image 14 Cupped washers only no bushings Suits 2.0 & 2.4L standard & 3.0L long body models For Front Suspension Image refer page 8 image 13 For Fort Suspension Image refer page 8 image 14 Cupped Washers only no bushing type Suits 2.4L long body models For Front Suspension Image refer page 8 image 13 For Fort Suspension Image refer page 8 image 13
F R R L300 0 10/86- F F F F F F R R R R CHAS F F R R R R R R R CHAS S F F F F F F F F F F F F F F F F F F	Shock absorber - upper bushing Sway bar - link inner & outer bushing Syring - eye front bushing Spring - eye front bushing Spring - eye front bushing SF, SG, SH, SJ (DELICA, EXPRESS, STARWAGON) 4V 7/05 4CYL SIS CONTROL BUSHINGS & OTHER Control arm - lower inner front bushing Diff - mount bushing Shock absorber - upper bushing Sway bar - link bushing Sway bar - link washers Shock absorber - lower bushing Spring - eye front bushing Spring - eye rear bushing Spring - bushing Spring - eye rear bushing Spring - bushing Spring - bushing Steering - damper bushing Subock absorber - upper bushing Steering - damper bushing Subock absorber - upper bushing Steering - damper bushing Steering - damper bushing Steering - damper bushing Subock absorber - upper bushing Steering - demper bushing Subock absorber - upper bushing Steering - demper bushing Subock absorber - upper bushing Su	W21172 W21173 KW2 W71050 W71056 W71050 VD VEHICLE W W51602 W93406 W21172 W21172 W21172 W21172 W71056 W71056 W71056 W31704 W31704 W31704 W31704 W317056 W71056		1 2 1 1 1 1 1 1 1 1 1 1 1 1 1	4 8 4 4 4 4 2 4 8 8 8 4 4 4 4 4 4 4 4 4				For Front Suspension Image refer page 8 image 13 For Rear Suspension Image refer page 8 image 1 Centre mount only Cupped washers only no bushings Suits round bushing type For Front Suspension Image refer page 8 image 13 For Rear Suspension Image refer page 8 or 9 image 12 or 1 Suits models with ECS motorised shocks Suits 2.0 & 2.4L standard & 3.0L long body models Round bushing type Suits 2.4L long body models For Front Suspension Image refer page 8 image 13 For For Suspension Image refer page 8 image 14 Cupped washers only no bushings Suits 2.0 & 2.4L standard & 3.0L long body models For Front Suspension Image refer page 8 image 13 For Fort Suspension Image refer page 8 image 14 Cupped Washers only no bushing type Suits 2.4L long body models For Front Suspension Image refer page 8 image 13 For Fort Suspension Image refer page 8 image 13
F R R I 3000 5 F F F F F F R R R R R R R R R R R R R	Shock absorber - upper bushing Sway bar - link inner & outer bushing Spring - eye front bushing Spring - eye front bushing Spring - shackle bushing SF, SG, SH, SJ (DELICA, EXPRESS, STARWAGON) 4V 7/05 4CYL SIS CONTROL BUSHINGS & OTHER Control arm - lower inner front bushing Diff - mount bushing Shock absorber - upper bushing Sway bar - link washers Shock absorber - lower bushing Spring - eye front bushing Spring - eye front bushing Spring - eye front bushing Spring - eye front bushing Sbrock absorber - upper bushing Spring - eye front bushing Spring - bushing Steering - damper bushing Sway bar - link bushing Steering - damper bushing Steering - damper bushing Steering - damper bushing Sway bar - link bushing Steering - damper bushing Sway bar - link bushing Steering - damper bushing Steering - damper bushing Steering - damper bushing Sway bar - link bushing Spring - eye rear bushing Sist CONTROL BUSHINGS & OTHER Control arm - lower inner rear bushing Control arm - lower inner rear bushing Control arm - upper inner bushing Diff - mount bushing Panhard rod - bushing	W21172 W21173 KW2 W71600 W71056 W71050 VD VEHICLE W W51602 W93406 W21172 W21172 W21172 W21172 W21172 W71056 W71056 W71050 H BONNET W31704 W31704 W31704 W31704 W317056 W71056 W51602 W93406 W81609	Jan-12	1 2 1 1 1 1 1 1 1 1 1 1 1 1 1 1 1 1 1 1	4 8 4 4 4 2 4 8 8 8 8 4 4 4 4 4 4 4 4 4				For Front Suspension Image refer page 8 image 13 For Rear Suspension Image refer page 8 image 1 Centre mount only Cupped washers only no bushings Suits round bushing type For Front Suspension Image refer page 8 image 13 For Rear Suspension Image refer page 8 or 9 image 12 or 1 Suits models with ECS motorised shocks Suits 2.0 & 2.4L standard & 3.0L long body models Round bushing type Suits 2.4L long body models For For Suspension Image refer page 8 image 13 For Rear Suspension Image refer page 8 image 13 For Rear Suspension Image refer page 8 image 14 Suits models with ECS motorised shocks Suits 2.4L standard & 3.0L long body models Round bushing type Suits 2.4L long body models For Front Suspension Image refer page 8 image 13 For Rear Suspension Image refer page 8 image 14 For Rear Suspe
F R R L3000 F F F F F R R R R R R R R R R R R R R R	Shock absorber - upper bushing Sway bar - link inner & outer bushing Syring - eye front bushing Spring - eye front bushing Spring - shackle bushing SF, SG, SH, SJ (DELICA, EXPRESS, STARWAGON) 4V 7/05 4CYL SIS CONTROL BUSHINGS & OTHER Control arm - lower inner front bushing Diff - mount bushing Sway bar - link bushing Sway bar - link washers Shock absorber - upper bushing Syring - eye front bushing Spring - eye front bushing Spring - shackle bushing Spring - shackle bushing Spring - eye front bushing Spring - eye front bushing Spring - shackle bushing Spring - shackle bushing Spring - shackle bushing Spring - bushing Spring - bushing Spring - bushing Spring - bushing Spring - bushing Steering - damper bushing Steering - damper bushing Coll Spring Rear Shock absorber - upper bushing Sway bar - link bushing Levef Spring Rear Spring - eye front bushing Spring - eye front bushing Siste CONTROL BUSHINGS & OTHER Shock absorber - upper bushing Sway bar - link bushing Levef Spring Rear Spring - eye front bushing Spring - eye rear bushing Control arm - lower inner front bushing Control arm - lower inner front bushing Control arm - lower inner front bushing Control arm - lower inner bushing Diff - mount bushing Diff - mount bushing	W21172 W21173 KW2 W71600 W71056 W71056 W71050 W51602 W93406 W21172 W21172 W21172 W21172 W21172 W21175 KW2 W71056 W71056 W71057 H BONNET W31704 W31704 W317056 W71056 W51602 W61610 W52969 W93406	Jan-12	1 2 1 1 1 1 1 1 1 1 1 1 1 1 1	4 8 4 4 4 4 2 4 8 8 8 4 4 4 4 4 4 4 4 4				For Front Suspension Image refer page 8 image 13 For Rear Suspension Image refer page 8 image 1 Centre mount only Cupped washers only no bushings Suits round bushing type For Front Suspension Image refer page 8 image 13 For Rear Suspension Image refer page 8 image 12 or 1 Suits models with ECS motorised shocks Suits 2.4 L standard & 3.0 L long body models Round bushing type Suits 2.4 L long body models For For Suspension Image refer page 8 image 13 For Rear Suspension Image refer page 8 image 13 For Rear Suspension Image refer page 8 image 14 Suits models with ECS motorised shocks Suits 2.4 L standard & 3.0 L long body models Round bushing type Suits 2.4 L standard & 3.0 L long body models For For Suspension Image refer page 8 image 13 For Rear Suspension Image refer page 8 image 14 For

APPLICATION LISTING

	Description	Whiteline Part #	ЕТА	Kits Req	# in Pack	Key Service	Alignment	Veh Kit	Notes
CHAL	JBISHI cont. LENGER PB 4WD								For Front Suspension Image refer page 8 image 13
	ON 4/6CYL ISIS CONTROL BUSHINGS & OTHER								For Rear Suspension Image refer page 8 image 12
F	Control arm - lower inner bushing	W53292		1	4				
F	Control arm - upper inner bushing	W53293		1	4	~			Reuse original shell
F	Shock absorber - lower bushing Shock absorber - upper bushing	W33244 W33245		1	2				Suits original shock only
F	Sway bar - mount bushing 25.4mm	W33241		1					
R	Panhard rod - bushing	W81609		1	4	°			
	FERO NA, NB, NC, ND, NE, NF, NG 5/91 4/6CYL								For Front Suspension Image refer page 8 image 13 For Rear Suspension Image refer page 8 or 9 image 5 or 1
	SIS CONTROL BUSHINGS & OTHER								For Real Suspension image refer page 8 of 9 image 5 of 1
F	Control arm - lower inner front bushing	W51602		1	4	\sim			
F	Control arm - lower inner rear bushing	W51603		1	4	~			
F	Shock absorber - lower bushing Shock absorber - upper bushing	W32051 W21172		1	2				
F	Steering - damper bushing	W31062		1	2				
F	Sway bar - link inner bushing	W21172		1	4	0			Suits V6 & diesel models with intercooler models
F	Sway bar - link inner & outer bushing Sway bar - mount bushing 27mm	W21173 W22116		2	4	0			Suits 4 cyl models without intercooler Suits models with intercooler
	Coil Spring Rear	1122110		<u> </u>	2	11			
R	Panhard rod - complete adjustable assembly	W83024		1	1	-	Х		Heavy duty off - car adjustable - complete assembly with 85mm adjustment
R	Panhard rod - bushing	W81609 W31062		1		~_ ~			
R R	Shock absorber - upper bushing Sway bar - link bushing	W31062 W21135		1	2	0			
R	Sway bar - link washers	KW2		1	8				Cupped washers only no bushings
R	Trailing arm - lower front bushing	W61607		1	4	~			Suits 8/88 - 12/90 models
R	Trailing arm - lower front bushing Trailing arm - lower rear bushing	W61612 W61608		1	4	 _			Suits models 1/91 - 5/91 65mm OD
	Leaf Spring Rear	101000		<u> </u>	-	ý v			
R	Shock absorber - upper bushing	W31062		1	2	-			Excl NA & NB models
R	Spring - eye front bushing	W71600 W71056		1					30mm OD
R	Spring - eye rear bushing Spring - shackle bushing	W71056 W71050		1	4				
R	Sway bar - link bushing	W21135		1	8	0-0			
R	Sway bar - link washers	KW2		1	8				Cupped washers only no bushings
	FERO NH, NJ, NK, NL V00 4/6CYL								For Front Suspension Image refer page 8 image 13 For Rear Suspension Image refer page 8 or 9 image 5 or 1
	SIS CONTROL BUSHINGS & OTHER								Tor real ouspension image relei page o or o image o or r
F	Control arm - lower inner front bushing	W51602		1	4	°			
F	Control arm - lower inner rear bushing	W61610 W52969		1					
F	Control arm - upper inner bushing Diff - mount bushing	W93406	Jan-12						Centre & side mounts
F	Shock absorber - lower bushing	W32051		1	2				
F	Shock absorber - upper bushing	W31704		1					
F	Steering - damper bushing Sway bar - link bushing	W31062 W21173		1	2	0			
F	Sway bar - mount bushing 27mm	W22116		1	2	• •			Suits 2.5, 2.6, 3.0L LWB models to - 6/93
	Coil Spring Rear					1			
R	Panhard rod - complete adjustable assembly Panhard rod - bushing	W83024 W81609		1	1		Х		Heavy duty off - car adjustable - complete assembly with 85mm adjustment
R	Shock absorber - upper bushing	W31704		1		<u> </u>			
R	Sway bar - link bushing	W21135		1	-	\sim			
R	Sway bar - link washers	KW2		1		~			Cupped washers only no bushings
R	Trailing arm - lower front bushing Trailing arm - lower rear bushing	W61612 W61608		1	4				65mm OD - suits models to - 6/93
R	Trailing arm - lower rear bushing	W62144		1	4	0			60mm OD - suits models 7/93 - on
	Leaf Spring Rear								
R	Spring - eye front bushing Spring - eye rear bushing	W71600 W71056		1	4				
R	Spring - eye rear bushing Spring - shackle bushing	W71056 W71050		1					
R	Sway bar - link bushing	W21135		1	8	0-0			
	Sway bar - link washers	KW2		1	8				Cupped washers only no bushings
	FERO NM, NP 1/06 4/6CYL								For Front Suspension Image refer page 8 image 13 For Rear Suspension Image refer page 8 image 2
	SIS CONTROL BUSHINGS & OTHER								
	Vehicle Enhancement Kit	WMIT12	Jan-12		_	~		A	Essential vehicle kit refer items marked "A" for contents
F	Control arm - lower inner front bushing Control arm - lower inner rear bushing	W53472 W53473	Jan-12 Jan-12					A	
F	Control arm - lower inner rear bushing Control arm - upper inner bushing	W53473 W53471	Jan-12 Jan-12					A	
F	Shock absorber - upper bushing	W33341	Jan-12	1	4				
F	Sway bar - link assembly	W23255		1		~			Heavy duty universal ball/ball style link must cut to 80mm
R	Control arm - lower inner bushing Control arm - lower outer bushing	W63421 W63418	Jan-12 Jan-12					A	
R	Control arm - upper inner bushing	W63417	Jan-12	1	4			A	
R	Sway bar - link assembly	W23255		1	2	0		_	Heavy duty universal ball/ball style link must cut to 115mm
R	Toe arm - inner bushing Trailing arm - lower front bushing	W63421 W63419	Jan-12 Jan-12					A	
R	Trailing arm - lower front busning Trailing arm - lower rear bushing	W63419 W63420	Jan-12 Jan-12					A	
MON	TERO NS								For Front Suspension Image refer page 8 image 13
									For Rear Suspension Image refer page 8 image 2
F	SIS CONTROL BUSHINGS & OTHER Shock absorber - upper bushing	W33341	Jan-12	1	4				
R	Control arm - lower inner bushing	W63421	Jan-12	1	4				
R	Control arm - lower outer bushing	W63418	Jan-12			~			
R	Sway bar - link assembly Trailing arm - lower front bushing	W23255 W63419	Jan-12	1		0			Heavy duty universal ball/ball style link must cut to 115mm
			5011-12			1			

	Description	Whiteline Part #	ΕΤΑ	Kits Req	# in Pack	Key Service	Alignment	Veh Kit	Notes
	JBISHI cont. IERO IO ZR QA								For Front Suspension Image refer page 8 image 13
10/01	12/02 4CYL								For Rear Suspension Image refer page 8 image 12
-	SIS CONTROL BUSHINGS & OTHER	W93406	1 12	4		1	1	1	
F	Diff - mount bushing Sway bar - link assembly	W23185	Jan-12	1	2			-	Centre mount only - suits manual transmission Pair - vehicle specific ball/ball style link
MONT	TERO SPORT PA 4WD	1120100			-	• •			For Front Suspension Image refer page 8 image 13
	3/07 6CYL								For Rear Suspension Image refer page 8 image 1
CHAS	SIS CONTROL BUSHINGS & OTHER Control arm - lower inner front bushing	W51602		4	4	0	1	1	
F	Control arm - lower inner front bushing Control arm - lower inner rear bushing	W61610		1	4			-	
F	Control arm - upper inner bushing	W52969		1	4	° °			
F	Diff - mount bushing	W93406	Jan-12	1	2				Centre mount only
R	Panhard rod - bushing	W81609		1	4	0			
R R	Spring - eye rear bushing Spring - eye rear & shackle bushing	W71056 W71056		1	4				Suits models to - 5/00
	TERO SPORT PB 4WD	1050		2	Ŧ	0			For Front Suspension Image refer page 8 image 13
4/07-0	DN 4/6CYL								For Rear Suspension Image refer page 8 image 12
CHAS	SIS CONTROL BUSHINGS & OTHER	14/50000	1			~		-	1
F	Control arm - lower inner bushing Control arm - upper inner bushing	W53292 W53293		1	4			-	Reuse original shell
F	Shock absorber - lower bushing	W33244		1	2	<u> </u>			Suits original shock only
F	Shock absorber - upper bushing	W33245		1	4				
F	Sway bar - mount bushing 25.4mm	W33241		1	2				
R	Panhard rod - bushing	W81609		1	4	°			For Event Quenencies Image refer news Quincus 40
	RO NA, NB, NC, ND, NE, NF, NG 5/91 4/6CYL								For Front Suspension Image refer page 8 image 13 For Rear Suspension Image refer page 8 or 9 image 5 or 1
	SIS CONTROL BUSHINGS & OTHER								
F	Control arm - lower inner front bushing	W51602		1	4	0			
F	Control arm - lower inner rear bushing	W51603		1	4	~		_	
F	Shock absorber - lower bushing Shock absorber - upper bushing	W32051 W21172		1	2			-	
F	Steering - damper bushing	W31062		1	2				
F	Sway bar - link inner bushing	W21172		1	4	00			Suits V6 & diesel models with intercooler models
F	Sway bar - link inner & outer bushing	W21173		2	4	Ô			Suits 4 cyl models without intercooler
F	Sway bar - mount bushing 27mm	W22116		1	2				Suits models with intercooler
R	Coil Spring Rear Panhard rod - complete adjustable assembly	W83024		1	1		Х		Heavy duty off - car adjustable - complete assembly with 85mm adjustment
R	Panhard rod - bushing	W81609		1	4	00	~		
R	Shock absorber - upper bushing	W31062		1	2				
R	Sway bar - link bushing	W21135		1	8	Ô			
R R	Sway bar - link washers	KW2 W61607		1	8 4				Cupped washers only no bushings
R	Trailing arm - lower front bushing Trailing arm - lower front bushing	W61612		1	4				Suits 8/88 - 12/90 models Suits models 1/91 - 5/91
R	Trailing arm - lower rear bushing	W61608		1	4	0-0			65mm OD
	Leaf Spring Rear								
R	Shock absorber - upper bushing	W31062		1	2	•		_	Excl NA & NB models
R R	Spring - eye front bushing Spring - eye rear bushing	W71600 W71056		1	4				30mm OD
R	Spring - shackle bushing	W71050		1	4	õ			
R	Sway bar - link bushing	W21135		1	8	0			
R		KW2		1	8				Cupped washers only no bushings
	RO NH, NJ, NK, NL								For Front Suspension Image refer page 8 image 13
	N00 4/6CYL SIS CONTROL BUSHINGS & OTHER								For Rear Suspension Image refer page 8 or 9 image 5 or 1
F	Control arm - lower inner front bushing	W51602		1	4	°			
F	Control arm - lower inner rear bushing	W61610		1		0			
F	Control arm - upper inner bushing	W52969	100 10	1	4	~			Contro 8 aido mounto
F	Diff - mount bushing Shock absorber - lower bushing	W93406 W32051	Jan-12	3	2			-	Centre & side mounts
F	Shock absorber - upper bushing	W31704		1	4				
F	Steering - damper bushing	W31062		1	2				
F	Sway bar - link bushing	W21173		1	4	°			
F	Sway bar - mount bushing 27mm Coil Spring Rear	W22116		1	2		I	1	Suits 2.5, 2.6, 3.0L LWB models to - 6/93
R	Panhard rod - complete adjustable assembly	W83024		1	1		Х	1	Heavy duty off - car adjustable - complete assembly with 85mm adjustment
R		W81609		1	4	00		1	
R	Shock absorber - upper bushing	W31704		1	4	_			
R	Sway bar - link bushing	W21135		1	8	~~ ~			Quere durachers arburs hush'
R R	Sway bar - link washers Trailing arm - lower front bushing	KW2 W61612		1	8 4			+	Cupped washers only no bushings
R	Trailing arm - lower rear bushing	W61608		1	4				65mm OD - suits models to - 6/93
R		W62144		1	4	ŏ			60mm OD - suits models 7/93 - on
	Leaf Spring Rear					~			
R	Spring - eye front bushing	W71600		1	4			_	
R R	Spring - eye rear bushing Spring - shackle bushing	W71056 W71050		1	4	-		+	
R	Sway bar - link bushing	W21135		1	8	ő			
R	Sway bar - link washers	KW2		1	8				Cupped washers only no bushings
				-	_			_	

APPLICATION LISTING

Activate more grip.						Ħ		
LOC Description	Whiteline	ΕΤΑ	teq	ack	6	nen	It	Notes
Loc Description	Part #		its F	in P	Key Service	Alignment	Veh K	NOLES
			ž	#	Še	AI	Š	
MITSUBISHI cont. PAJERO NM, NP								For Front Suspension Image refer page 8 image 13
5/00-9/06 4/6CYL								For Rear Suspension Image refer page 8 image 2
CHASSIS CONTROL BUSHINGS & OTHER F&R Vehicle Enhancement Kit	WMIT12	Jan-12	1				Α	Essential vehicle kit refer items marked "A" for contents
F Control arm - lower inner front bushing	W53472	Jan-12	1	2	0		Â	
F Control arm - lower inner rear bushing	W53473	Jan-12	1	2	0		Α	
F Control arm - upper inner bushing	W53471	Jan-12	1	4	~ ~		Α	
F Shock absorber - upper bushing F Sway bar - link assembly	W33341 W23255	Jan-12	1	4	~~ ~			Heavy duty universal ball/ball style link must cut to 80mm
R Control arm - lower inner bushing	W63421	Jan-12	1	4	~ ~~~		Α	
R Control arm - lower outer bushing	W63418	Jan-12	1	4			Α	
R Control arm - upper inner bushing	W63417 W23255	Jan-12	1	4	~		Α	l la sur dutum instrumente al la ll'Italia de ll'al annata entre de del Caran
R Sway bar - link assembly R Toe arm - inner bushing	W63421	Jan-12	1	2	0		Α	Heavy duty universal ball/ball style link must cut to 115mm
R Trailing arm - lower front bushing	W63419	Jan-12	1	2			Α	
R Trailing arm - lower rear bushing	W63420	Jan-12	1	2			Α	
PAJERO NS 10/06-ON 4/6CYL								For Front Suspension Image refer page 8 image 13 For Rear Suspension Image refer page 8 image 2
CHASSIS CONTROL BUSHINGS & OTHER								For Real Suspension image refer page 6 image 2
F Shock absorber - upper bushing	W33341	Jan-12	1	4				
R Control arm - lower inner bushing	W63421	Jan-12	1				<u> </u>	
R Control arm - lower outer bushing R Sway bar - link assembly	W63418 W23255	Jan-12	1	4	~~ ~			Heavy duty universal ball/ball style link must cut to 115mm
R Trailing arm - lower front bushing	W63419	Jan-12	1	2			L	
PAJERO IO ŽR QA								For Front Suspension Image refer page 8 image 13
10/01-12/02 4CYL CHASSIS CONTROL BUSHINGS & OTHER								For Rear Suspension Image refer page 8 image 12
F Diff - mount bushing	W93406	Jan-12	1	2				Centre mount only - suits manual transmission
F Sway bar - link assembly	W23185	5011 12	1	2	\sim			Pair - vehicle specific ball/ball style link
SHOGUN NA, NB, NC, ND, NE, NF, NG								For Front Suspension Image refer page 8 image 13
1983-5/91 4/6CYL CHASSIS CONTROL BUSHINGS & OTHER								For Rear Suspension Image refer page 8 or 9 image 5 or 1
F Control arm - lower inner front bushing	W51602		1	4	00		1	
F Control arm - lower inner rear bushing	W51603		1	4	00			
F Shock absorber - lower bushing	W32051		1	2				
F Shock absorber - upper bushing F Steering - damper bushing	W21172 W31062		1	4				
F Sway bar - link inner bushing	W21172		1	4	0			Suits V6 & diesel models with intercooler models
F Sway bar - link inner & outer bushing	W21173		2	4	°			Suits 4 cyl models without intercooler
F Sway bar - mount bushing 27mm	W22116		1	2				Suits models with intercooler
Coil Spring Rear R Panhard rod - complete adjustable assembly	W83024		1	1		х	1	Heavy duty off - car adjustable - complete assembly with 85mm adjustment
R Panhard rod - bushing	W81609		1	4	0			
R Shock absorber - upper bushing	W31062		1	2	•			
R Sway bar - link bushing R Sway bar - link washers	W21135 KW2		1	8 8	0 0			Cupped washers only no bushings
R Trailing arm - lower front bushing	W61607		1	4	00			Suits 8/88 - 12/90 models
R Trailing arm - lower front bushing	W61612		1	4				Suits models 1/91 - 5/91
R Trailing arm - lower rear bushing	W61608		1	4	0			65mm OD
R Shock absorber - upper bushing	W31062		1	2			1	Excl NA & NB models
R Spring - eye front bushing	W71600		1	4	0-0			30mm OD
R Spring - eye rear bushing	W71056				0			
R Spring - shackle bushing R Sway bar - link bushing	W71050 W21135		1					
R Sway bar - link bushing	KW2			8	<u> </u>			Cupped washers only no bushings
SHOGUN NH, NJ, NK, NL								For Front Suspension Image refer page 8 image 13
5/91-4/00 4/6CYL								For Rear Suspension Image refer page 8 or 9 image 5 or 1
CHASSIS CONTROL BUSHINGS & OTHER F Control arm - lower inner front bushing	W51602		1	4	0 0			
F Control arm - lower inner rear bushing	W61610		1		~			
F Control arm - upper inner bushing	W52969		1	4				
F Diff - mount bushing	W93406 W32051	Jan-12	3	2			<u> </u>	Centre & side mounts
F Shock absorber - lower bushing F Shock absorber - upper bushing	W32051 W31704		1	4			-	
F Steering - damper bushing	W31062		1	2				
F Sway bar - link bushing	W21173		1	4	0			
F Sway bar - mount bushing 27mm Coil Spring Rear	W22116		1	2			I	Suits 2.5, 2.6, 3.0L LWB models to - 6/93
R Panhard rod - complete adjustable assembly	W83024		1	1		Х		Heavy duty off - car adjustable - complete assembly with 85mm adjustment
R Panhard rod - bushing	W81609		1		00			
R Shock absorber - upper bushing	W31704		1	4	<u> </u>			
R Sway bar - link bushing R Sway bar - link washers	W21135 KW2		1	8 8				Cupped washers only no bushings
R Trailing arm - lower front bushing	W61612		1	4	0			
R Trailing arm - lower rear bushing	W61608		1	4	0			65mm OD - suits models to - 6/93
R Trailing arm - lower rear bushing Leaf Spring Rear	W62144		1	4	0-0		<u> </u>	60mm OD - suits models 7/93 - on
R Spring - eye front bushing	W71600		1	4	00			
R Spring - eye rear bushing	W71056		1	4	0-0			
R Spring - shackle bushing	W71050		1		<u> </u>			
R Sway bar - link bushing R Sway bar - link washers	W21135 KW2		1	8 8				Cupped washers only no bushings
		1		v	1		·	I

		Whiteline		ġđ	с <mark>к</mark>	đ	ient		
LOC	Description	Part #	ΕΤΑ	its Re	in Pa	Key Service	Alignment	/eh Kit	Notes
MITS	JBISHI cont.			¥	#	Ϋ́	A	>	
	GUN NM, NP								For Front Suspension Image refer page 8 image 13
	N06 4/6CYL SIS CONTROL BUSHINGS & OTHER								For Rear Suspension Image refer page 8 image 2
F&R	Vehicle Enhancement Kit	WMIT12	Jan-12	1				Α	Essential vehicle kit refer items marked "A" for contents
F	Control arm - lower inner front bushing Control arm - lower inner rear bushing	W53472 W53473	Jan-12 Jan-12	1	2			A	
F	Control arm - upper inner bushing	W53473	Jan-12 Jan-12	1	4	0		Â	
F	Shock absorber - upper bushing	W33341	Jan-12	1	4	-			
F	Sway bar - link assembly Control arm - lower inner bushing	W23255 W63421	Jan-12	1	2	~		Α	Heavy duty universal ball/ball style link must cut to 80mm
R	Control arm - lower outer bushing	W63421 W63418	Jan-12 Jan-12	1	4			Ā	
R	Control arm - upper inner bushing	W63417	Jan-12	1	4	-		Α	
R R	Sway bar - link assembly Toe arm - inner bushing	W23255 W63421	Jan-12	1	2	0		A	Heavy duty universal ball/ball style link must cut to 115mm
R	Trailing arm - lower front bushing	W63421 W63419	Jan-12 Jan-12	1	2			Ā	
R	Trailing arm - lower rear bushing	W63420	Jan-12	1	2			Α	
	GUN NS -ON 4/6CYL								For Front Suspension Image refer page 8 image 13 For Rear Suspension Image refer page 8 image 2
	SIS CONTROL BUSHINGS & OTHER								For Rear Suspension image refer page 8 image 2
F	Shock absorber - upper bushing	W33341	Jan-12	1	4				
R	Control arm - lower inner bushing	W63421 W63418	Jan-12	1	4		<u> </u>	<u> </u>	
R R	Control arm - lower outer bushing Sway bar - link assembly	W63418 W23255	Jan-12	1	4		<u> </u>	+	Heavy duty universal ball/ball style link must cut to 115mm
R	Trailing arm - lower front bushing	W63419	Jan-12	1	2			L	
									For Front Suspension Image refer page 8 image 13
	12/02 4CYL SIS CONTROL BUSHINGS & OTHER								For Rear Suspension Image refer page 8 image 12
F	Diff - mount bushing	W93406	Jan-12	1	2	_			Centre mount only - suits manual transmission
F		W23185		1	2	00			Pair - vehicle specific ball/ball style link
NISS/	AN IRA D21 4WD								For Front Suspension Image refer page 8 image 13
1/86-2	2/97 4/6CYL								For Rear Suspension Image refer page 8 image 1
	SIS CONTROL BUSHINGS & OTHER	14/74 0 4 5				0	1	1	
F	Control arm - lower inner front bushing Control arm - lower inner rear bushing	W71645 W81075		1	4				Rearward facing radius/strut rod style bushing - crush tube length - 46mm
F	Control arm - lower inner rear bushing	W81507		1	4	0			Rearward facing radius/strut rod style bushing - crush tube length - 62mm
F	Control arm - upper inner bushing	W51177		1	4	00			
F	Shock absorber - upper bushing Steering - damper bushing	W21172 W31062		1	4				
F	Sway bar - link bushing	W21200		1	8	0			
F	Sway bar - link washers	KW2		1	8				Cupped washers only no bushings
R R	Shock absorber - upper & lower bushing Spring - eye front bushing	W31062 W71646		2	2	00			
R	Spring - eye rear & shackle bushing	W71060		1	8	ő			
R		W71647	Oct-12	2	4	Ô			Suits V6 & Diesel models with crush tube
	IRA D22 4WD 1/05 4/6CYL								For Front Suspension Image refer page 8 image 13 For Rear Suspension Image refer page 8 image 1
	SIS CONTROL BUSHINGS & OTHER								r of fear outperioren integer offer page of integer
F	Control arm/raduis/strut rod kit - all	WNISS12F		1				Α	Essential front vehicle kit refer items marked "A" for contents
F	Control arm/raduis/strut rod kit - all Control arm - lower inner front bushing	WNISS13F W71645		1	4	 o		B A.B	Essential front vehicle kit refer items marked "B" for contents
F	Control arm - lower inner rear bushing	W81075		1		õ			Rearward facing radius/strut rod style bushing - crush tube length - 46mm
F	Control arm - lower inner rear bushing	W81507		1	4	Î		В	Rearward facing radius/strut rod style bushing - crush tube length - 62mm
F	Control arm - upper inner bushing Sway bar - link bushing	W53468 W21200	Jan-12	1	4		┣──	A,B	
F	Sway bar - link washers	KW2		1	8			L	Cupped washers only no bushings
R	Shock absorber - upper & lower bushing	W31062		2	2			_	
R R	Spring kit - all Spring kit - all	WNISS15R WNISS16R	Oct-12	1				C D	Essential rear vehicle kit refer items marked "C" for contents Essential rear vehicle kit suits V6 & Diesel models refer items marked "D" for contents
R	Spring - eye front bushing	W71646	001-12	1	4		<u> </u>	C,D	contents
R	Spring - eye rear & shackle bushing	W71060		1	8	00		C	
R		W71647	Oct-12	2	4	Ô		D	Suits V6 & Diesel models with crush tube
	RA D40 4WD -ON 4/6CYL								For Front Suspension Image refer page 8 image 13 For Rear Suspension Image refer page 8 image 1
	SIS CONTROL BUSHINGS & OTHER			_				_	
F	Control Arm kit - all	WNISS14FX W53272		1	4		<u> </u>	Α	Essential front vehicle kit refer items marked "A" for contents
F	Control arm - lower inner bushing Control arm - lower inner bushing (caster correction)	W53272 W53273		1		00	х	Α	Standard replacement Adds +/- 0.5° caster
F	Control arm - upper inner bushing	W53274		1	4			A	
нц	Shock absorber - to control arm bushing	W33324		1	4	0		Α	Control arm outer
F	Sway bar - mount bushing 34mm Shock absorber - lower bushing	W23323 W33325		1	2		<u> </u>	+	
R	Shock absorber - upper bushing	W33326		1	4				
R	Spring kit - all	WNISS14R		1	,	~		В	Essential rear vehicle kit refer items marked "B" for contents
R R	Spring - eye front bushing Spring - eye rear bushing	W73250 W73251		1	4			B	-
R	Spring - shackle bushing	W73252		1	4			B	

							ц		
LOC	Description	Whiteline	ETA	Req	Pack	ice	Alignmeni	Kit	Notes
	·	Part #		lits	in	Key Service	vlign	/eh I	
NISSA	N cont.			<u>×</u>	#	x m	٩	~	
	FINDER WD21								For Front Suspension Image refer page 8 image 13
	/95 4/6CYL SIS CONTROL BUSHINGS & OTHER								For Rear Suspension Image refer page 8 image 12
	Control arm - lower inner front bushing	W71645		1	4	~			
F	Control arm - lower inner rear bushing	W81075		1	4				Rearward facing radius/strut rod style bushing - crush tube length - 46mm
F	Control arm - lower inner rear bushing Control arm - upper inner bushing	W81507 W51177		1	4	°			Rearward facing radius/strut rod style bushing - crush tube length - 62mm
F	Shock absorber - upper bushing	W21172		1	4	~ ~~			
F	Steering - damper bushing	W31062		1	2	-			
F	Sway bar - link bushing	W21200		1	8	~			Oursed weekses and use bushings
F	Sway bar - link washers Shock absorber - upper & lower bushing	KW2 W31062		1	8				Cupped washers only no bushings
R	Sway bar - link bushing	W21200		1	8	00			
R	Sway bar - link washers	KW2		1	8				Cupped washers only no bushings
	Trailing arm - upper & lower bushing	W63351		2	8				Non shelled bushing design
	Trailing arm - upper & lower bushing FINDER R50 WAGON 4WD	W61705A		2	4	00			Shell bushing design For Front Suspension Image refer page 9 image 16
5/95-9	9 4/6CYL								For Rear Suspension Image refer page 8 image 12
	SIS CONTROL BUSHINGS & OTHER	KOLIII			-		V	-	
F	Camber adj bolt kit - 14mm Control arm - lower inner rear bushing	KCA414 W53277		1	2	~~ ~	Х		Adds +/- 1.5° camber Standard replacement
F	Control arm - lower inner rear bushing (caster	W53277		1	4		х		Adds +0.5° caster
	correction)					~	^		
F	Sway bar - link assembly Panhard rod - bushing	W23255 W83395	Jan-12	1	2				Heavy duty universal ball/ball style link must cut to 190mm
	Sway bar - link bushing	W83395 W21200	Jan-12	1	8				
R	Sway bar - link washers	KW2		1	8				Cupped washers only no bushings
	Trailing arm - upper & lower bushing	W63351		2	8				Non shelled bushing design
	Trailing arm - upper & lower bushing FINDER R51 WAGON 4WD	W61705A		2	4	0			Shell bushing design For Front Suspension Image refer page 8 image 13
	ON 4/6CYL								For Rear Suspension Image refer page 8 image 2
	SIS CONTROL BUSHINGS & OTHER							1	
F	Control arm - lower inner bushing	W53272 W53273		1	4	00	х		Standard replacement
F	Control arm - lower inner bushing (caster correction) Control arm - upper inner bushing	W53273 W53274		1	4	0	^		Adds +/- 0.5° caster
F	Sway bar - link assembly	W23255		1	2	00			Heavy duty universal ball/ball style link must cut to 80mm
F	Sway bar - mount bushing 34mm	W23323		1	2	•			
R R	Control arm - lower front inner & outer bushing Control arm - lower rear inner & outer bushing	W63218 W63405	Mar-13	1	4	°			Toe arm
	Control arm - upper inner bushing	W63219	10101-13	1	8	õ			
	OL G60, 61								For Front Suspension Image refer page 8 image 1
	32 6CYL SIS CONTROL BUSHINGS & OTHER								For Rear Suspension Image refer page 8 image 1
	Shock absorber - upper & lower bushing	W21064	1	1	8				Suits models to - 1/77
F	Shock absorber - upper & lower bushing	W31207		1	8				Suits models 2/77 - on
F	Spring - eye rear bushing	W71101		1	4	~			
F	Steering - damper bushing Sway bar - link bushing	W31062 W21064		1	2				
F	Sway bar - link washers	KW2		1	8	~ ~~			Cupped washers only no bushings
R	Shock absorber - upper & lower bushing	W31207		1	8	~			
R	Spring - eye front bushing Sway bar - link bushing	W71101 W21064		1	4	0			Suits 60 series models
	Sway bar - link busning Sway bar - link washers	KW2			8				Suits 60 series models - Suits 60 series models - cupped washers only no bushings
PATR	OL MQ (ROUND HEADLIGHTS)	-							For Front Suspension Image refer page 8 image 1
	0/83 6CYL								For Rear Suspension Image refer page 8 image 1
	SIS CONTROL BUSHINGS & OTHER Shock absorber - upper & lower bushing	W31207		1	8				
F	Spring - eye rear bushing	W71101		1	4	00			
F	Steering - damper bushing	W31062		1	2				
F	Sway bar - link bushing	W21064		1	8	00			Cupped washers only no husbings
	Sway bar - link washers Shock absorber - lower bushing	KW2 W21172		1	8				Cupped washers only no bushings
R	Shock absorber - upper bushing	W31469		1	4				
	Spring - eye front bushing	W71101		1	4	°			
	OL MK (RECTANGLE HEADLIGHTS) 10/87 6CYL								For Front Suspension Image refer page 8 image 1 For Rear Suspension Image refer page 8 image 1
	SIS CONTROL BUSHINGS & OTHER								
F	Shock absorber - upper & lower bushing	W31207		1	8	_			
F	Spring - eye front bushing	W71506		2	4				Suits models with non greasable shackle
F	Spring - eye rear bushing Spring - shackle bushing	W71101 W71506		1	4			<u> </u>	Suits models with non greasable shackle
F	Steering - damper bushing	W31062		2	2				Touris mouchs with non greasable shackie
F	Sway bar - link bushing	W21064		1	8	0			
F	Sway bar - link washers	KW2		1	8				Cupped washers only no bushings
R R	Shock absorber - lower bushing	W21172 W31469		1	4				
	Shock absorber - upper bushing Spring - eye front bushing	W31469 W71101		1	4				
<u> </u>									l

LOC	Description	Whiteline Part #	ETA	Kits Req	# in Pack	Key Service	Alignment	Veh Kit	Notes
	AN cont.								
	OL GQ Y60 CAB CHASSIS (SAFARI) LEAF SPRING FR	ONT & REAR							For Front Suspension Image refer page 8 image 1
	-10/97 6CYL								For Rear Suspension Image refer page 8 image 1
	SIS CONTROL BUSHINGS & OTHER	14/24702		1	4			1	
F	Shock absorber - lower bushing Shock absorber - upper bushing	W21793 W21172		1	4				
F	Spring - eye front/rear & shackle bushing	W71708		1	4	0			
F	Steering - damper bushing	W31469		1	4	<u> </u>	-		
F	Sway bar - link bushing	W21200		1	8	0			
F	Sway bar - link washers	KW2		1	8	• •			Cupped washers only no bushings
F	Sway bar - mount bushing 18mm	W23386		1	2				
R	Shock absorber - lower bushing	W21172		1	4				
R	Shock absorber - upper bushing	W21793		1	4				
R	Spring - eye front/rear & shackle bushing	W71042		1	12	Ô			
R	Sway bar - link bushing	W21014		1	8	Ô			
	Sway bar - mount bushing 17mm	W21228		1	2				
	COL GQ Y60 WAGON, SWB & CAB CHASSIS (SAFARI)	COIL SPRING I	FRONT 8	RE	AR				For Front Suspension Image refer page 9 image 5
T1/87	-10/97 6CYL SSIS CONTROL BUSHINGS & OTHER								For Rear Suspension Image refer page 8 image 12
	Vehicle Enhancement Kit	WNISS1X		1	1				Essential vehicle kit refer items marked "A" for contents
F/K	Leading arm - front/centre to diff bushing	W81428		1	4	0		~	Standard replacement
	Leading arm - front/centre to diff bushing (caster								
F	Leading arm - front/centre to diff bushing (caster	W81730		1	4	~	Х	Α	2º caster adjustment - heavily voided provides greater articulation
F	correction)	W81730E		1	4		Х		2º caster adjustment - non voided design economy option
F	Leading arm - front/centre to diff bushing (caster correction)	W81730X		1	4		Х		2.5° caster adjustment - non voided
F	Leading arm - to chassis bushing	W81429		1	4	~~ ~		Α	
F	Panhard rod - complete adjustable assembly	KPR004		1	1		Х		Heavy duty off - car adjustable - complete assembly with 85mm adjustment
F	Panhard rod - complete adjustable assembly	W83097A		1	1	-	Х		LHD only - heavy duty off-car adjustable - complete assembly with 85mm adjustment
F	Panhard rod - bushing	W81430		1	2	0		Α	
F	Shock absorber - upper & lower bushing	W21793		2	4			Α	
F	Steering - damper bushing	W21172 W23254		1	4	~			Deie wehiele en eiffe hell isist levres hvehien verse stale liel.
F	Sway bar - link assembly Sway bar - link assembly 50mm lift heavy duty adj steel			1		~			Pair - vehicle specific ball joint lower, bushing upper style link
F	ball Sway bar - link assembly 300mm lift heavy duty adj steel Sway bar - link assembly 100mm lift heavy duty adj	KLC113	Oct-12	1	2	~			Adjustable extra heavy duty
F	steel ball	KLC114	Oct-12	1	2	~			Adjustable extra heavy duty
F	Sway bar - link bushing	W21173		1	4	~~ ~		Α	
F	Sway bar - mount bushing 18mm	W23386 KPR005		1	2		v		Lanux duty off and adjustable complete events in the Officer adjust (
R R	Panhard rod - complete adjustable assembly	W81438		1	1	0	Х	<u> </u>	Heavy duty off - car adjustable - complete assembly with 85mm adjustment
R	Panhard rod - bushing Panhard rod - bushing	W81438 W81430		1	2			Α	Suits models to - 89 - 1 x straight bushing , 1 x tapered bushing Suits models 1990 - on - 2 x straight bushings
R	Sway bar - link assembly	W01430 W23254		1	2			^	Pair - vehicle specific ball joint lower, bushing upper style link
R	Sway bar - link assembly 50mm lift heavy duty adj steel ball	KLC113	Oct-12	1	2				Adjustable extra heavy duty
R	Sway bar - link assembly 100mm lift heavy duty adj	KLC114	Oct-12	1	2	~			Adjustable extra heavy duty
R	steel ball Sway bar - link bushing	W21173	Oct-12	1	4	0		Α	
R	Sway bar - link bashing	KW2		1	8				Suits pick up - cupped washers only no bushings
R	Sway bar - mount bushing 17mm	W21228		1	2			1	
R	Sway bar - mount bushing 18mm	W23386		1	2			1	
R	Trailing arm - complete lower arm assembly	W63044		1	2			1	Complete new heavy duty arms & bushings installed - easy installation
R	Trailing arm - lower bushing	W63351		1	8	0		Α	Non shelled bushing design
R	Trailing arm - lower bushing	W61705A		1	4	0			Shell bushing design
R	Trailing arm - complete upper arm assembly (pinion angle correction)	KTA106		1	2		х		Complete arms with 50mm adjustment - on-car adjustable for pinion angle
R	Trailing arm - upper bushing	W63351		1	8	00		Α	Non shelled bushing design
R	Trailing arm - upper bushing	W61705A		1	4	0			Shell bushing design
	pr				•	. ÷			

	Description	Whiteline Part #	ΕΤΑ	Kits Req	# in Pack	Key Service	Alignment	Veh Kit	Notes
PATR 10/97-	N cont. DL GU Y61 WAGON & CAB CHASSIS (SAFARI) 2010 4/6CYL								For Front Suspension Image refer page 9 image 5 For Rear Suspension Image refer page 8 or 9 image 12 or 1
	SIS CONTROL BUSHINGS & OTHER Vehicle Enhancement Kit	WNISS1X		1	1			Α	Essential vehicle kit coil spring to- 2/00 refer items marked "A" for contents
F	Leading arm - front/centre to diff bushing	W81428		1	4	0-0			Standard replacement
F	Leading arm - front/centre to diff bushing (caster	W81730		1	4	Ô	х	Α	2º caster adjustment - heavily voided provides greater articulation
F	correction) Leading arm - front/centre to diff bushing (caster correction)	W81730E		1	4		х		2° caster adjustment - non voided design economy option
F	Leading arm - front/centre to diff bushing (caster	W81730X		1	4		х		2.5° caster adjustment - non voided
F	correction) Leading arm - to chassis bushing	W81429		1	4	~~ ~	~	٨	
F	Panhard rod - complete adjustable assembly	KPR004		1	1		х	~	Suits models to - 2/00 and all cab chassis models - heavy duty for raised suspension - adjustable off car
F	Panhard rod - complete adjustable assembly	W83097A		1	1		х		LHD only to - 2/00 - bushing both ends - h/d off-car adj - 85mm adj complete assembly
F	Panhard rod - complete adjustable assembly	KPR028		1	1		х		Suits models 2/00 - on excl cab chassis models - h/d for raised suspension - reuse OE spherical joint
F	Panhard rod - complete adjustable assembly	KPR028X		1	1		х		Suits models 2/00 - on excl cab chassis models - h/d for raised suspension - includes new spherical joint
F	Panhard rod - complete adjustable assembly	KPR038X	Mar-13	1	1		х		LHD only 2/00 - on excl cab chassis models - h/d for raised suspension - includes new spherical joint
F	Panhard rod - bushing	W81430		1	2	0		Α	Suits models to - 2/00 - with bushing both ends & all cab chassis models
F	Panhard rod - to chassis bearing	W83098		1	1				Suits models 2/00 - on - excl all cab chassis - spherical joint chassis end only
F	Panhard rod - to diff bushing	W83386		1	1	00			Suits models 2/00 - on - excl all cab chassis - diff end bushing only
F	Shock absorber - upper & lower bushing	W21793		2	4			Α	
F	Steering - damper bushing Sway bar - link assembly 50mm lift heavy duty adj steel	W21172		1	4	• •			
F	ball	KLC115	Oct-12	1	2	~			Adjustable extra heavy duty
F	Sway bar - link assembly 100mm lift heavy duty adj steel ball	KLC116	Oct-12	1	2	 o			Adjustable extra heavy duty
F	Sway bar - link bushing	W21173		1	4	0		Α	
F	Sway bar - mount bushing 18mm	W21086 W21063		1	2				Suits models to 8/01-on - use with mounting bracket below
F	Sway bar - mount bushing 20mm Sway bar - mount bushing 20mm	W23382		1	2				Suits models to-8/01-on - use with mounting bracket below Suits models 9/01-on - with ribbed bracket
F	Sway bar - mount bushing 22mm	W21047		1	2				Suits models to-8/01-on - use with mounting bracket below
F	Sway bar - mount bushing 23mm	W21175		1	2				Suits models to-8/01-on - use with mounting bracket below
F	Sway bar - mount bushing 24mm	W21058 W21301		1	2				Suits models to-8/01-on - use with mounting bracket below
F	Sway bar - mount bracket Coil Spring Rear	WZ 1301			2				Universal sway bar mount bracket - 65mm centre to centre
R	Panhard rod - complete adjustable assembly	KPR005		1	1		х		Suits models to - 2/00 - heavy duty off - car adjustable - complete assembly with 85mm adjustment
R	Panhard rod - complete adjustable assembly	KPR029		1	1		х		Suits models 2/00 - on -heavy duty off - car adjustable - complete assembly with 85mm adjustment
R R	Panhard rod - complete adjustable assembly	KPR029X W81430		1	1 2		Х	A	Suits models 2/00 - on incl new spherical bearing - h/d off-car adj -85mm adj complete assembly
	Panhard rod - bushing							~	Suits models to - 2/00 - with bushing both ends
R	Panhard rod - to chassis bearing	W83098		1	1	~ ~			Suits models 2/00 - on - excl all cab chassis - spherical joint chassis end only
R	Panhard rod - to diff bushing	W83386		1	1	00			Suits models 2/00 - on - excl all cab chassis - diff end bushing only
R	Sway bar - link assembly	W23445		1	2	0			Pair - vehicle specific LHS ball/ball link - 240mm, RHS ball/bushing link - 163mm
	Sway bar - link assembly suit 50mm lift	KLC22			2				Pair - suits 50mm raised vehicles - incl bushings & bolts
R	Sway bar - link assembly suit 100mm lift Sway bar - link assembly 50mm lift heavy duty adj steel	KLC21		1		-			Pair - suits 100mm raised vehicles - incl bushings & bolts
R	ball Sway bar - link assembly 100mm lift heavy duty adj	KLC160		1					Adjustable extra heavy duty
R	steel ball	KLC161		1	2	~ ~			Adjustable extra heavy duty
R R	Sway bar - link bushing	W21200 KW2		1	8 8			Α	Suits pickup
R	Sway bar - link washers Sway bar - mount bushing 17mm	W21228		1	8			-	Suits pickup - cupped washers only no bushings
R	Sway bar - mount bushing 18mm	W23386		1	2				
R	Trailing arm - complete lower arm assembly	W63044		1	2	-			Complete new heavy duty arms & bushings installed - easy installation
R R	Trailing arm - lower bushing Trailing arm - lower bushing	W63351 W61705A		2	8 4			Α	Non shelled bushing design Shell bushing design
R	Trailing arm - complete upper arm assembly (pinion			1			х		Complete arms with 50mm adjustment - on-car adjustable for pinion angle
	angle correction)	KTA106				~	^		
	Trailing arm - upper bushing Trailing arm - upper bushing	W63351 W61705A		1	8 4			Α	Non shelled bushing design Shell bushing design
	Leaf Spring Rear								
	Shock absorber - lower bushing	W21172		1	4				
	Shock absorber - upper bushing Spring - eye front/rear & shackle bushing	W21793 W71042		1		 o			
PICKL	P 720 4WD 2/85 4CYL				12	<u> </u>			For Front Suspension Image refer page 8 image 13 For Rear Suspension Image refer page 8 image 1
	SIS CONTROL BUSHINGS & OTHER								
F	Control arm - lower inner rear bushing	W81075		1	4	0			Rearward facing radius/strut rod style bushing - crush tube length - 46mm
	Control arm - lower inner rear bushing Control arm - upper inner bushing	W81507 W51177		1					Rearward facing radius/strut rod style bushing - crush tube length - 62mm
	Shock absorber - upper bushing	W51177 W21172		1		<u> </u>			
F	Steering - damper bushing	W31062		1	2			L	Suits models 4/83 - on
F	Sway bar - link bushing	W21064		1		0			
	Sway bar - link washers	KW2		1				-	Cupped washers only no bushings
	Shock absorber - lower bushing Shock absorber - upper bushing	W21172 W31062		1	4				
	contraction appointationing				. ~				

	Description	Whiteline Part #	ETA	Kits Req	# in Pack	Key Service	Alignment	Veh Kit	Notes
	AN cont. ANO I WD21								For Front Suspension Image refer page 8 image 13
	3/95 4/6CYL SIS CONTROL BUSHINGS & OTHER								For Rear Suspension Image refer page 8 image 12
F	Control arm - lower inner bushing	W71645		1	4	0			
F	Control arm - lower inner rear bushing	W81075		1	4	~			Rearward facing radius/strut rod style bushing - crush tube length - 46mm
F	Control arm - lower inner rear bushing Control arm - upper inner bushing	W81507 W51177		1	4				Rearward facing radius/strut rod style bushing - crush tube length - 62mm
F	Shock absorber - upper bushing	W21172		1	4	~ ~~~			
F	Steering - damper bushing	W31062 W21200		1	2	~			
F	Sway bar - link bushing Sway bar - link washers	KW2		1	8 8				Cupped washers only no bushings
R	Shock absorber - upper & lower bushing	W31062		2	2				
R	Sway bar - link bushing Sway bar - link washers	W21200 KW2		1	8	0 0			Cupped washers only no bushings
R	Trailing arm - upper & lower bushing	W63351		2	8	~~~ ~			Non shelled bushing design
	Trailing arm - upper & lower bushing ANO II R20	W61705A		2	4	0			Shell bushing design For Front Suspension Image refer page 8 image 13
	ANO 11 R20 5/00 4CYL								For Rear Suspension Image refer page 8 image 13
	SIS CONTROL BUSHINGS & OTHER							1	
F	Camber adj bolt kit - 14mm Control arm - lower inner rear bushing	KCA414 W53277		1	2	~~ ~	Х		Adds +/- 1.5° camber Standard replacement
F	Control arm - lower inner rear bushing (caster	W53278		1	4	• •	х		Adds +0.5° caster
F	correction) Sway bar - link assembly	W23255		1	2	0	~		Heavy duty universal ball/ball style link must cut to 190mm
R	Panhard rod - bushing	W83395	Jan-12	1	2				
R	Sway bar - link bushing	W21200		1	8	~			
R	Sway bar - link washers Trailing arm - upper & lower bushing	KW2 W63351		1	8 8				Cupped washers only no bushings Non shelled bushing design
R	Trailing arm - upper & lower bushing	W61705A		2	4	ŏ			Shell bushing design
	AIL T30 WAGON •9/07 4CYL								For Front Suspension Image refer page 9 image 16
	SIS CONTROL BUSHINGS & OTHER								For Rear Suspension Image refer page 9 image 17
	Sway bar - link assembly	W23180		1	2	0			Heavy duty universal ball/ball style link must cut to 120mm
OPEL MON	FEREY UBS25, 26, 69, 73								For Front Suspension Image refer page 8 image 13
1994-	02-9/04 4/6CYL								For Rear Suspension Image refer page 8 or 9 image 12 or 1
CHAS F	SIS CONTROL BUSHINGS & OTHER	W53446		1	4				
F	Control arm - lower inner rear bushing Control arm - upper inner bushing	W53446 W52811		1	4				
F	Shock absorber - upper bushing	W31487		1	4				Suits models to - 11/01
F	Shock absorber - upper bushing Sway bar - link assembly	W21172 W23180		1	4	0			Suits models 12/01 - on Heavy duty universal ball/ball style link must cut to 150mm
R	Sway bar - link assembly	W23180		1	2	~ ~~~~~~~~~~~~~~~~~~~~~~~~~~~~~~~~~~~			Heavy duty universal ball/ball style link must cut to 210mm
SUBA									
	[•] (<mark>SUBARU 284)</mark> 6/94 4CYL								For Front Suspension Image refer page 8 image 9 For Rear Suspension Image refer page 9 image 17
	SIS CONTROL BUSHINGS & OTHER		-					-	
F	Sway bar - to radius/strut rod bushing	W22947		1	2	~~ ~			17mm ID
		W22947 W12249 W0404-19		1 1 1	2 2 2				17mm ID Suits OE bushing without flanges
F F F	Sway bar - to radius/strut rod bushing Steering - rack & pinion mount bushing Sway bar - mount bushing 19mm Sway bar - mount bushing 20mm	W12249 W0404-19 W0404-20		1	2 2 2	• ••• •			Suits OE bushing without flanges Suits OE bushing without flanges
F F F F	Sway bar - to radius/strut rod bushing Steering - rack & pinion mount bushing Sway bar - mount bushing 19mm Sway bar - mount bushing 20mm Sway bar - mount bushing 22mm	W12249 W0404-19 W0404-20 W22948		1 1 1	2 2 2 2	••••••••••••••••••••••••••••••••••••••			Suits OE bushing without flanges Suits OE bushing without flanges Suits OE bushing with flanges
F F F	Sway bar - to radius/strut rod bushing Steering - rack & pinion mount bushing Sway bar - mount bushing 19mm Sway bar - mount bushing 20mm	W12249 W0404-19 W0404-20		1	2 2 2 2	0			Suits OE bushing without flanges Suits OE bushing without flanges
F F F F F	Sway bar - to radius/strut rod bushing Steering - rack & pinion mount bushing Sway bar - mount bushing 19mm Sway bar - mount bushing 20mm Sway bar - mount bushing 22mm Sway bar - mount bushing 24mm STER SF MY98-02 INCL TURBO	W12249 W0404-19 W0404-20 W22948 W0404-22		1 1 1	2 2 2 2 2 2				Suits OE bushing without flanges Suits OE bushing without flanges Suits OE bushing without flanges Suits OE bushing without flanges Suits OE bushing without flanges For Front Suspension Image refer page 9 image 16
F F F F F F 8/97-8	Sway bar - to radius/strut rod bushing Steering - rack & pinion mount bushing Sway bar - mount bushing 19mm Sway bar - mount bushing 20mm Sway bar - mount bushing 22mm Sway bar - mount bushing 22mm Sway bar - mount bushing 24mm	W12249 W0404-19 W0404-20 W22948 W0404-22		1 1 1	2 2 2 2 2 2				Suits OE bushing without flanges Suits OE bushing without flanges Suits OE bushing with flanges Suits OE bushing without flanges Suits OE bushing without flanges
F F F F F F ORE 8/97-8 CHAS F	Sway bar - to radius/strut rod bushing Steering - rack & pinion mount bushing Sway bar - mount bushing 19mm Sway bar - mount bushing 20mm Sway bar - mount bushing 22mm Sway bar - mount bushing 22mm Sway bar - mount bushing 24mm STER SF MY98-02 INCL TURBO /02 4CYL SIS CONTROL BUSHINGS & OTHER Control arm - lower inner front bushing	W12249 W0404-19 W0404-20 W22948 W0404-22 W0404-24 W0404-24 W51709		1 1 1 1 1	2 2 2 2 2 2 2 2 2	· · · · · · · · · · · · · · · · · · ·			Suits OE bushing without flanges Suits OE bushing without flanges Suits OE bushing without flanges Suits OE bushing without flanges Suits OE bushing without flanges For Front Suspension Image refer page 9 image 16 For Rear Suspension Image refer page 9 image 17
F F F F F F ORE 8/97-8 CHAS F F	Sway bar - to radius/strut rod bushing Steering - rack & pinion mount bushing Sway bar - mount bushing 19mm Sway bar - mount bushing 20mm Sway bar - mount bushing 22mm Sway bar - mount bushing 22mm Sway bar - mount bushing 24mm STER SF MY98-02 INCL TURBO /02 4CYL SIS CONTROL BUSHINGS & OTHER Control arm - lower inner front bushing Control arm - lower inner rear bushing	W12249 W0404-19 W0404-20 W22948 W0404-22 W0404-22 W0404-24 W0404-24 W51709 W51710		1 1 1 1 1 1	2 2 2 2 2 2 2 2 2 2 2 2 2 2 2				Suits OE bushing without flanges Suits OE bushing without flanges Suits OE bushing with flanges Suits OE bushing without flanges Suits OE bushing without flanges For Front Suspension Image refer page 9 image 16 For Rear Suspension Image refer page 9 image 17 Standard replacement
F F F F F F F S (97-6 S F F F F F F	Sway bar - to radius/strut rod bushing Steering - rack & pinion mount bushing Sway bar - mount bushing 19mm Sway bar - mount bushing 20mm Sway bar - mount bushing 22mm Sway bar - mount bushing 24mm STER SF MY98-02 INCL TURBO J02 4CYL SIS CONTROL BUSHINGS & OTHER Control arm - lower inner front bushing Control arm - lower inner rear bushing Control arm - lower inner rear bushing (caster correction)	W12249 W0404-19 W0404-20 W22948 W0404-22 W0404-24 W0404-24 W51709 W51710 KCA375		1 1 1 1 1 1 1	2 2 2 2 2 2 2 2 2 2 2 2 2 2 2 2 2	· · · · · · · · · · · · · · · · · · ·	X		Suits OE bushing without flanges For Front Suspension Image refer page 9 image 16 For Rear Suspension Image refer page 9 image 17 Standard replacement Suits OE housing adds +/- 0.5° caster
F F F F F F F S (P) 7-5 F F F F F F F	Sway bar - to radius/strut rod bushing Steering - rack & pinion mount bushing Sway bar - mount bushing 19mm Sway bar - mount bushing 20mm Sway bar - mount bushing 22mm Sway bar - mount bushing 24mm STER SF My98-02 INCL TURBO /024 CYL SIS CONTROL BUSHINGS & OTHER Control arm - lower inner front bushing Control arm - lower inner rear bushing Control arm - lower inner rear bushing Control arm - lower inner rear bushing (caster correction) Steering - rack & pinion mount bushing	W12249 W0404-19 W0404-20 W0404-22 W0404-22 W0404-24 W0404-24 W051709 W51710 KCA375 KSR200		1 1 1 1 1 1 1 1 1 1 1 1	2 2 2 2 2 2 2 2 2 2 2 2 2 2 2 2 2 2 2		X		Suits OE bushing without flanges For Front Suspension Image refer page 9 image 16 For Rear Suspension Image refer page 9 image 17 Standard replacement Suits OE housing adds +/- 0.5° caster 25mm wide bracket passenger side
F F F F F F F S/97-8 F F F F F F F F F	Sway bar - to radius/strut rod bushing Steering - rack & pinion mount bushing Sway bar - mount bushing 19mm Sway bar - mount bushing 20mm Sway bar - mount bushing 22mm Ster SF MY98-02 INCL TURBO //02 4CYL SIS CONTROL BUSHINGS & OTHER Control arm - lower inner front bushing Control arm - lower inner rear bushing Control arm - lower inner rear bushing (caster correction) Steering - rack & pinion mount bushing Steering - rack & pinion mount bushing	W12249 W0404-19 W22948 W0404-22 W0404-22 W0404-24 W51709 W51710 KCA375 KSR200 KSR202		1 1 1 1 1 1 1 1 1 1 1 1 1	2 2 2 2 2 2 2 2 2 2 2 2 2 2 2 2 2 2 2	· · · · · · · · · · · · · · · · · · ·			Suits OE bushing without flanges For Front Suspension Image refer page 9 image 16 For Rear Suspension Image refer page 9 image 17 Standard replacement Suits OE housing adds +/- 0.5° caster 25mm wide bracket passenger side 30mm wide bracket passenger side
F F F F F F S S 97-8 F F F F F F F F F F F	Sway bar - to radius/strut rod bushing Steering - rack & pinion mount bushing Sway bar - mount bushing 19mm Sway bar - mount bushing 20mm Sway bar - mount bushing 22mm Sway bar - mount bushing 22mm Sway bar - mount bushing 24mm STER SF MY98-02 INCL TURBO //24 CYL SIS CONTROL BUSHINGS & OTHER Control arm - lower inner front bushing Control arm - lower inner rear bushing Steering - rack & pinion mount bushing Stering - rack & pinion mount bushing Strut mount - offset assembly (camber/caster correction)	W12249 W0404-19 W0404-20 W22948 W0404-22 W0404-24 W51709 W51710 KCA375 KSR200 KSR202 KCA335		1 1 1 1 1 1 1 1 1 1 1 1 1 1 1	2 2 2 2 2 2 2 2 2 2 2 2 2 2 2 2 2 2 2		× ×		Suits OE bushing without flanges Suits OE bushing without flanges Suits OE bushing with flanges Suits OE bushing without flanges Suits OE bushing without flanges For Front Suspension Image refer page 9 image 16 For Rear Suspension Image refer page 9 image 17 Standard replacement Suits OE housing adds +/- 0.5° caster 25mm wide bracket passenger side 30mm wide bracket passenger side High duro rubber +0.75° caster/-0.5° camber
F F F F F F F S/97-8 F F F F F F F F F	Sway bar - to radius/strut rod bushing Steering - rack & pinion mount bushing Sway bar - mount bushing 19mm Sway bar - mount bushing 20mm Sway bar - mount bushing 22mm Ster SF MY98-02 INCL TURBO /02 4CYL SIS CONTROL BUSHINGS & OTHER Control arm - lower inner front bushing Control arm - lower inner rear bushing Control arm - lower inner rear bushing (caster correction) Steering - rack & pinion mount bushing Steering - rack & pinion mount bushing Strut mount - offset assembly (camber/caster correction) Sway bar - link assembly heavy duty steel	W12249 W0404-19 W22948 W0404-22 W0404-22 W0404-24 W51709 W51710 KCA375 KSR200 KSR202		1 1 1 1 1 1 1 1 1 1 1 1 1	2 2 2 2 2 2 2 2 2 2 2 2 2 2 2 2 2 2 2				Suits OE bushing without flanges For Front Suspension Image refer page 9 image 16 For Rear Suspension Image refer page 9 image 17 Standard replacement Suits OE housing adds +/- 0.5° caster 25mm wide bracket passenger side 30mm wide bracket passenger side High duro rubber +0.75° caster/-0.5° camber Replaces OE plastic link
F F F F F F F F F F F F F F F F F F F	Sway bar - to radius/strut rod bushing Steering - rack & pinion mount bushing Sway bar - mount bushing 19mm Sway bar - mount bushing 20mm Sway bar - mount bushing 22mm Sway bar - mount bushing 22mm Sway bar - mount bushing 24mm S TER SF MY98-02 INCL TURBO /02 4CYL S IS CONTROL BUSHINGS & OTHER Control arm - lower inner front bushing Control arm - lower inner rear bushing Control arm - lower inner rear bushing Control arm - lower inner rear bushing Steering - rack & pinion mount bushing Steering - rack & pinion mount bushing Strut mount - offset assembly (camber/caster correction) Sway bar - link assembly heavy duty steel Sway bar - link assembly extra heavy duty alloy Sway bar - link assembly extra heavy duty alloy	W12249 W0404-19 W0404-20 W22948 W0404-22 W0404-24 W51709 W51710 KCA375 KSR200 KSR202 KCA335 KLC20A KLC20A KLC31		1 1 1 1 1 1 1 1 1 1 1 1 1 1 1 1 1 1 1	2 2 2 2 2 2 2 2 2 2 2 2 2 2 2 2 2 2 2				Suits OE bushing without flanges Suits OE bushing without flanges Suits OE bushing with flanges Suits OE bushing without flanges Suits OE bushing without flanges For Front Suspension Image refer page 9 image 16 For Rear Suspension Image refer page 9 image 17 Standard replacement Suits OE housing adds +/- 0.5° caster 25mm wide bracket passenger side 30mm wide bracket passenger side High duro rubber +0.75° caster/-0.5° camber
F F F F F F F F F F F F F F F F F F F	Sway bar - to radius/strut rod bushing Steering - rack & pinion mount bushing Sway bar - mount bushing 19mm Sway bar - mount bushing 20mm Sway bar - mount bushing 22mm Sway bar - mount bushing 22mm Sway bar - mount bushing 24mm STER SF MY98-02 INCL TURBO //02 4CYL SIS CONTROL BUSHINGS & OTHER Control arm - lower inner front bushing Control arm - lower inner rear bushing Steering - rack & pinion mount bushing Steuring - rack & pinion mount bushing Strut mount - offset assembly (camber/caster correction) Sway bar - link assembly extra heavy duty alloy Sway bar - link bushing	W12249 W0404-19 W0404-20 W22948 W0404-22 W0404-24 W51709 W51710 KCA375 KSR200 KSR202 KCA335 KLC20A KLC31 W22259		1 1 1 1 1 1 1 1 1 1 1 1 1 1 1 1 1 1 1	2 2 2 2 2 2 2 2 2 2 2 2 2 2 2 2 2 2 2				Suits OE bushing without flanges For Front Suspension Image refer page 9 image 16 For Rear Suspension Image refer page 9 image 17 Standard replacement Suits OE housing adds +/- 0.5° caster 25mm wide bracket passenger side 30mm wide bracket passenger side High duro rubber +0.75° caster/-0.5° camber Replaces OE plastic link Replaces OE plastic link - heavy duty alloy link - complete assembly
F F F F F F F F F F F F F F F F F F F	Sway bar - to radius/strut rod bushing Steering - rack & pinion mount bushing Sway bar - mount bushing 19mm Sway bar - mount bushing 20mm Sway bar - mount bushing 22mm Sway bar - mount bushing 22mm Sway bar - mount bushing 24mm S TER SF MY98-02 INCL TURBO /02 4CYL S IS CONTROL BUSHINGS & OTHER Control arm - lower inner front bushing Control arm - lower inner rear bushing Control arm - lower inner rear bushing Control arm - lower inner rear bushing Steering - rack & pinion mount bushing Steering - rack & pinion mount bushing Strut mount - offset assembly (camber/caster correction) Sway bar - link assembly heavy duty steel Sway bar - link assembly extra heavy duty alloy Sway bar - link assembly extra heavy duty alloy	W12249 W0404-19 W0404-20 W22948 W0404-22 W0404-24 W51709 W51710 KCA375 KSR200 KSR202 KCA335 KLC20A KLC20A KLC31		1 1 1 1 1 1 1 1 1 1 1 1 1 1 1 1 1 1 1	2 2 2 2 2 2 2 2 2 2 2 2 2 2 2 2 2 2 2				Suits OE bushing without flanges For Front Suspension Image refer page 9 image 16 For Rear Suspension Image refer page 9 image 17 Standard replacement Suits OE housing adds +/- 0.5° caster 25mm wide bracket passenger side 30mm wide bracket passenger side High duro rubber +0.75° caster/-0.5° camber Replaces OE plastic link Replaces OE plastic link - heavy duty alloy link - complete assembly
F F F F F F F CHAS F F F F F F F F F F F F F F F F F	Sway bar - to radius/strut rod bushing Steering - rack & pinion mount bushing Sway bar - mount bushing 19mm Sway bar - mount bushing 22mm Sway bar - mount bushing 24mm STER SF MY98-02 INCL TURBO /02 4CYL SIS CONTROL BUSHINGS & OTHER Control arm - lower inner front bushing Control arm - lower inner rear bushing (caster correction) Steering - rack & pinion mount bushing Sterut mount - offset assembly (camber/caster correction) Stering - link assembly extra heavy duty alloy Sway bar - mount bushing 18mm Sway bar - mount bushing 19mm	W12249 W0404-19 W0404-20 W22948 W0404-22 W0404-24 W51709 W51710 KCA375 KSR200 KSR202 KCA335 KLC20A KLC31 W22259 W0405-18 W0405-19 W0405-20		1 1 1 1 1 1 1 1 1 1 1 1 1 1 1 1 1 1 1	2 2 2 2 2 2 2 2 2 2 2 2 2 2 2 2 2 2 2				Suits OE bushing without flanges For Front Suspension Image refer page 9 image 16 For Rear Suspension Image refer page 9 image 17 Standard replacement Suits OE housing adds +/- 0.5° caster 25mm wide bracket passenger side 30mm wide bracket passenger side High duro rubber +0.75° caster/-0.5° camber Replaces OE plastic link Replaces OE plastic link - heavy duty alloy link - complete assembly
F F F F F F F F CHAS F F F F F F F F F F F F F F F F F F F	Sway bar - to radius/strut rod bushing Steering - rack & pinion mount bushing Sway bar - mount bushing 19mm Sway bar - mount bushing 20mm Sway bar - mount bushing 22mm Sway bar - mount bushing 22mm Sway bar - mount bushing 22mm Sway bar - mount bushing 22mm STER SF MY98-02 INCL TURBO /02 4CYL SIS CONTROL BUSHINGS & OTHER Control arm - lower inner front bushing Control arm - lower inner rear bushing Control arm - lower inner rear bushing Control arm - lower inner rear bushing Steering - rack & pinion mount bushing Steering - rack & pinion mount bushing Strut mount - offset assembly (camber/caster correction) Sway bar - link assembly extra heavy duty alloy Sway bar - link assembly extra heavy duty alloy Sway bar - link bushing Sway bar - mount bushing 18mm Sway bar - mount bushing 18mm Sway bar - mount bushing 20mm Sway bar - mount bushing 21mm	W12249 W0404-19 W0404-20 W22948 W0404-22 W0404-24 W51709 W51710 KCA375 KSR200 KSR202 KCA335 KLC20A KLC30 KLC31 W22259 W0405-18 W0405-20 W0405-21		1 1 1 1 1 1 1 1 1 1 1 1 1 1 1 1 1 1 1	2 2 2 2 2 2 2 2 2 2 2 2 2 2 2 2 2 2 2				Suits OE bushing without flanges For Front Suspension Image refer page 9 image 16 For Rear Suspension Image refer page 9 image 17 Standard replacement Suits OE housing adds +/- 0.5° caster 25mm wide bracket passenger side 30mm wide bracket passenger side High duro rubber +0.75° caster/-0.5° camber Replaces OE plastic link Replaces OE plastic link - heavy duty alloy link - complete assembly
F F F F F F F CHAS F F F F F F F F F F F F F F F F F	Sway bar - to radius/strut rod bushing Steering - rack & pinion mount bushing Sway bar - mount bushing 19mm Sway bar - mount bushing 22mm Sway bar - mount bushing 24mm STER SF MY98-02 INCL TURBO /02 4CYL SIS CONTROL BUSHINGS & OTHER Control arm - lower inner front bushing Control arm - lower inner rear bushing (caster correction) Steering - rack & pinion mount bushing Sterut mount - offset assembly (camber/caster correction) Stering - link assembly extra heavy duty alloy Sway bar - mount bushing 18mm Sway bar - mount bushing 19mm	W12249 W0404-19 W0404-20 W22948 W0404-22 W0404-24 W51709 W51710 KCA375 KSR200 KSR202 KCA335 KLC20A KLC31 W22259 W0405-18 W0405-19 W0405-20		1 1 1 1 1 1 1 1 1 1 1 1 1 1 1 1 1 1 1	2 2 2 2 2 2 2 2 2 2 2 2 2 2 2 2 2 2 2				Suits OE bushing without flanges For Front Suspension Image refer page 9 image 16 For Rear Suspension Image refer page 9 image 17 Standard replacement Suits OE housing adds +/- 0.5° caster 25mm wide bracket passenger side 30mm wide bracket passenger side High duro rubber +0.75° caster/-0.5° camber Replaces OE plastic link Replaces OE plastic link - heavy duty alloy link - complete assembly
F F F F F F F F F F F F F F F F F F F	Sway bar - to radius/strut rod bushing Steering - rack & pinion mount bushing Sway bar - mount bushing 19mm Sway bar - mount bushing 22mm Sway bar - mount bushing 24mm STER SF MY98-02 INCL TURBO /02 4CYL SIS CONTROL BUSHINGS & OTHER Control arm - lower inner front bushing Control arm - lower inner rear bushing Control arm - lower inner rear bushing Control arm - lower inner rear bushing Steering - rack & pinion mount bushing Sterut mount - offset assembly (camber/caster correction) Sterut mount - offset assembly (camber/caster correction) Sway bar - link assembly extra heavy duty alloy Sway bar - link assembly extra heavy duty alloy Sway bar - link bushing Sway bar - mount bushing 19mm Sway bar - mount bushing 19mm Sway bar - mount bushing 20mm Sway bar - mount bushing 21mm Sway bar - mount bushing 21mm Sway bar - mount bushing 22mm	W12249 W0404-19 W0404-20 W22948 W0404-22 W0404-24 W0404-24 W0404-24 W0404-24 W051710 KCA375 KSR200 KSR202 KCA335 KLC20A KLC30 KLC31 W22259 W0405-19 W0405-19 W0405-21 W0405-21 W0405-24 KCA414		1 1	2 2 2 2 2 2 2 2 2 2 2 2 2 2 2 2 2 2 2				Suits OE bushing without flanges For Front Suspension Image refer page 9 image 16 For Rear Suspension Image refer page 9 image 17 Standard replacement Standard replacement Suits OE housing adds +/- 0.5° caster 25mm wide bracket passenger side 30mm wide bracket passenger side High duro rubber +0.75° caster/-0.5° camber Replaces OE plastic link - heavy duty alloy link - complete assembly Vehicle set-boxed KLC26 & KLC30 Adds +/- 1.5° camber
F F F F F F F R 8/97-{ F F F F F F F F F F F F F F F F F F F	Sway bar - to radius/strut rod bushing Steering - rack & pinion mount bushing Sway bar - mount bushing 19mm Sway bar - mount bushing 22mm Sway bar - mount bushing 22mm STER SF MY98-02 INCL TURBO 702 4CYL SIS CONTROL BUSHINGS & OTHER Control arm - lower inner front bushing Control arm - lower inner rear bushing (caster correction) Steering - rack & pinion mount bushing Strut mount - offset assembly (camber/caster correction) Sway bar - link assembly heavy duty steel Sway bar - link assembly heavy duty alloy Sway bar - link assembly extra heavy duty alloy Sway bar - link bushing Sway bar - mount bushing 18mm Sway bar - mount bushing 19mm Sway bar - mount bushing 22mm Sway bar - mount bushing 21mm Sway bar - mount bushing 22mm Sway bar - mount bushing 22mm	W12249 W0404-19 W0404-20 W22948 W0404-22 W0404-24 W51709 W51710 KCA375 KSR200 KSR202 KCA335 KLC20A KLC30 KLC31 W22259 W0405-21 W0405-21 W0405-22 W0405-22 W0405-22 W0405-22		1 1	2 2 2 2 2 2 2 2 2 2 2 2 2 2 2 2 2 2 2		X		Suits OE bushing without flanges For Front Suspension Image refer page 9 image 16 For Rear Suspension Image refer page 9 image 17 Standard replacement Suits OE housing adds +/- 0.5° caster 25mm wide bracket passenger side 30mm wide bracket passenger side 30mm wide bracket passenger side High duro rubber +0.75° caster/-0.5° camber Replaces OE plastic link Replaces OE plastic link - heavy duty alloy link - complete assembly Vehicle set-boxed KLC26 & KLC30 Adds +/- 1.5° camber Standard replacement
F F F F F F F F F F F F F F F F F F F	Sway bar - to radius/strut rod bushing Steering - rack & pinion mount bushing Sway bar - mount bushing 19mm Sway bar - mount bushing 22mm Sway bar - mount bushing 24mm STER SF MY98-02 INCL TURBO /02 4CYL SIS CONTROL BUSHINGS & OTHER Control arm - lower inner front bushing Control arm - lower inner rear bushing Control arm - lower inner rear bushing Control arm - lower inner rear bushing Steering - rack & pinion mount bushing Sterut mount - offset assembly (camber/caster correction) Sterut mount - offset assembly (camber/caster correction) Sway bar - link assembly extra heavy duty alloy Sway bar - link assembly extra heavy duty alloy Sway bar - link bushing Sway bar - mount bushing 19mm Sway bar - mount bushing 19mm Sway bar - mount bushing 20mm Sway bar - mount bushing 21mm Sway bar - mount bushing 21mm Sway bar - mount bushing 22mm	W12249 W0404-19 W0404-20 W22948 W0404-22 W0404-24 W0404-24 W0404-24 W0404-24 W051710 KCA375 KSR200 KSR202 KCA335 KLC20A KLC30 KLC31 W22259 W0405-19 W0405-19 W0405-21 W0405-21 W0405-24 KCA414		1 1	2 2 2 2 2 2 2 2 2 2 2 2 2 2 2 2 2 2 2		X		Suits OE bushing without flanges For Front Suspension Image refer page 9 image 16 For Rear Suspension Image refer page 9 image 17 Standard replacement Standard replacement Suits OE housing adds +/- 0.5° caster 25mm wide bracket passenger side 30mm wide bracket passenger side High duro rubber +0.75° caster/-0.5° camber Replaces OE plastic link - heavy duty alloy link - complete assembly Vehicle set-boxed KLC26 & KLC30 Adds +/- 1.5° camber
F F F F F F F F F F F F F F F F F F F	Sway bar - to radius/strut rod bushing Steering - rack & pinion mount bushing Sway bar - mount bushing 19mm Sway bar - mount bushing 22mm Sway bar - mount bushing 24mm STER SF MY98-02 INCL TURBO /02 4CYL SIS CONTROL BUSHINGS & OTHER Control arm - lower inner front bushing Control arm - lower inner rear bushing Control arm - lower inner rear bushing Control arm - lower inner rear bushing Steering - rack & pinion mount bushing Sterut mount - offset assembly (camber/caster correction) Sway bar - link assembly heavy duty steel Sway bar - link assembly extra heavy duty alloy Sway bar - link bushing Sway bar - link bushing 19mm Sway bar - mount bushing 19mm Sway bar - mount bushing 21mm Sway bar - mount bushing 22mm Sway bar - mount bushing 24mm Camber adj bolt kit - 14mm Control arm - lower inner & outer bushing Diff - support outrigger bushing Sway bar - link assembly heavy duty steel	W12249 W0404-19 W0404-20 W22948 W0404-22 W0404-24 W51709 W51710 KCA375 KSR200 KSR202 KCA335 KLC20A KLC31 W22259 W0405-19 W0405-21 W0405-21 W0405-24 KCA14 W0405-24 KCA14 W61382 W91379 KLC19		1 1	2 2 2 2 2 2 2 2 2 2 2 2 2 2 2 2 2 2 2		X		Suits OE bushing without flanges For Front Suspension Image refer page 9 image 16 For Rear Suspension Image refer page 9 image 17 Standard replacement Standard replacement Suits OE housing adds +/- 0.5° caster 25mm wide bracket passenger side 30mm wide bracket passenger side 30mm wide bracket passenger side High duro rubber +0.75° caster/-0.5° camber Replaces OE plastic link - heavy duty alloy link - complete assembly Vehicle set-boxed KLC26 & KLC30 Adds +/- 1.5° camber Standard replacement Rear OD = 55mm Front mount Replaces OE plastic link Replaces OE plastic link Replaces OE plastic link
F F F F F F F F F F F F F F F F F F F	Sway bar - to radius/strut rod bushing Steering - rack & pinion mount bushing Sway bar - mount bushing 19mm Sway bar - mount bushing 22mm Sway bar - mount bushing 24mm SFER SF MY98-02 INCL TURBO 702 4CYL SIS CONTROL BUSHINGS & OTHER Control arm - lower inner front bushing Control arm - lower inner rear bushing (caster correction) Steering - rack & pinion mount bushing Strut mount - offset assembly (camber/caster correction) Sway bar - link assembly heavy duty steel Sway bar - link assembly extra heavy duty alloy Sway bar - link bushing 18mm Sway bar - mount bushing 19mm Sway bar - mount bushing 20mm Sway bar - mount bushing 20mm Sway bar - mount bushing 21mm Sway bar - mount bushing 21mm Sway bar - mount bushing 22mm Sway bar - mount bushing 21mm Sway bar - mount bushing 22mm Sway bar - mount bushing 24mm Camber adj bolt kit - 14mm Control arm - lower inner & outer bushing Diff - support outrigger bushing Diff - support outrigger bushing Sway bar - link assembly heavy duty steel Sway bar - link assembly heavy duty alloy	W12249 W0404-19 W0404-20 W22948 W0404-22 W0404-24 W51709 W51710 KCA375 KSR200 KSR202 KCA335 KLC20A KLC30 KLC31 W22259 W0405-20 W0405-21 W0405-22 W0405-21 W0405-22 W05 W05 W05 W05 W05		1 1	2 2 2 2 2 2 2 2 2 2 2 2 2 2 2 2 2 2 2		X		Suits OE bushing without flanges For Front Suspension Image refer page 9 image 16 For Rear Suspension Image refer page 9 image 17 Standard replacement Suits OE housing adds +/- 0.5° caster 25mm wide bracket passenger side 30mm wide bracket passenger side High duro rubber +0.75° caster/-0.5° camber Replaces OE plastic link - heavy duty alloy link - complete assembly Vehicle set-boxed KLC26 & KLC30 Adds +/- 1.5° camber Standard replacement Rear OD = 55mm Front mount
F F F F F F F F F F F F F F F F F F F	Sway bar - to radius/strut rod bushing Steering - rack & pinion mount bushing Sway bar - mount bushing 19mm Sway bar - mount bushing 22mm Sway bar - mount bushing 24mm STER SF MY98-02 INCL TURBO /02 4CYL SIS CONTROL BUSHINGS & OTHER Control arm - lower inner front bushing Control arm - lower inner rear bushing Control arm - lower inner rear bushing Control arm - lower inner rear bushing Steering - rack & pinion mount bushing Sterut mount - offset assembly (camber/caster correction) Sway bar - link assembly heavy duty steel Sway bar - link assembly extra heavy duty alloy Sway bar - link bushing Sway bar - link bushing 19mm Sway bar - mount bushing 19mm Sway bar - mount bushing 21mm Sway bar - mount bushing 22mm Sway bar - mount bushing 24mm Camber adj bolt kit - 14mm Control arm - lower inner & outer bushing Diff - support outrigger bushing Sway bar - link assembly heavy duty steel	W12249 W0404-19 W0404-20 W22948 W0404-22 W0404-24 W51709 W51710 KCA375 KSR200 KSR202 KCA335 KLC20A KLC31 W22259 W0405-19 W0405-21 W0405-21 W0405-24 KCA14 W0405-24 KCA14 W61382 W91379 KLC19		1 1	2 2 2 2 2 2 2 2 2 2 2 2 2 2 2 2 2 2 2		X		Suits OE bushing without flanges For Front Suspension Image refer page 9 image 16 For Rear Suspension Image refer page 9 image 17 Standard replacement Standard replacement Suits OE housing adds +/- 0.5° caster 25mm wide bracket passenger side 30mm wide bracket passenger side 30mm wide bracket passenger side High duro rubber +0.75° caster/-0.5° camber Replaces OE plastic link - heavy duty alloy link - complete assembly Vehicle set-boxed KLC26 & KLC30 Adds +/- 1.5° camber Standard replacement Rear OD = 55mm Front mount Replaces OE plastic link Replaces OE plastic link Replaces OE plastic link
F F F F F F F F F F F F F F F F F F F	Sway bar - to radius/strut rod bushing Steering - rack & pinion mount bushing Sway bar - mount bushing 19mm Sway bar - mount bushing 22mm Sway bar - mount bushing 24mm STER SF MY98-02 INCL TURBO /02 4CYL SIS CONTROL BUSHINGS & OTHER Control arm - lower inner front bushing Control arm - lower inner rear bushing Control arm - lower inner rear bushing Control arm - lower inner rear bushing Stering - rack & pinion mount bushing Stering - rack & pinion mount bushing Stering - rack & pinion mount bushing Sterut mount - offset assembly (camber/caster correction) Sway bar - link assembly extra heavy duty alloy Sway bar - link assembly extra heavy duty alloy Sway bar - link bushing Sway bar - mount bushing 19mm Sway bar - mount bushing 21mm Sway bar - mount bushing 22mm Sway bar - mount bushing 22mm Sway bar - mount bushing 21mm Sway bar - mount bushing 22mm Sway bar - mount bushing 22mm Sway bar - mount bushing 21mm Control arm - lower inner & outer bushing Diff - mount in cradle bushing Sway bar - link assembly extra heavy duty steel Sway bar - link assembly extra heavy duty steel Sway bar - mount bushing 21mm Sway bar - link assembly extra heavy duty steel Sway bar - link assembly extra heavy duty alloy Sway bar - link bushing Sway bar - link bushing Sway bar - link bushing Sway bar - link bushing Sway bar - link bushing 18mm Sway bar - mount bushing 18mm	W12249 W0404-19 W0404-20 W22948 W0404-22 W0404-24 W0404-24 W0404-24 W51709 W51710 KCA375 KSR200 KSR202 KCA335 KLC20A KLC30 KLC30 KLC31 W22259 W0405-19 W0405-20 W0405-21 W0405-24 KCA414 W61382 W0405-24 KCA414 W61382 W0405-24 KCA414 W61382 W0405-24 KCA414 W61382 W0405-24 KCA414 W61382 W0405-24 KCA414 W61382 W0405-24 KCA414 W61382 W0405-24 KCA414 W61382 W0405-24 KCA414 W61382 W0405-24 KCA414 W61382 W0405-24 W0405-24 W0405-24 W0405-24 W0405-24 W0405-24 W0405-24 W0405-24 W0405-24 KCA414 W61382 W0405-24 KCA414 W61382 W91379 KLC26 W22260 W22260 W22283 W0404-19		$ \begin{array}{c} 1\\ 1\\ 1\\ 1\\ 1\\ 1\\ 1\\ 1\\ 1\\ 1\\ 1\\ 1\\ 1\\ $	2 2 2 2 2 2 2 2 2 2 2 2 2 2 2 2 2 2 2		X		Suits OE bushing without flanges For Front Suspension Image refer page 9 image 16 For Rear Suspension Image refer page 9 image 17 Standard replacement Standard replacement Suits OE housing adds +/- 0.5° caster 25mm wide bracket passenger side 30mm wide bracket passenger side 30mm wide bracket passenger side High duro rubber +0.75° caster/-0.5° camber Replaces OE plastic link - heavy duty alloy link - complete assembly Vehicle set-boxed KLC26 & KLC30 Adds +/- 1.5° camber Standard replacement Rear OD = 55mm Front mount Replaces OE plastic link Replaces OE plastic link Replaces OE plastic link
F F F F F F F F F F F F F F F F F F F	Sway bar - to radius/strut rod bushing Steering - rack & pinion mount bushing Sway bar - mount bushing 19mm Sway bar - mount bushing 22mm Sway bar - mount bushing 22mm Siter SF MY98-02 INCL TURBO 702 4CYL SIS CONTROL BUSHINGS & OTHER Control arm - lower inner front bushing Control arm - lower inner rear bushing (caster correction) Steering - rack & pinion mount bushing Strut mount - offset assembly (camber/caster correction) Sway bar - link assembly heavy duty steel Sway bar - link assembly extra heavy duty alloy Sway bar - link assembly extra heavy duty alloy Sway bar - link assembly extra heavy duty alloy Sway bar - link bushing 18mm Sway bar - mount bushing 20mm Sway bar - mount bushing 21mm Sway bar - mount bushing 22mm Sway bar - mount bushing 24mm Camber adj bolt kit - 14mm Control arm - lower inner & outer bushing Diff - support outrigger bushing Sway bar - link assembly heavy duty steel Sway bar - link bushing Sway bar - link bushing 19mm Sway bar - mount bushing 19mm Sway bar - mount bushing 19mm	W12249 W0404-19 W0404-20 W22948 W0404-22 W0404-24 W51709 W51710 KCA375 KSR200 KSR202 KCA335 KLC20A KLC30 KLC31 W22259 W0405-20 W0405-21 W0405-22 W0405-21 W0405-22 W0405-22 W0405-22 W0405-22 W0405-22 W0405-22 W0405-22 W0405-22 W0405-22 W0405-22 W0405-22 W0405-22 W0405-20 W0405-22 W0405-20 W0405-20 W0405-20 W0405-22 W0		1 1	2 2 2 2 2 2 2 2 2 2 2 2 2 2 2 2 2 2 2		X		Suits OE bushing without flanges For Front Suspension Image refer page 9 image 16 For Rear Suspension Image refer page 9 image 17 Standard replacement Standard replacement Suits OE housing adds +/- 0.5° caster 25mm wide bracket passenger side 30mm wide bracket passenger side 30mm wide bracket passenger side High duro rubber +0.75° caster/-0.5° camber Replaces OE plastic link - heavy duty alloy link - complete assembly Vehicle set-boxed KLC26 & KLC30 Adds +/- 1.5° camber Standard replacement Rear OD = 55mm Front mount Replaces OE plastic link Replaces OE plastic link Replaces OE plastic link
F F F F F F F F F F F F F F F F F F F	Sway bar - to radius/strut rod bushing Steering - rack & pinion mount bushing Sway bar - mount bushing 19mm Sway bar - mount bushing 22mm Sway bar - mount bushing 24mm STER SF MY98-02 INCL TURBO /02 4CYL SIS CONTROL BUSHINGS & OTHER Control arm - lower inner front bushing Control arm - lower inner rear bushing Control arm - lower inner rear bushing Control arm - lower inner rear bushing Stering - rack & pinion mount bushing Stering - rack & pinion mount bushing Stering - rack & pinion mount bushing Sterut mount - offset assembly (camber/caster correction) Sway bar - link assembly extra heavy duty alloy Sway bar - link assembly extra heavy duty alloy Sway bar - link bushing Sway bar - mount bushing 19mm Sway bar - mount bushing 21mm Sway bar - mount bushing 22mm Sway bar - mount bushing 22mm Sway bar - mount bushing 21mm Sway bar - mount bushing 22mm Sway bar - mount bushing 22mm Sway bar - mount bushing 21mm Control arm - lower inner & outer bushing Diff - mount in cradle bushing Sway bar - link assembly extra heavy duty steel Sway bar - link assembly extra heavy duty steel Sway bar - mount bushing 21mm Sway bar - link assembly extra heavy duty steel Sway bar - link assembly extra heavy duty alloy Sway bar - link bushing Sway bar - link bushing Sway bar - link bushing Sway bar - link bushing Sway bar - link bushing 18mm Sway bar - mount bushing 18mm	W12249 W0404-19 W0404-20 W22948 W0404-22 W0404-24 W0404-24 W0404-24 W51709 W51710 KCA375 KSR200 KSR202 KCA335 KLC20A KLC30 KLC30 KLC31 W22259 W0405-19 W0405-20 W0405-21 W0405-24 KCA414 W61382 W0405-24 KCA414 W61382 W0405-24 KCA414 W61382 W0405-24 KCA414 W61382 W0405-24 KCA414 W61382 W0405-24 KCA414 W61382 W0405-24 KCA414 W61382 W0405-24 KCA414 W61382 W0405-24 KCA414 W61382 W0405-24 KCA414 W61382 W0405-24 W0405-24 W0405-24 W0405-24 W0405-24 W0405-24 W0405-24 W0405-24 W0405-24 KCA414 W61382 W0405-24 KCA414 W61382 W91379 KLC26 W22260 W22260 W22283 W0404-19		$ \begin{array}{c} 1\\ 1\\ 1\\ 1\\ 1\\ 1\\ 1\\ 1\\ 1\\ 1\\ 1\\ 1\\ 1\\ $	2 2 2 2 2 2 2 2 2 2 2 2 2 2 2 2 2 2 2		X		Suits OE bushing without flanges For Front Suspension Image refer page 9 image 16 For Rear Suspension Image refer page 9 image 17 Standard replacement Standard replacement Suits OE housing adds +/- 0.5° caster 25mm wide bracket passenger side 30mm wide bracket passenger side 30mm wide bracket passenger side High duro rubber +0.75° caster/-0.5° camber Replaces OE plastic link - heavy duty alloy link - complete assembly Vehicle set-boxed KLC26 & KLC30 Adds +/- 1.5° camber Standard replacement Rear OD = 55mm Front mount Replaces OE plastic link Replaces OE plastic link Replaces OE plastic link
F F F F F F F F F F F F F F F F F F F	Sway bar - to radius/strut rod bushing Steering - rack & pinion mount bushing Sway bar - mount bushing 20mm Sway bar - mount bushing 22mm Sway bar - mount bushing 24mm STER SF MY98-02 INCL TURBO /02 4CYL SIS CONTROL BUSHINGS & OTHER Control arm - lower inner rear bushing Control arm - lower inner rear bushing Control arm - lower inner rear bushing Control arm - lower inner rear bushing Steering - rack & pinion mount bushing Steering - rack & pinion mount bushing Stering - rack & pinion mount bushing Stering - rack & pinion mount bushing Strut mount - offset assembly (camber/caster correction) Sway bar - link assembly heavy duty steel Sway bar - link assembly extra heavy duty alloy Sway bar - link bushing 18mm Sway bar - mount bushing 20mm Sway bar - mount bushing 22mm Sway bar - mount bushing 20mm Sway bar - mount bushing 20mm Sway bar - link assembly heavy duty steel Sway bar - link bushing Sway bar - link bushing 18mm Sway bar - mount bushing 22mm	W12249 W0404-19 W0404-20 W22948 W0404-22 W0404-24 W51709 W51710 KCA375 KSR200 KSR202 KCA335 KLC20A KLC31 W22259 W0405-21 W0405-21 W0405-21 W0405-21 W0405-21 W0405-22 W0405-24 KCA414 W61382 W91380 W91379 KLC26 W22260 W22383 W0404-19 W0404-20 W0404-22		$ \begin{array}{c} 1\\ 1\\ 1\\ 1\\ 1\\ 1\\ 1\\ 1\\ 1\\ 1\\ 1\\ 1\\ 1\\ $	2 2 2 2 2 2 2 2 2 2 2 2 2 2 2 2 2 2 2		X		Suits OE bushing without flanges For Front Suspension Image refer page 9 image 16 For Rear Suspension Image refer page 9 image 17 Standard replacement Standard replacement Suits OE housing adds +/- 0.5° caster 25mm wide bracket passenger side 30mm wide bracket passenger side 30mm wide bracket passenger side High duro rubber +0.75° caster/-0.5° camber Replaces OE plastic link - heavy duty alloy link - complete assembly Vehicle set-boxed KLC26 & KLC30 Adds +/- 1.5° camber Standard replacement Rear OD = 55mm Front mount Replaces OE plastic link Replaces OE plastic link Replaces OE plastic link

<u>Activate more grip.</u>

	Activate more grip.								
LOC	Description	Whiteline Part #	ETA	Req	Pack	ice	Alignment	Kit	Notes
		Part #		Kits	#in	Key Service	Aligı	Veh	
	NRU cont. STER SG MY03-08 INCL TURBO								For Front Suspension Image refer page 9 image 16
9/02-8	3/08 4CYL								For Rear Suspension Image refer page 9 image 17
	SIS CONTROL BUSHINGS & OTHER	WE4700	1	1	2	0		1	
F	Control arm - lower inner front bushing Control arm - lower inner rear bushing	W51709 W51710		1	2			-	Standard replacement
F	Control arm - lower inner rear bushing (caster	KCA375		1	2	• •	х		Suits OE housing adds +/- 0.5° caster
-	correction)						^		-
F	Steering - rack & pinion mount bushing Steering - rack & pinion mount bushing	KSR200 KSR202		1	2				25mm wide bracket passenger side 30mm wide bracket passenger side
F	Sway bar - link assembly	KLC32		1	2	ů ů			Replaces OE ball joint link & OE style bar only
F	Sway bar - link assembly	KLC139		1	2	Ŝ		_	Pair - adjustable extra heavy duty
F	Sway bar - mount bushing 18mm	W0405-18 W0405-19		1	2				
F	Sway bar - mount bushing 19mm Sway bar - mount bushing 20mm	W0405-19 W0405-20		1	2				
F	Sway bar - mount bushing 21mm	W0405-21		1	2				
F	Sway bar - mount bushing 22mm	W0405-22		1	2				
F	Sway bar - mount bushing 24mm Camber adj bolt kit - 14mm	W0405-24 KCA414		1	2		х		Adds +/- 1.5° camber
R	Control arm - lower inner & outer bushing	W61382		1	8	0	~		Standard replacement
R	Diff - mount in cradle bushing	W91380		1	2				Rear OD = 55mm
R	Diff - support outrigger bushing	W91379 KLC32		1	2	0			Front mount
R R	Sway bar - link assembly Sway bar - link assembly	KLC32 KLC139		1	2			1	Replaces OE ball joint link & OE style bar only Pair - adjustable extra heavy duty
R	Sway bar - mount bushing 16mm	W22828		1	2				
R	Sway bar - mount bushing 19mm	W0404-19		1	2				
R	Sway bar - mount bushing 20mm Sway bar - mount bushing 22mm	W0404-20 W0404-22		1	2			<u> </u>	
	Sway bar - mount bushing 24mm	W0404-24		1	2			-	
R	Trailing arm - lower front bushing	W61381		1	2				
	Trailing arm - lower rear bushing	W61383		1	2	0			To upright
	STER SH MY09-10 INCL TURBO DN 4/6CYL								For Front Suspension Image refer page 9 image 16 For Rear Suspension Image refer page 9 image 17
	SIS CONTROL BUSHINGS & OTHER								
F	Control arm - lower inner rear bushing	W53353		1	2	°			Standard replacement
F	Control arm - lower inner rear bushing (anti-lift/caster correction)	KCA334		1	2		Х		Adds +0.5° caster + anti-lift
F	Gearbox - positive shift kit bushing	KDT901		1	4				Faster shift response
F	Steering - rack & pinion mount bushing	KSR207		1	3	_			Excl diesel models - incl installation tool - heavy duty
F	Sway bar - link assembly Control arm - upper inner bushing	KLC139 W63225		1	2				Pair - adjustable extra heavy duty Standard replacement
R	Control arm - upper inner bushing (camber correction)	KCA326		1	8		Х		On-car adjustable allows +/-0.75° camber
R	Crossmember - mount bushing	KDT907		1	8				Positive traction kit - locks subframe to body
R	Crossmember - mount insert bushing Diff - mount in cradle bushing	KDT902 KDT906		1	8			-	Positive traction kit - inserts only - locks subframe to body Positive power kit OD = 60mm
R	Diff - mount in cradle insert bushing	KDT903		1	4				Positive diff retention - inserts only
R	Sway bar - link assembly conversion kit steel	KLC27		1	2				Suits non turbo models - link kit upgrade
	Sway bar - link assembly heavy duty adj steel ball Trailing arm - lower front bushing	KLC166 W0568		1	2				Adjustable extra heavy duty
	CY OUTBACK BD-BG MY97-98	W0308			2				For Front Suspension Image refer page 9 image 16
	3/98 4CYL								For Rear Suspension Image refer page 9 image 17
	SIS CONTROL BUSHINGS & OTHER						1	1	
F	Control arm - lower inner front bushing Control arm - lower inner front bushing	W51709 W52837		1	2				55mm length 61mm long
F	Control arm - lower inner rear bushing	W51710		1	2	õ			Standard replacement
F	Control arm - lower inner rear bushing (caster	KCA375		1	2		х		Suits OE housing adds +/- 0.5° caster
F	correction)	KSR200		1	2		~		25mm wide bracket passenger side
F	Steering - rack & pinion mount bushing Steering - rack & pinion mount bushing	KSR200 KSR202		1	2			1	30mm wide bracket passenger side
F	Strut mount - offset assembly (camber/caster correction)	KCA335		1	2		х	1	High duro rubber +0.75° caster/-0.5° camber
F	,	KLC20A		1	2	~~ ~		-	Replaces OE plastic link
F	Sway bar - link assembly heavy duty steel Sway bar - link assembly extra heavy duty alloy	KLC20A KLC30		1	2			1	Replaces OE plastic link Replaces OE plastic link - heavy duty alloy link - complete assembly
	Sway bar - link assembly extra heavy duty alloy	KLC31		1	4				Vehicle set-boxed KLC26 & KLC30
F	Sway bar - link bushing	W22259		1	8	~		Ē	
F	Sway bar - mount bushing 19mm Sway bar - mount bushing 20mm	W0405-19 W0405-20		1	2				
F	Sway bar - mount bushing 20mm	W0405-20 W0405-22		1	2			1	
F	Sway bar - mount bushing 24mm	W0405-24		1	2				
R	Camber adj bolt kit - 14mm	KCA414		1	2		Х	<u> </u>	Adds +/- 1.5° camber
R	Control arm - inner lock washers (toe correction)	KCA377		1	2		х	1	Removes and locks OE toe adjustment - suits KTA107 , KTA108 & a/market adj arms
R	Control arm - lower inner & outer bushing	W61382		1	8	0		L	Standard replacement
R	Diff - mount in cradle bushing	W91380		1	2			1	Rear OD = 55mm
R R	Diff - support outrigger bushing Sway bar - link assembly heavy duty steel	W91379 KLC19		1	2			<u> </u>	Front mount Replaces OE plastic link
R	Sway bar - link assembly neavy duty steel Sway bar - link assembly extra heavy duty alloy	KLC19 KLC26		1	2			1	Replaces OE plastic link Replaces OE plastic link - heavy duty alloy link - complete assembly
R	Sway bar - link bushing	W22260		1	8	ŏ			
R	Sway bar - mount bushing 16mm	W22828		1	2			\vdash	
R R	Sway bar - mount bushing 18mm Sway bar - mount bushing 19mm	W22383 W0404-19		1	2			-	
R	Sway bar - mount bushing 20mm	W0404-19 W0404-20		1	2			1	
R	Sway bar - mount bushing 22mm	W0404-22		1	2				
R	Sway bar - mount bushing 24mm	W0404-24		1	2	0		\vdash	
R R	Trailing arm - lower front bushing Trailing arm - lower rear bushing	W61381 W61383		1	2			-	To upright
IX	maning and - lower real busining	1101303		L .	4			1	Lio obudur

	Description	Whiteline Part #	ΕΤΑ	Kits Req	# in Pack	Key Service	Alignment	Veh Kit	Notes
LEGA	IRU cont. ICY OUTBACK BE-BH MY99-03 5/03 4CYL								For Front Suspension Image refer page 9 image 16 For Rear Suspension Image refer page 9 image 17
	SIS CONTROL BUSHINGS & OTHER								For Rear Suspension image refer page 9 image 17
	Control arm - lower inner front bushing	W51709		1	2	0			55mm long
F	Control arm - lower inner front bushing	W52837		1	2				61mm long
F	Control arm - lower inner rear bushing Control arm - lower inner rear bushing (caster	W51710		1	2	00			Standard replacement
F	correction)	KCA375		1	2		Х		Suits OE housing adds +/- 0.5° caster
F	Steering - rack & pinion mount bushing	KSR200		1	2	_			25mm wide bracket passenger side
F	Steering - rack & pinion mount bushing	KSR202		1	2	00			30mm wide bracket passenger side
F	Strut mount - offset assembly (camber/caster correction)	KCA335		1	2		Х		High duro rubber +0.75° caster/-0.5° camber
F	Sway bar - link assembly extra heavy duty alloy	KLC30		1	2	0			Complete heavy duty alloy link assembly
F	Sway bar - link bushing	W22259		1	8	Ô			
F	Sway bar - mount bushing 19mm	W0405-19		1	2				
F	Sway bar - mount bushing 20mm Sway bar - mount bushing 22mm	W0405-20 W0405-22		1	2				
F	Sway bar - mount bushing 24mm	W0405-22 W0405-24		1	2				
R	Control arm - lower front inner & outer bushing	W63393		1	4	0-0			
R	Control arm - lower rear inner bushing	W63395		1	2	Ô			
R	Control arm - lower rear outer bushing	W63394		1	4	0			To upright
R R	Control arm - upper inner bushing	W63396 W63397		1	4				Standard replacement
	Control arm - upper outer bushing					00			
R	Control arm - upper outer bushing (camber correction)	KCA399		1	4		Х	L	On-car adjustable allows +/-1.25° camber
R	Diff - mount in cradle bushing	KDT906		1	2				Positive power kit OD = 60mm
R	Diff - support outrigger bushing	KDT905		1	4	_			Positive diff retention - replaces OE bushing
R	Sway bar - link assembly	W23180		1	2	00			Heavy duty universal ball/ball style link must cut to 85mm
R	Sway bar - link bushing Trailing arm - lower front bushing	W22260 W63398		1	8				
	BACK BP MY04-09 INCL TURBO	1103330			T				For Front Suspension Image refer page 9 image 16
	3/09 4/6CYL								For Rear Suspension Image refer page 9 image 17
-	SIS CONTROL BUSHINGS & OTHER							1	
F	Control arm - lower inner front bushing	W0506 W53353		1	4				Oten dend sealers are at
	Control arm - lower inner rear bushing Control arm - lower inner rear bushing (anti-lift/caster					00			Standard replacement
F	correction)	KCA334		1	2		х		Adds +0.5° caster + anti-lift
F	Steering - rack & pinion mount bushing	KSR207		1	3				Excl diesel models - incl installation tool - heavy duty
F	Sway bar - link assembly	KLC32		1	2	0			Replaces OE ball joint link & OE style bar only
F	Sway bar - link assembly	KLC139 W63393		1	2				Pair - Adjustable extra heavy duty
R	Control arm - lower front inner & outer bushing Control arm - lower rear inner bushing	W63395		1	4				
R	Control arm - lower rear outer bushing	W63394		1	4	0			To upright
R	Control arm - upper inner bushing	W63396		1	4	°			
R	Control arm - upper outer bushing	W63397		1	4	0			Standard replacement
R	Control arm - upper outer bushing (camber correction)	KCA399		1	4		Х		On-car adjustable allows +/-1.25° camber
R	Diff - mount in cradle bushing	KDT906		1	2				Positive power kit OD = 60mm
R	Diff - support outrigger bushing	KDT905		1	4				Positive diff retention - replaces OE bushing
R	Sway bar - link assembly heavy duty adj steel ball	KLC144		1	2	0			Adjustable extra heavy duty
R	Sway bar - link assembly	W23180 W63398		1	2				Heavy duty universal ball/ball style link must cut to 85mm
SUZU	Trailing arm - lower front bushing	W03398		1	4	00			
	Y 1000								For Front Suspension Image refer page 8 image 1
	7/88 4CYL								For Rear Suspension Image refer page 8 image 1
	SIS CONTROL BUSHINGS & OTHER							1	
F	Shock absorber - lower bushing	W31062		1	2				
F	Shock absorber - upper bushing Spring kit - all	W21173 WSUZ1R		1	4			Α	Same for F & R - essential vehicle kit refer items marked "A" for contents
F	Spring - eye front & shackle bushing	W71456		1	8	0		Ā	
F	Spring - eye rear bushing	W71455		1	4			A	
F	Sway bar - link bushing	W22120		1	4	0 0			
R	Shock absorber - upper & lower bushing	W31062		2	2			-	Come for E. 9. D. ecceptial vakinta titler for items and the USM for the for
R	Spring kit - all Spring - eye front bushing	WSUZ1R W71455		1	4	~		B	Same for F & R - essential vehicle kit refer items marked "B" for contents
R	Spring - eye ront bushing Spring - eye rear & shackle bushing	W71455 W71456		1	8			B	
R	Sway bar - link bushing	W21173		1	4	õ o		Ē	Suits soft top models
	Sway bar - link eye bushing	W31062		1	2	Ô			Suits soft top models
									For Front Suspension Image refer page 8 image 1
	96 4CYL SIS CONTROL BUSHINGS & OTHER								For Rear Suspension Image refer page 8 image 1
F	Shock absorber - lower bushing	W31062		1	2			1	
F	Shock absorber - upper bushing	W21173		1	4			L	
F	Spring kit - all	WSUZ1R		1		-		Α	Same for F & R - essential vehicle kit refer items marked "A" for contents
F	Spring - eye front & shackle bushing	W71456		1	8			Α	
F	Spring - eye rear bushing	W71455 W22120		1	4			Α	
F	Sway bar - link bushing Shock absorber - upper & lower bushing	W22120 W31062		1	4	00		1	
					-			-	Suits 1.0L models - same for F & R - essential vehicle kit refer items marked "B"
R	Spring kit - all	WSUZ1R		1				В	for contents
R	Spring - eye front bushing	W71455		1	4			В	39.8mm OD - suits 1.0L models
R	Spring - eye rear & shackle bushing	W71456		1	8	<u> </u>		В	
R	Sway bar - link eye bushing	W31062			2	0	I	1	

APPLICATION LISTING

	Whiteline Part #	ΕΤΑ	Kits Req	# in Pack	Key Service	Alignment	Veh Kit	Notes
SUZUKI cont. JIMNY JA12, 22, JB32								For Front Suspension Image refer page 9 image 5
1996-5/99 4CYL CHASSIS CONTROL BUSHINGS & OTHER								For Rear Suspension Image refer page 9 image 5
F Leading arm - front/centre to diff bushing	W53488	Jan-13	1	4	0-0			Standard replacement
F Leading arm - front/centre to diff bushing (caster correction)	W53489	Jan-13	1	4	~	Х		2.5° caster adjustment
F Leading arm - to chassis bushing F Panhard rod - bushing	W53490 W83396	Jan-13 Jan-13	1	4				
F Shock absorber - upper bushing	W21173	Jan-13	1	4				
F Sway bar - link bushing R Leading arm - rear/centre to diff bushing	W21173 W53488	Jan-13	1	4				
R Leading arm - to chassis bushing	W53490	Jan-13	1	4	00			
R Panhard rod - bushing JIMNY SN413, SN415	W83396	Jan-13	1	2	00			For Front Suspension Image refer page 9 image 5
1998-ON 4CYL								For Rear Suspension Image refer page 9 image 5
CHASSIS CONTROL BUSHINGS & OTHER F Leading arm - front/centre to diff bushing	W53488	Jan-13	11	4	0		1	Standard replacement
E Leading arm - front/centre to diff bushing (caster	W53489		1	4	00	х		2.5° caster adjustment
F Leading arm - to chassis bushing	W53490	Jan-13 Jan-13	1	4	0			
F Panhard rod - bushing	W83396	Jan-13	1	2	00			
R Leading arm - rear/centre to diff bushing R Leading arm - to chassis bushing	W53488 W53490	Jan-13 Jan-13	1	4				
R Panhard rod - bushing	W83396	Jan-13	1	2	00			
LJ50 1974-6/78 3CYL								For Front Suspension Image refer page 8 image 1 For Rear Suspension Image refer page 8 image 1
CHASSIS CONTROL BUSHINGS & OTHER				-				
F Shock absorber - lower bushing F Shock absorber - upper bushing	W31062 W21173		1	2				
F Spring kit - all	WSUZ1R		1		^		Α	Same for F & R - essential vehicle kit refer items marked "A" for contents
F Spring - eye front & shackle bushing F Spring - eye rear bushing	W71456 W71455		1	8			A	
R Shock absorber - upper & lower bushing	W31062		2	2				
R Spring kit - all R Spring - eye front bushing	WSUZ1R W71455		1	4			B	Same for F & R - essential vehicle kit refer items marked "B" for contents
R Spring - eye rear & shackle bushing	W71456		1	8	0		B	
LJ80 1978-12/81 4CYL								For Front Suspension Image refer page 8 image 1 For Rear Suspension Image refer page 8 image 1
CHASSIS CONTROL BUSHINGS & OTHER							1	
F Shock absorber - lower bushing F Shock absorber - upper bushing	W31062 W21173		1	2				
F Spring kit - all	WSUZ1R		1					Same for F & R - essential vehicle kit refer items marked "A" for contents
F Spring - eye front & shackle bushing F Spring - eye rear bushing	W71456 W71455		1	8			A	
R Spring kit - all	WSUZ1R		1				В	Same for F & R - essential vehicle kit refer items marked "B" for contents
R Spring - eye front bushing	WSUZ1R W71455 W71456			4			B B B	Same for F & R - essential vehicle kit refer items marked "B" for contents
R Spring - eye front bushing R Spring - eye rear & shackle bushing SAMURAI SJ410, F10A (JIMNY)	W71455		1				В	For Front Suspension Image refer page 8 image 1
R Spring - eye front bushing R Spring - eye rear & shackle bushing	W71455		1				В	
R Spring - eye front bushing R Spring - eye rear & shackle bushing SAMURAI SJ410, F10A (JIMNY) 6/81-7/88 4CYL CHASSIS CONTROL BUSHINGS & OTHER F Shock absorber - lower bushing	W71455 W71456 W31062		1 1 1 1 1 1	8			В	For Front Suspension Image refer page 8 image 1
R Spring - eye front bushing R Spring - eye rear & shackle bushing SAMURAI SJ410, F10A (JIMNY) 6/81-7/88 4CYL CHASSIS CONTROL BUSHINGS & OTHER	W71455 W71456		1	8			B	For Front Suspension Image refer page 8 image 1
R Spring - eye front bushing R Spring - eye rear & shackle bushing SAMURAI SJ410, F10A (JIMNY) (81-7/88 4CYL CHASSIS CONTROL BUSHINGS & OTHER F Shock absorber - lower bushing F Shock absorber - upper bushing F Spring kit - all F Spring kit - all	W71455 W71456 W31062 W21173 WSUZ1R W71456		1 1 1 1 1 1 1 1 1 1	8 2 4 8	••••••		B B A A	For Front Suspension Image refer page 8 image 1 For Rear Suspension Image refer page 8 image 1
R Spring - eye front bushing R Spring - eye rear & shackle bushing SAMURAI SJ410, F10A (JIMNY) 6/81-7/88 4CYL CHASSIS CONTROL BUSHINGS & OTHER F Shock absorber - lower bushing F Shock absorber - upper bushing F Spring kit - all	W71455 W71456 W31062 W21173 WSUZ1R		1 1 1 1 1 1 1 1 1	8 2 4	0		B B V A	For Front Suspension Image refer page 8 image 1 For Rear Suspension Image refer page 8 image 1
R Spring - eye rear & shackle bushing SAMURAI SJ410, F10A (JIMNY) 6/81-7/88 4CYL CHASSIS CONTROL BUSHINGS & OTHER F Shock absorber - lower bushing F Shock absorber - upper bushing F Spring kit - all F Spring - eye front & shackle bushing F Spring - eye rear bushing F Spring - ink bushing R Shock absorber - upper & lower bushing	W71455 W71456 W31062 W21173 WSUZ1R W71456 W71455 W22120 W31062		1 1 1 1 1 1 1 1 1 1 1 1 2	8 2 4 8 4			B B A A A A	For Front Suspension Image refer page 8 image 1 For Rear Suspension Image refer page 8 image 1 Same for F & R - essential vehicle kit refer items marked "A" for contents
R Spring - eye rear & shackle bushing SAMURAI SJ410, F10A (JIMNY) 6/81-7/88 4CYL CHASSIS CONTROL BUSHINGS & OTHER F Shock absorber - lower bushing F Shock absorber - upper bushing F Spring kit - all F Spring eye front & shackle bushing F Spring - eye rear bushing F Spring - eye rear bushing	W71455 W71456 W31062 W21173 WSUZ1R W71456 W71455 W22120		1 1 1 1 1 1 1 1 1 1 1 1 1	8 2 4 8 4 4			B B A A A A	For Front Suspension Image refer page 8 image 1 For Rear Suspension Image refer page 8 image 1
R Spring - eye rear & shackle bushing SAMURAI SJ410, F10A (JIMNY) 681-788 4CYL CHASSIS CONTROL BUSHINGS & OTHER F Shock absorber - lower bushing F Shock absorber - upper bushing F Spring vertice F Spring vertice F Spring - eye front & shackle bushing F Spring - eye rear bushing F Spring - eye rear bushing R Shock absorber - upper & lower bushing R Shock absorber - upper & lower bushing R Spring vertice Spring vertice Shackle bushing R Spring vertice R Spring vertice R Spring vertice R Spring vertice Shackle bushing <td< td=""><td>W71455 W71456 W31062 W21173 WSUZ1R W71456 W71455 W22120 W31062 W31062 W31062 W31062 W31062 W31062</td><td></td><td>1 1 1 1 1 1 1 1 1 2 1 1 1 1 1 1 1 1</td><td>8 2 4 4 2 2 4 8 8 4 4 2 8</td><td></td><td></td><td>B B A A A A B</td><td>For Front Suspension Image refer page 8 image 1 For Rear Suspension Image refer page 8 image 1 Same for F & R - essential vehicle kit refer items marked "A" for contents Same for F & R - essential vehicle kit refer items marked "B" for contents</td></td<>	W71455 W71456 W31062 W21173 WSUZ1R W71456 W71455 W22120 W31062 W31062 W31062 W31062 W31062 W31062		1 1 1 1 1 1 1 1 1 2 1 1 1 1 1 1 1 1	8 2 4 4 2 2 4 8 8 4 4 2 8			B B A A A A B	For Front Suspension Image refer page 8 image 1 For Rear Suspension Image refer page 8 image 1 Same for F & R - essential vehicle kit refer items marked "A" for contents Same for F & R - essential vehicle kit refer items marked "B" for contents
R Spring - eye front bushing R Spring - eye rear & shackle bushing SAMURAI SJ410, F10A (JIMNY) Ø81-788 4CYL CHASSIS CONTROL BUSHINGS & OTHER F Shock absorber - lower bushing F Shock absorber - upper bushing F Shock absorber - upper bushing F Spring kit - all F Spring - eye front & shackle bushing F Spring - eye rear bushing F Spring - eye rear bushing F Spring - eye rear bushing R Shock absorber - upper & lower bushing R Shock absorber - upper & lower bushing R Spring kit - all R Spring kit - all R Spring - eye front bushing	W71455 W71456 W31062 W21173 WSUZ1R W71456 W71455 W22120 W31062 W31062 WSUZ1R W71455		1 1 1 1 1 1 1 1 1 1 1 2 1 1 1	8 2 4 8 4 4 2 4			B B A A A A B B B	For Front Suspension Image refer page 8 image 1 For Rear Suspension Image refer page 8 image 1 Same for F & R - essential vehicle kit refer items marked "A" for contents Same for F & R - essential vehicle kit refer items marked "B" for contents Suits soft top models Suits soft top models
R Spring - eye front bushing R Spring - eye rear & shackle bushing SAMURAI SJ410, F10A (JIMNY) (617,788 4CYL CHASSIS CONTROL BUSHINGS & OTHER F Shock absorber - lower bushing F Shock absorber - upper bushing F Shock absorber - upper bushing F Spring kit - all F Spring - eye front & shackle bushing F Spring - eye rear bushing R Shock absorber - upper & lower bushing R Shock absorber - upper & lower bushing R Spring - eye rear & shackle bushing R Sway bar - link bushing	W71455 W71456 W71456 W21173 WSUZ1R W71455 W22120 W31062 WSUZ1R W71455 W71455 W71456 W71456 W21173		1 1 1 1 1 1 1 1 1 1 2 1 1 1 1 1 1 1 1 1	8 2 4 4 2 4 4 8 8 4 4 8 4			B B A A A A B B B	For Front Suspension Image refer page 8 image 1 For Rear Suspension Image refer page 8 image 1 Same for F & R - essential vehicle kit refer items marked "A" for contents Same for F & R - essential vehicle kit refer items marked "B" for contents Same for F & R - essential vehicle kit refer items marked "B" for contents Suits soft top models Suits soft top models For Front Suspension Image refer page 8 image 1
R Spring - eye front bushing R Spring - eye rear & shackle bushing SAMURAI SJ410, F10A (JIMNY) Ø81-708 4CYL CHASSIS CONTROL BUSHINGS & OTHER F Shock absorber - lower bushing F Shock absorber - upper bushing F Spring kit - all F Spring - eye front & shackle bushing F Spring - eye rear bushing F Spring - eye rear bushing R Spring kit - all R Spring bushing R Spring - eye rear bushing R Spring eye rear bushing R Spring eye rear bushing R Spring eye rear & shackle bushing R Spring eye rear & shackle bushing R Spring eye rear & shackle bushing R Spring - eye front bushing R Spring - eye rear & shackle bushing R Sway bar - link bushing R Sway bar - link bushing R Sway bar - link bushing	W71455 W71456 W71456 W21173 WSUZ1R W71455 W22120 W31062 WSUZ1R W71455 W71455 W71456 W71456 W21173		1 1 1 1 1 1 1 1 1 1 2 1 1 1 1 1 1 1 1 1	8 2 4 4 2 4 4 8 8 4 4 8 4			B B A A A A B B B	For Front Suspension Image refer page 8 image 1 For Rear Suspension Image refer page 8 image 1 Same for F & R - essential vehicle kit refer items marked "A" for contents Same for F & R - essential vehicle kit refer items marked "B" for contents Same for F & R - essential vehicle kit refer items marked "B" for contents Suits soft top models Suits soft top models
R Spring - eye front bushing R Spring - eye rear & shackle bushing SAMURAI SJ410, F10A (JIMNY) (681-708 4 CYL CHASSIS CONTROL BUSHINGS & OTHER F Shock absorber - lower bushing F Shock absorber - upper bushing F Spring kit - all F Spring - eye rear bushing F Spring - eye rear bushing F Spring - eye rear bushing R Spring - eye rear bushing R Spring - eye rear bushing R Spring - eye front & shackle bushing R Spring - eye front bushing R Spring - eye front bushing R Spring - eye rear & shackle bushing R Sway bar - link eye bushing SAMURAI SJ413, MG410 (JIMNY) 1985-96 4CYL CHASSIS CONTROL BUSHINGS & OTHER F	W71455 W71456 W31062 W21173 WSUZ1R W71456 W71455 W22120 W31062 W31062 W31062		1 1 1 1 1 1 1 1 1 1 1 1 1 1 1 1 1 1 1	8 2 4 4 2 4 8 4 2 2 2			B B A A A A B B B	For Front Suspension Image refer page 8 image 1 For Rear Suspension Image refer page 8 image 1 Same for F & R - essential vehicle kit refer items marked "A" for contents Same for F & R - essential vehicle kit refer items marked "B" for contents Same for F & R - essential vehicle kit refer items marked "B" for contents Suits soft top models Suits soft top models For Front Suspension Image refer page 8 image 1
R Spring - eye front bushing R Spring - eye rear & shackle bushing SAMURAI SJ410, F10A (JIMNY) 081-788 4CYL CHASSIS CONTROL BUSHINGS & OTHER F Shock absorber - lower bushing F Shock absorber - upper bushing F Spring - eye front & shackle bushing F Spring - eye rear bushing F Spring - eye rear bushing F Spring - eye rear bushing R Spring - eye rear bushing R Shock absorber - upper & lower bushing R Spring - eye front bushing R Spring - eye front bushing R Spring - eye front bushing R Spring - eye rear & shackle bushing R Spring - eye rear & shackle bushing R Spring - eye rear & shackle bushing R Sway bar - link bushing SAMURAI SJ413, MG410 (JIMNY) 1985-96 4CYL <td< td=""><td>W71455 W71456 W31062 W21173 WSUZ1R W71455 W22120 W31062 WSUZ1R W71455 W71456 W71456 W71456</td><td>- - - -</td><td>1 1</td><td>8 2 4 4 4 2 4 8 8 4 2</td><td></td><td></td><td>B B A A A A B B B</td><td>For Front Suspension Image refer page 8 image 1 For Rear Suspension Image refer page 8 image 1 Same for F & R - essential vehicle kit refer items marked "A" for contents Same for F & R - essential vehicle kit refer items marked "B" for contents Same for F & R - essential vehicle kit refer items marked "B" for contents Suits soft top models Suits soft top models For Front Suspension Image refer page 8 image 1</td></td<>	W71455 W71456 W31062 W21173 WSUZ1R W71455 W22120 W31062 WSUZ1R W71455 W71456 W71456 W71456	- - - -	1 1	8 2 4 4 4 2 4 8 8 4 2			B B A A A A B B B	For Front Suspension Image refer page 8 image 1 For Rear Suspension Image refer page 8 image 1 Same for F & R - essential vehicle kit refer items marked "A" for contents Same for F & R - essential vehicle kit refer items marked "B" for contents Same for F & R - essential vehicle kit refer items marked "B" for contents Suits soft top models Suits soft top models For Front Suspension Image refer page 8 image 1
R Spring - eye front bushing R Spring - eye rear & shackle bushing SAMURAI SJ410, F10A (JIMNY) 0817788 4CYL CHASSIS CONTROL BUSHINGS & OTHER F Shock absorber - lower bushing F Shock absorber - upper bushing F Spring - eye front & shackle bushing F Spring - eye rear bushing F Spring - eye rear bushing R Spring - eye rear bushing R Spring - eye front bushing R Spring - eye rear & shackle bushing R Spring - eye rear & shackle bushing R Syring - eye rear & shackle bushing R Sway bar - link bushing R Sway bar - link bushing R Sway bar - link eye bushing SAMURAI SJ413, MG410 (JIMNY) 1985-96 4CYL CHASSIS CONTROL BUSHINGS & OTHER F F Shock absorber - upper bushing F Shock absorber - upper bushing	W71455 W71456 W71456 W21173 WSUZ1R W71456 W71455 W22120 W31062 W71456 W71456 W21173 W31062 W71456			8 2 4 4 2 4 8 4 2 2 4 2 4 8			B B A A B B B B B C C C C C C C C C C C	For Front Suspension Image refer page 8 image 1 For Rear Suspension Image refer page 8 image 1 Same for F & R - essential vehicle kit refer items marked "A" for contents Same for F & R - essential vehicle kit refer items marked "B" for contents Same for F & R - essential vehicle kit refer items marked "B" for contents Suits soft top models Suits soft top models For Front Suspension Image refer page 8 image 1 For Rear Suspension Image refer page 8 image 1
R Spring - eye front bushing R Spring - eye rear & shackle bushing SAMURAI SJ410, F10A (JIMNY) Ø81-788 4CYL CHASSIS CONTROL BUSHINGS & OTHER F Shock absorber - lower bushing F Shock absorber - upper bushing F Shock absorber - upper bushing F Spring kit - all F Spring eye front & shackle bushing F Spring - eye rear bushing F Spring - eye rear bushing R Shock absorber - upper & lower bushing R Shock absorber - upper & lower bushing R Shock absorber - upper & lower bushing R Spring - eye front bushing R Spring - eye front bushing R Spring - eye rear & shackle bushing R Sway bar - link bushing SAMURAI SJ413, MG410 (JIMNY) 1935-96 4CYL CHASSIS CONTROL BUSHINGS & OTHER <td< td=""><td>W71455 W71456 W31062 W21173 WSUZ1R W71456 W71455 W71455 W22120 W31062 W31062 W31062 W31062 W31062 W31062</td><td></td><td>1 1</td><td>8 2 4 4 2 4 8 4 4 2 2 4</td><td></td><td></td><td>B B A A A B B B B B C C C C C C C C C C</td><td>For Front Suspension Image refer page 8 image 1 For Rear Suspension Image refer page 8 image 1 Same for F & R - essential vehicle kit refer items marked "A" for contents Same for F & R - essential vehicle kit refer items marked "B" for contents Same for F & R - essential vehicle kit refer items marked "B" for contents Suits soft top models Suits soft top models For Front Suspension Image refer page 8 image 1 For Rear Suspension Image refer page 8 image 1</td></td<>	W71455 W71456 W31062 W21173 WSUZ1R W71456 W71455 W71455 W22120 W31062 W31062 W31062 W31062 W31062 W31062		1 1	8 2 4 4 2 4 8 4 4 2 2 4			B B A A A B B B B B C C C C C C C C C C	For Front Suspension Image refer page 8 image 1 For Rear Suspension Image refer page 8 image 1 Same for F & R - essential vehicle kit refer items marked "A" for contents Same for F & R - essential vehicle kit refer items marked "B" for contents Same for F & R - essential vehicle kit refer items marked "B" for contents Suits soft top models Suits soft top models For Front Suspension Image refer page 8 image 1 For Rear Suspension Image refer page 8 image 1
R Spring - eye front bushing R Spring - eye rear & shackle bushing SAMURAI SJ410, F10A (JIMNY) Ø81-708 4CYL CHASSIS CONTROL BUSHINGS & OTHER F Shock absorber - lower bushing F Shock absorber - lower bushing F Shock absorber - upper bushing F Spring + eye front & shackle bushing F Spring - eye rear bushing F Spring - eye rear bushing R Spring - eye rear bushing R Spring - eye front bushing R Spring - eye rear & shackle bushing R Spring - eye rear & shackle bushing R Spring - eye rear & shackle bushing R Sway bar - link bushing F	W71455 W71456 W71456 W21173 WSUZ1R W71456 W71455 W22120 W31062 W71455 W21173 W31062 W71456 W71455 W71456 W71455 W71456 W71455			8 2 4 4 2 4 4 2 4 8 4 2 2 4 8 4 4			B B A A B B B B B B C C C C C C C C C C	For Front Suspension Image refer page 8 image 1 For Rear Suspension Image refer page 8 image 1 Same for F & R - essential vehicle kit refer items marked "A" for contents Same for F & R - essential vehicle kit refer items marked "B" for contents Same for F & R - essential vehicle kit refer items marked "B" for contents Suits soft top models Suits soft top models For Front Suspension Image refer page 8 image 1 For Rear Suspension Image refer page 8 image 1 Same for F & R - essential vehicle kit refer items marked "A" for contents
R Spring - eye front bushing R Spring - eye rear & shackle bushing SAMURAI SJ410, F10A (JIMNY) Ø81-708 4CYL CHASSIS CONTROL BUSHINGS & OTHER F Shock absorber - lower bushing F Shock absorber - lower bushing F Shock absorber - upper bushing F Spring kit - all F Spring - eye rear bushing F Spring - eye rear bushing R Spring eye rear bushing R Shock absorber - upper & lower bushing R Spring eye rear & lower bushing R Spring eye rear & shackle bushing R Spring eye front bushing R Spring - eye rear & shackle bushing R Sway bar - link bushing R Sway bar - link bushing SAMURAI SJ413, MG410 (JIMNY) 1935-96 4CYL CHASSIS CONTROL BUSHINGS & OTHER F F Shock absorber - upper bushing F Shock absorber - upper bu	W71455 W71456 W71456 W21173 WSUZ1R W71456 W71455 W22120 W31062 W21173 W31062 W31062 W31062 W31062 W31062 W31062 W31062 W31062 W31062 W31062 W31062 W31062 W31062 W31062		1 1	8 2 4 4 2 4 4 2 4 4 2 2 4 8 8 4 4 4			B B A A B B B B B C C C C C C C C C C C	For Front Suspension Image refer page 8 image 1 For Rear Suspension Image refer page 8 image 1 Same for F & R - essential vehicle kit refer items marked "A" for contents Same for F & R - essential vehicle kit refer items marked "B" for contents Same for F & R - essential vehicle kit refer items marked "B" for contents Suits soft top models Suits soft top models For Front Suspension Image refer page 8 image 1 For Rear Suspension Image refer page 8 image 1
R Spring - eye front bushing R Spring - eye rear & shackle bushing SAMURAI SJ410, F10A (JIMNY) (81-7/88 4CYL CHASSIS CONTROL BUSHINGS & OTHER F Shock absorber - lower bushing F Shock absorber - upper bushing F Shock absorber - upper bushing F Spring + eye front & shackle bushing F Spring - eye rear bushing F Spring - eye rear bushing R Shock absorber - upper & lower bushing R Spring - eye rear & lower bushing R Spring + eye front bushing R Spring - eye rear & shackle bushing R Spring - eye front bushing R Spring - eye rear & shackle bushing R Spring - eye front bushing R Sway bar - link bushing SAMURAI SJ413, MG410 (JIMNY) 1385-96 4CYL CHASSIS CONTROL BUSHINGS & OTHER F F Shock absorber - upper bushing F Shock absorber - upper bushi	W71455 W71456 W71456 W71456 W21173 WSUZ1R W71455 W2120 W31062 W71455 W71455 W71455 W71455 W21173 W31062		1 1	8 2 4 4 2 4 8 4 4 2 2 4 8 8 4 4 2 4 4 4 4			B B A A A A A B B B C C C C C C C C C C	For Front Suspension Image refer page 8 image 1 For Rear Suspension Image refer page 8 image 1 Same for F & R - essential vehicle kit refer items marked "A" for contents Same for F & R - essential vehicle kit refer items marked "B" for contents Same for F & R - essential vehicle kit refer items marked "B" for contents Suits soft top models Suits soft top models For Front Suspension Image refer page 8 image 1 For Rear Suspension Image refer page 8 image 1 Same for F & R - essential vehicle kit refer items marked "A" for contents Same for F & R - essential vehicle kit refer items marked "A" for contents Suits 1.0L models - same for F & R - essential vehicle kit refer items marked "B"
R Spring - eye front bushing R Spring - eye rear & shackle bushing SAMURAI SJ410, F10A (JIMNY) (841-788 4CYL CHASSIS CONTROL BUSHINGS & OTHER F Shock absorber - lower bushing F Shock absorber - lower bushing F Shock absorber - upper bushing F Spring - eye front & shackle bushing F Spring - eye rear bushing F Syring - eye rear bushing R Spring - eye front bushing R Syring - eye front bushing R Sway bar - link bushing R Sway bar - link bushing R Sway bar - link bushing F Shock absorber - upper bushing F Shock absorber - lower bushing F Shock absorber - upper bushing F Shock absorber - upper bushing F Shock absorber - upper bushing F <td>W71455 W71456 W71456 W21173 WSUZ1R W71456 W71455 W22120 W31062 W21173 W31062 W31062 W31062 W31062 W31062 W31062 W31062 W31062 W31062 W31062 W31062 W31062 W31062 W31062</td> <td></td> <td>1 1</td> <td>8 2 4 4 2 4 4 2 4 4 2 4 4 2 4 4 2</td> <td></td> <td></td> <td>B B A A B B B B B B C C C C C C C C C C</td> <td>For Front Suspension Image refer page 8 image 1 For Rear Suspension Image refer page 8 image 1 Same for F & R - essential vehicle kit refer items marked "A" for contents Same for F & R - essential vehicle kit refer items marked "B" for contents Suits soft top models Suits soft top models Suits soft top models For Front Suspension Image refer page 8 image 1 For Rear Suspension Image refer page 8 image 1 Same for F & R - essential vehicle kit refer items marked "A" for contents Suits 1.0L models - same for F & R - essential vehicle kit refer items marked "B" Suits 1.0L models - same for F & R - essential vehicle kit refer items marked "B"</td>	W71455 W71456 W71456 W21173 WSUZ1R W71456 W71455 W22120 W31062 W21173 W31062 W31062 W31062 W31062 W31062 W31062 W31062 W31062 W31062 W31062 W31062 W31062 W31062 W31062		1 1	8 2 4 4 2 4 4 2 4 4 2 4 4 2 4 4 2			B B A A B B B B B B C C C C C C C C C C	For Front Suspension Image refer page 8 image 1 For Rear Suspension Image refer page 8 image 1 Same for F & R - essential vehicle kit refer items marked "A" for contents Same for F & R - essential vehicle kit refer items marked "B" for contents Suits soft top models Suits soft top models Suits soft top models For Front Suspension Image refer page 8 image 1 For Rear Suspension Image refer page 8 image 1 Same for F & R - essential vehicle kit refer items marked "A" for contents Suits 1.0L models - same for F & R - essential vehicle kit refer items marked "B" Suits 1.0L models - same for F & R - essential vehicle kit refer items marked "B"
R Spring - eye front bushing R Spring - eye rear & shackle bushing SAMURAI SJ410, F10A (JIMNY) (681-708 4 CYL CHASSIS CONTROL BUSHINGS & OTHER F Shock absorber - lower bushing F Shock absorber - lower bushing F Shock absorber - upper bushing F Spring kit - all F Spring - eye rear bushing F Sway bar - link bushing R Spring - eye rear bushing R Spring - eye front bushing R Spring - eye front bushing R Spring - eye front bushing R Spring - eye rear & shackle bushing R Spring - eye rear & shackle bushing R Spring - eye rear & shackle bushing R Sway bar - link bushing R Sway bar - link bushing R Sway bar - link bushing F Shock absorber - upper bushing <td< td=""><td>W71455 W71456 W71456 W21173 WSUZ1R W71456 W71455 W22120 W31062 W21173 W31062 W21173 W31062 W31062 W21173 W31062 W31062 W21173 W31062 W3100 W31062 W3100 W31062 W31062 W3100 W31062 W3100 W31062 W3100</td><td></td><td>1 1</td><td>8 2 4 4 2 4 4 2 2 4 4 2 2 4 4 2 2 4 4 4 2 2 4 8 8 4 4 4 2 2 4 8 8 8 4 8 8 8 8</td><td></td><td></td><td>B B A A A A A B B B C C C C C C C C C C</td><td>For Front Suspension Image refer page 8 image 1 For Rear Suspension Image refer page 8 image 1 Same for F & R - essential vehicle kit refer items marked "A" for contents Same for F & R - essential vehicle kit refer items marked "B" for contents Suits soft top models Suits soft top models For Front Suspension Image refer page 8 image 1 For Rear Suspension Image refer page 8 image 1 Same for F & R - essential vehicle kit refer items marked "A" for contents Suits soft top models For Front Suspension Image refer page 8 image 1 Suits 1.0L models - same for F & R - essential vehicle kit refer items marked "B" for contents 39.8mm OD - suits 1.0L models For Front Suspension Image refer page 9 image 5</td></td<>	W71455 W71456 W71456 W21173 WSUZ1R W71456 W71455 W22120 W31062 W21173 W31062 W21173 W31062 W31062 W21173 W31062 W31062 W21173 W31062 W3100 W31062 W3100 W31062 W31062 W3100 W31062 W3100 W31062 W3100		1 1	8 2 4 4 2 4 4 2 2 4 4 2 2 4 4 2 2 4 4 4 2 2 4 8 8 4 4 4 2 2 4 8 8 8 4 8 8 8 8			B B A A A A A B B B C C C C C C C C C C	For Front Suspension Image refer page 8 image 1 For Rear Suspension Image refer page 8 image 1 Same for F & R - essential vehicle kit refer items marked "A" for contents Same for F & R - essential vehicle kit refer items marked "B" for contents Suits soft top models Suits soft top models For Front Suspension Image refer page 8 image 1 For Rear Suspension Image refer page 8 image 1 Same for F & R - essential vehicle kit refer items marked "A" for contents Suits soft top models For Front Suspension Image refer page 8 image 1 Suits 1.0L models - same for F & R - essential vehicle kit refer items marked "B" for contents 39.8mm OD - suits 1.0L models For Front Suspension Image refer page 9 image 5
R Spring - eye front bushing R Spring - eye rear & shackle bushing SAMURAI SJ410, F10A (JIMNY) (81-7/88 4CYL CHASSIS CONTROL BUSHINGS & OTHER F Shock absorber - lower bushing F Shock absorber - lower bushing F Shock absorber - upper bushing F Spring - eye front & shackle bushing F Spring - eye rear bushing F Spring - eye rear bushing R Shock absorber - upper & lower bushing R Spring - eye rear & shackle bushing R Syring - eye front bushing R Sway bar - link bushing R Sway bar - link bushing F Shock absorber - upper bushing F Sprin	W71455 W71456 W71456 W71456 W21173 WSUZ1R W71455 W71455 W22120 W31062 W21173 W31062 W21173 W31062 W21173 W31062 W21173 W31062 W21173 W31062 W2120 W31062 W31062 W31062 W31062		1 1	8 2 4 4 2 4 4 2 2 4 4 2 2 4 4 2 2 4 4 4 2 2 4 8 8 4 4 4 2 2 4 8 8 8 4 8 8 8 8			B B A A A A A B B B C C C C C C C C C C	For Front Suspension Image refer page 8 image 1 For Rear Suspension Image refer page 8 image 1 Same for F & R - essential vehicle kit refer items marked "A" for contents Same for F & R - essential vehicle kit refer items marked "B" for contents Suits soft top models Suits soft top models Suits soft top models For Front Suspension Image refer page 8 image 1 For Rear Suspension Image refer page 8 image 1 Same for F & R - essential vehicle kit refer items marked "A" for contents Suits 1.0L models - same for F & R - essential vehicle kit refer items marked "B" Suits 1.0L models - same for F & R - essential vehicle kit refer items marked "B"
R Spring - eye front bushing R Spring - eye rear & shackle bushing SAMURAI SJ410, F10A (JIMNY) (81-708 4 CYL CHASSIS CONTROL BUSHINGS & OTHER F Shock absorber - lower bushing F Shock absorber - lower bushing F Shock absorber - upper bushing F Spring kit - all F Spring - eye rear bushing F Spring - eye rear bushing R Shock absorber - upper & lower bushing R Spring - eye rear & lower bushing R Spring - eye rear & shackle bushing R Syring - eye rear & shackle bushing R Syring - eye rear & shackle bushing R Sway bar - link bushing R Sway bar - link bushing SAMURAI SJ413, MG410 (JIMNY) 1935-96 4 CYL CHASSIS CONTROL BUSHINGS & OTHER F F Shock absorber - upper bushing F Shock absorber - upper bushing F S	W71455 W71456 W71456 W71456 W21173 WSUZ1R W71455 W2120 W31062 W71455 W21455 W71455 W71455 W21173 W31062	Jan-13		8 2 4 4 4 4 2 4 4 8 4 2 4 8 4 4 2 4 8 4 2 4 8 4 4 2 4 8 4 4 2 4 8 4 4 2 4 8 8 4 4 2 8 8 8 8 8 8 8 8 8 8 8 8 8			B B A A A A A B B B C C C C C C C C C C	For Front Suspension Image refer page 8 image 1 For Rear Suspension Image refer page 8 image 1 Same for F & R - essential vehicle kit refer items marked "A" for contents Same for F & R - essential vehicle kit refer items marked "B" for contents Suits soft top models Suits soft top models For Front Suspension Image refer page 8 image 1 For Rear Suspension Image refer page 8 image 1 Same for F & R - essential vehicle kit refer items marked "A" for contents Suits 1.0L models - same for F & R - essential vehicle kit refer items marked "A" for contents Suits 1.0L models - same for F & R - essential vehicle kit refer items marked "B" for contents Same Tor F Suspension Image refer page 9 image 5 For Fort Suspension Image refer page 9 image 5 Standard replacement
R Spring - eye front bushing R Spring - eye rear & shackle bushing SAMURAI SJ410, F10A (JIMNY) (81-7/88 4CYL CHASSIS CONTROL BUSHINGS & OTHER F Shock absorber - lower bushing F Shock absorber - upper bushing F Shock absorber - upper bushing F Spring kit - all F Spring - eye rear bushing F Spring - eye rear bushing R Shock absorber - upper & lower bushing R Spring kit - all R Spring eye front bushing R Spring - eye rear & shackle bushing R Spring - eye front bushing R Sway bar - link bushing R Sway bar - link bushing SAMURAI SJ413, MG410 (JIMNY) 1385-96 4CYL CHASSIS CONTROL BUSHINGS & OTHER F F Shock absorber - upper bushing F Spring - eye rear bushing F Shock absorber - upper & lower bushing <t< td=""><td>W71455 W71456 W71456 W71456 W21173 WSUZ1R W71455 W71455 W2120 W31062 W21173 W31062 W21173 W31062</td><td>Jan-13</td><td>1 1</td><td>8 2 4 4 4 2 4 4 2 4 4 2 4 4 2 4 4 2 4 4 4 2 4 4 4 2 4 4 4 2 4 4 4 4 2 4 4 4 4 4 4 4 4 4 4 4 4 4</td><td></td><td></td><td>B B A A A A A B B B C C C C C C C C C C</td><td>For Front Suspension Image refer page 8 image 1 For Rear Suspension Image refer page 8 image 1 Same for F & R - essential vehicle kit refer items marked "A" for contents Same for F & R - essential vehicle kit refer items marked "B" for contents Same for F & R - essential vehicle kit refer items marked "B" for contents Suits soft top models Suits soft top models Suits soft top models For Front Suspension Image refer page 8 image 1 For Rear Suspension Image refer page 8 image 1 Same for F & R - essential vehicle kit refer items marked "A" for contents Suits 1.0L models - same for F & R - essential vehicle kit refer items marked "B" for contents 39.8mm OD - suits 1.0L models For Front Suspension Image refer page 9 image 5 For Rear Suspension Image refer page 9 image 5</td></t<>	W71455 W71456 W71456 W71456 W21173 WSUZ1R W71455 W71455 W2120 W31062 W21173 W31062 W21173 W31062	Jan-13	1 1	8 2 4 4 4 2 4 4 2 4 4 2 4 4 2 4 4 2 4 4 4 2 4 4 4 2 4 4 4 2 4 4 4 4 2 4 4 4 4 4 4 4 4 4 4 4 4 4			B B A A A A A B B B C C C C C C C C C C	For Front Suspension Image refer page 8 image 1 For Rear Suspension Image refer page 8 image 1 Same for F & R - essential vehicle kit refer items marked "A" for contents Same for F & R - essential vehicle kit refer items marked "B" for contents Same for F & R - essential vehicle kit refer items marked "B" for contents Suits soft top models Suits soft top models Suits soft top models For Front Suspension Image refer page 8 image 1 For Rear Suspension Image refer page 8 image 1 Same for F & R - essential vehicle kit refer items marked "A" for contents Suits 1.0L models - same for F & R - essential vehicle kit refer items marked "B" for contents 39.8mm OD - suits 1.0L models For Front Suspension Image refer page 9 image 5 For Rear Suspension Image refer page 9 image 5
R Spring - eye rear & shackle bushing SAMURAI SJ410, F10A (JIMNY) SAMURAI SJ410, F10A (JIMNY) SMURAI SJ410, F10A (JIMNY) SMURAI SJ410, F10A (JIMNY) SMURAI SJ410, F10A (JIMNY) SMURAI SJ410, F10A (JIMNY) SMT SMT F Shock absorber - lower bushing F Spring eye rear bushing F Spring - eye rear bushing F Spring - eye rear bushing R Spring - eye rear bushing R Spring - eye front bushing R Spring - eye front bushing R Spring - eye rear & shackle bushing R Spring - eye rear & shackle bushing R Sway bar - link bushing F Shock absorber - upper bushing F Shock absorber - upper bushing F Shock absorber - upper bushing F Spring + eye front & shackle bushing F Spring + eye front & shackle bushing F Spring + eye front & shackl	W71455 W71456 W71456 W71456 W21173 WSUZ1R W71456 W71455 W71456 W71456 W71456 W71456 W71456 W71456 W21173 W31062	Jan-13 Jan-13	1 1	8 2 4 4 4 4 4 2 2 4 4 2 2 4 4 2 2 4 4 4 2 2 4 4 4 4 4 4 4 4 4 4 4 4 4			B B A A A A A B B B C C C C C C C C C C	For Front Suspension Image refer page 8 image 1 For Rear Suspension Image refer page 8 image 1 Same for F & R - essential vehicle kit refer items marked "A" for contents Same for F & R - essential vehicle kit refer items marked "B" for contents Suits soft top models Suits soft top models For Front Suspension Image refer page 8 image 1 For Rear Suspension Image refer page 8 image 1 Same for F & R - essential vehicle kit refer items marked "A" for contents Suits 1.0L models - same for F & R - essential vehicle kit refer items marked "A" for contents Suits 1.0L models - same for F & R - essential vehicle kit refer items marked "B" for contents Same Tor F Suspension Image refer page 9 image 5 For Fort Suspension Image refer page 9 image 5 Standard replacement
R Spring - eye front bushing R Spring - eye rear & shackle bushing SAMURAI SJ410, F10A (JIMNY) Ø81-708 4CYL CHASSIS CONTROL BUSHINGS & OTHER F Shock absorber - lower bushing F Shock absorber - lower bushing F Shock absorber - upper bushing F Spring kit - all F Spring - eye rear bushing F Sway bar - link bushing R Spring - eye rear bushing R Spring - eye front bushing R Sway bar - link bushing R Sway bar - link bushing R Sway bar - link bushing F Shock absorber - upper bushing F Spring - ey	W71455 W71456 W71456 W71456 W21173 WSUZ1R W71455 W71455 W22120 W31062 W21173 W31062 W21173 W31062 W21173 W31062 W21173 W31062 W21173 W31062 W21173 W31062 W21173 W31062 W3107 W300 W300 W300 W300 W300 W300 W300 W3	Jan-13	1 1	8 2 4 4 4 4 2 4 4 2 4 4 4 2 4 4 4 2 4 4 4 2 4 4 4 2 4 4 4 4 4 4 4 4 4 4 4 4 4			B B A A A A A B B B C C C C C C C C C C	For Front Suspension Image refer page 8 image 1 For Rear Suspension Image refer page 8 image 1 Same for F & R - essential vehicle kit refer items marked "A" for contents Same for F & R - essential vehicle kit refer items marked "B" for contents Suits soft top models Suits soft top models For Front Suspension Image refer page 8 image 1 For Rear Suspension Image refer page 8 image 1 Same for F & R - essential vehicle kit refer items marked "A" for contents Suits 1.0L models - same for F & R - essential vehicle kit refer items marked "A" for contents Suits 1.0L models - same for F & R - essential vehicle kit refer items marked "B" for contents Same Tor F Suspension Image refer page 9 image 5 For Fort Suspension Image refer page 9 image 5 Standard replacement
R Spring - eye front bushing R Spring - eye rear & shackle bushing SAMURAI SJ410, F10A (JIMNY) (81-7/88 4CYL CHASSIS CONTROL BUSHINGS & OTHER F Shock absorber - lower bushing F Shock absorber - upper bushing F Shock absorber - upper bushing F Spring kit - all F Spring - eye rear bushing F Spring - eye rear bushing R Spring - eye rear bushing R Spring - eye rear & lower bushing R Spring - eye rear & lower bushing R Spring - eye rear & shackle bushing R Spring - eye rear & shackle bushing R Spring - eye front bushing R Spring - eye rear & shackle bushing R Sway bar - link bushing R Sway bar - link bushing SAMURAI SJ413, MG410 (JIMNY) 1935-96 4CYL CHASSIS CONTROL BUSHINGS & OTHER F F Shock absorber - upper bushing F Shock absorber - upper bushing F Spring - eye rear bushing F Spring - eye front bushing	W71455 W71456 W71456 W71456 W21173 WSUZ1R W71455 W71455 W2120 W31062 W3107 W31062 W3107 W	Jan-13 Jan-13 Jan-13	1 1	8 2 4 4 4 4 4 2 4 4 4 2 4 4 4 4 4 4 4 4 4 4 4 4 4			B B A A A A A B B B C C C C C C C C C C	For Front Suspension Image refer page 8 image 1 For Rear Suspension Image refer page 8 image 1 Same for F & R - essential vehicle kit refer items marked "A" for contents Same for F & R - essential vehicle kit refer items marked "B" for contents Suits soft top models Suits soft top models For Front Suspension Image refer page 8 image 1 For Rear Suspension Image refer page 8 image 1 Same for F & R - essential vehicle kit refer items marked "A" for contents Suits 1.0L models - same for F & R - essential vehicle kit refer items marked "A" for contents Suits 1.0L models - same for F & R - essential vehicle kit refer items marked "B" for contents Same Tor F Suspension Image refer page 9 image 5 For Fort Suspension Image refer page 9 image 5 Standard replacement
R Spring - eye front bushing R Spring - eye rear & shackle bushing SAMURAI SJ410, F10A (JIMNY) Ø81-708 4CYL CHASSIS CONTROL BUSHINGS & OTHER F Shock absorber - lower bushing F Shock absorber - lower bushing F Shock absorber - upper bushing F Spring kit - all F Spring - eye rear bushing F Sway bar - link bushing R Spring - eye rear bushing R Spring - eye front bushing R Sway bar - link bushing R Sway bar - link bushing R Sway bar - link bushing F Shock absorber - upper bushing F Spring - ey	W71455 W71456 W71456 W71456 W21173 WSUZ1R W71455 W71455 W22120 W31062 W21173 W31062 W21173 W31062 W21173 W31062 W21173 W31062 W21173 W31062 W21173 W31062 W21173 W31062 W3107 W300 W300 W300 W300 W300 W300 W300 W3	Jan-13 Jan-13	1 1	8 2 4 4 4 4 2 4 4 2 4 4 4 2 4 4 4 2 4 4 4 2 4 4 4 2 4 4 4 4 4 4 4 4 4 4 4 4 4		x	B B A A A A A B B B C C C C C C C C C C	For Front Suspension Image refer page 8 image 1 For Rear Suspension Image refer page 8 image 1 Same for F & R - essential vehicle kit refer items marked "A" for contents Same for F & R - essential vehicle kit refer items marked "B" for contents Suits soft top models Suits soft top models For Front Suspension Image refer page 8 image 1 For Rear Suspension Image refer page 8 image 1 Same for F & R - essential vehicle kit refer items marked "A" for contents Suits 1.0L models - same for F & R - essential vehicle kit refer items marked "A" for contents Suits 1.0L models - same for F & R - essential vehicle kit refer items marked "B" for contents Same Tor F Suspension Image refer page 9 image 5 For Fort Suspension Image refer page 9 image 5 Standard replacement

LOC Description	Whiteline Part #	ΕΤΑ	Kits Req	# in Pack	Key Service	Alignment	Veh Kit	Notes
SUZUKI cont. VITARA SE416, SV420, SV620 (ESCUDO) 7/88-8/00 4/6CYL CHASSIS CONTROL BUSHINGS & OTHER								For Front Suspension Image refer page 9 image 16 For Rear Suspension Image refer page 9 image 17
F Camber adj bolt kit - 12mm F Sway bar - link lower bushing	KCA412 W21173		1	2	~~ ~	Х		Adds +/- 1.5° camber
VITARA SV620 (ESCUDO, LEVANTE, MAZDA PROCEED) 4/95-9/99 6CYL					Ĵ,			For Front Suspension Image refer page 9 image 16 For Rear Suspension Image refer page 9 image 17
CHASSIS CONTROL BUSHINGS & OTHER	W21173			4				For real Suspension image relef page 5 image 17
F Sway bar - link lower bushing VITARA GRAND	W21173			4	0			For Front Suspension Image refer page 9 image 16
1988-03 4/6CYL CHASSIS CONTROL BUSHINGS & OTHER								For Rear Suspension Image refer page 9 image 17
F Camber adj bolt kit - 12mm F Sway bar - link upper bushing	KCA412 W21173		1	2		Х		Adds +/- 1.5° camber
VITARA GRAND 2003-ON 4/6CYL								For Front Suspension Image refer page 9 image 16 For Rear Suspension Image refer page 9 image 17
CHASSIS CONTROL BUSHINGS & OTHER F Sway bar - link upper bushing	W21173		11	4	~~~ ~			
R Shock absorber - upper bushing X-90	W21172		1		-			For Front Suspension Image refer page 9 image 16
4/96-5/98 4CYL CHASSIS CONTROL BUSHINGS & OTHER								For Rear Suspension Image refer page 9 image 17
F Sway bar - link lower bushing	W21173		1	4				
F Sway bar - link upper bushing TOYOTA	W21200		1	8	00			
HILUX 4 RUNNER 4WD LEAF SPRING FRONT & REAR HILUX 4 RUNNER 1ST GENERATION LN60, YN60 (SURF) 4W	VD		_		~			For Front Suspension Image refer page 8 image 1
7/84-10/85 4CYL CHASSIS CONTROL BUSHINGS & OTHER								For Rear Suspension Image refer page 8 image 1
F Shock absorber - upper bushing	W21172	—	1	4	— ——			Suits rear eye & shackle length - 75mm, essential vehicle kit refer items marked
F Spring kit - all F Spring - eve front bushing	WTOY5F W71041		1	4			A A	"A" for contents
F Spring - eye rear & shackle bushing	W71041		2	4	0-0			Length - 75mm
F Spring - eye rear & shackle bushing F Steering - damper bushing	W71093 W22120		2	4	~ ~			Length - 102mm
R Spring kit - all R Spring - eye front/rear & shackle bushing	WTOY5F W71041		1	4			B	Essential rear vehicle kit refer items marked "B" for contents
HILUX 4 RUNNER 4WD IFS FRONT & LEAF SPRING REAR								
HILUX 4 RUNNER 1ST GENERATION LN61, YN63 (SURF) 4V 11/85-9/89 4CYL	VD							For Front Suspension Image refer page 8 image 13 For Rear Suspension Image refer page 8 image 1
CHASSIS CONTROL BUSHINGS & OTHER F Control arm - lower inner bushing	W52813		2	2	0			
F Control arm - upper inner front bushing	W51690		1	2	00			
F Control arm - upper inner rear bushing F Shock absorber - upper bushing	W51691 W21172		1	2	~ ~			
F Sway bar - link assembly F Sway bar - link bushing	W21807S W21135		1	2 8				Vehicle specific link kit incl. h/duty rods, nuts, washers & bushings
F Sway bar - link washers R Spring kit - all	KW2 WTOY5F		1	8				Cupped washers only no bushings Essential rear vehicle kit refer items marked "A" for contents
R Spring - eye front/rear & shackle bushing	W71041		3	4	00		Α	
HILUX 4 RUNNER 4WD IFS FRONT & COIL SPRING REAR HILUX 4 RUNNER 2ND GENERATION LN130, RN130, VZN13								
10/89-10/95 4/6CYL	0, YN130 <mark>(SU</mark> F	RF) 2WD /	4WD					For Front Suspension Image refer page 8 image 13 For Rear Suspension Image refer page 8 image 12
10/89-10/95 4/6CYL CHASSIS CONTROL BUSHINGS & OTHER F Control arm - lower inner bushing	W52813	RF) 2WD/	2	2	<u> </u>			
10/89-10/95 4/6CYL CHASSIS CONTROL BUSHINGS & OTHER F Control arm - lower inner bushing F Control arm - upper inner front bushing F Control arm - upper inner rear bushing	W52813 W51690 W51691	RF) 2WD/	2 1 1	2 2 2	0			
10/89-10/85 4/6CYL CHASSIS CONTROL BUSHINGS & OTHER F Control arm - lower inner bushing F Control arm - upper inner front bushing	W52813 W51690	RF) 2WD/	2	2 2 2				
10/89-10/89-4/6CYL CHASSIS CONTROL BUSHINGS & OTHER F Control arm - lower inner bushing F Control arm - upper inner front bushing F Control arm - upper inner rear bushing F Shock absorber - upper bushing F Sway bar - link bushing F Sway bar - mount bushing 24mm	W52813 W51690 W51691 W21172	RF) 2WD/	2 1 1 1	2 2 2 4 4 2				
10/89-10/895 4/6CYL CHASSIS CONTROL BUSHINGS & OTHER F Control arm - lower inner bushing F Control arm - upper inner rear bushing F Shock absorber - upper bushing F Sway bar - link bushing F Sway bar - nount bushing 24mm F Sway bar - mount bushing 25mm R Panhard rod - bushing	W52813 W51690 W51691 W21172 W21173 W21058 W21212 W83387	RF) 2WD/4	2 1 1 1 1 1 1 1 1 1	2 2 4 4 2 2 4				
10/89-10/895 4/6CYL CHASSIS CONTROL BUSHINGS & OTHER F Control arm - lower inner bushing F Control arm - upper inner front bushing F Control arm - upper inner rear bushing F Shock absorber - upper bushing F Sway bar - link bushing F Sway bar - ink bushing 24mm F Sway bar - mount bushing 25mm R Panhard rod - bushing R Shock absorber - lower bushing R Shock absorber - upper bushing	W52813 W51690 W51691 W21172 W21173 W21058 W21058 W21212 W83387 W31088 W21172		2 1 1 1 1 1 1 1 1 1 1 1 1	2 2 4 4 2 2 4 4 4 4 4				For Rear Suspension Image refer page 8 image 12
10/89-10/895 4/6CYL CHASSIS CONTROL BUSHINGS & OTHER F Control arm - lower inner bushing F Control arm - upper inner rear bushing F Shock absorber - upper bushing F Sway bar - link bushing 24mm F Sway bar - nount bushing 25mm R Panhard rod - bushing R Shock absorber - upper bushing R Shock absorber - lower bushing R Shock absorber - lower bushing R Shock absorber - link bushing R Sway bar - link bushing R Sway bar - link bushing	W52813 W51690 W51691 W21172 W21173 W21058 W21212 W83387 W31088 W21172 W83387 W31088 W21172 W21014 W31704		2 1 1 1 1 1 1 1 1 1 1 1 1 1 1 1 1 1	2 2 4 4 2 2 4 4 4 4 4 8 4				For Rear Suspension Image refer page 8 image 12
10/89-10/895 4/6CYL CHASSIS CONTROL BUSHINGS & OTHER F Control arm - lower inner bushing F Control arm - upper inner front bushing F Control arm - upper inner rear bushing F Shock absorber - upper bushing F Sway bar - link bushing F Sway bar - mount bushing 24mm F Sway bar - mount bushing 25mm R Panhard rod - bushing R Shock absorber - upper bushing R Sway bar - link bushing 1mm	W52813 W51690 W51691 W21172 W21173 W21058 W21212 W83387 W31088 W21172 W21014 W21014 W21014 KW2 W21105	Oct-12	2 1 1 1 1 1 1 1 1 1 1 1 1 1 1 1 1 1 1 1	2 2 4 4 2 2 4 4 4 4 4 8 8 2				For Rear Suspension Image refer page 8 image 12
10/89-10/95 4/6CYL CHASSIS CONTROL BUSHINGS & OTHER F Control arm - lower inner front bushing F Control arm - upper inner rear bushing F Shock absorber - upper bushing F Sway bar - link bushing F Sway bar - nount bushing 24mm F Sway bar - mount bushing 25mm R Shock absorber - upper bushing R Shock absorber - lower bushing R Shock absorber - upper bushing R Shock absorber - upper bushing R Shock absorber - lower bushing R Sway bar - link bushing	W52813 W51690 W51691 W21172 W21173 W21058 W21212 W83387 W31088 W21172 W21014 W21014 W21014 KW2 W21105	Oct-12	2 1 1 1 1 1 1 1 1 1 1 1 1 1 1 1 1 1 1 1	2 2 4 4 2 2 4 4 4 4 4 8 8 2				For Rear Suspension Image refer page 8 image 12 Suits LN130, RN130 models Suits VZN130, YN130 models Cupped washers only no bushings For Front Suspension Image refer page 8 image 13
10/89-10/95 4/6CYL CHASSIS CONTROL BUSHINGS & OTHER F Control arm - lower inner bushing F Control arm - upper inner rear bushing F Shock absorber - upper bushing F Sway bar - link bushing 24mm F Sway bar - mount bushing 25mm R Panhard rod - bushing R Shock absorber - upper bushing R Shock absorber - lower bushing R Shock absorber - upper bushing R Shock absorber - lower bushing R Shock absorber - lower bushing R Sway bar - link bushing R Sway bar - nount bushing 21mm HILUX 4 RUNNER 3RD GENERATION KDN185, KZN185, RZN 11/95-02 4/6CYL CHASSIS CONTROL BUSHINGS & OTHER	W52813 W51690 W51691 W21172 W21173 W21058 W21212 W83387 W31088 W21172 W21014 W31704 KW2 W21105 W21105 V185, VZN18#	Oct-12	2 1 1 1 1 1 1 1 1 1 1 1 1 1 1 1 2 WD/2	2 2 2 4 4 4 2 2 4 4 4 4 8 8 4 8 2 4 WD				For Rear Suspension Image refer page 8 image 12
10/89-10/95 4/6CYL CHASSIS CONTROL BUSHINGS & OTHER F Control arm - lower inner bushing F Control arm - upper inner front bushing F Control arm - upper inner rear bushing F Shock absorber - upper bushing F Sway bar - nount bushing 24mm F Sway bar - mount bushing 25mm R Panhard rod - bushing R Shock absorber - upper bushing R Sway bar - link bushing 21mm HILUX 4 RUNNER 3RD GENERATION KDN185, KZN185, RZN 11/95-02 4/6CYL CHASSIS CONTROL BUSHINGS & OTHER F Control arm - lower inner bushing F Steering - rack & pinion mount bushing	W52813 W51690 W51691 W21172 W21058 W21212 W83387 W31088 W21172 W21014 W31704 KW2 W21105 V185, V2N18#	Oct-12	2 1 1 1 1 1 1 1 1 1 1 1 1 1 1 1 1 1 1 1	2 2 2 4 4 2 2 4 4 4 4 8 8 4 8 2 4 WD				For Rear Suspension Image refer page 8 image 12 Suits LN130, RN130 models Suits VZN130, YN130 models Cupped washers only no bushings For Front Suspension Image refer page 8 image 13
10/89-10/895 4/6CYL CHASSIS CONTROL BUSHINGS & OTHER F Control arm - upper inner front bushing F Control arm - upper inner rear bushing F Shock absorber - upper bushing F Sway bar - link bushing 24mm F Sway bar - mount bushing 25mm R Panhard rod - bushing 25mm R Shock absorber - upper bushing R Shock absorber - lower bushing R Shock absorber - upper bushing R Shock absorber - lower bushing R Shock absorber - upper bushing R Sway bar - link bushing R Sway bar - link bushing R Sway bar - link bushing R Sway bar - nount bushing 21mm HILUX 4 RUNNER 3RD GENERATION KDN185, KZN185, RZN 11/95-02 4/6CYL CHASSIS CONTROL BUSHINGS & OTHER F Control arm - lower inner bushing F Sway bar - link bushing F Sway bar - link bushing F Sontrol bushing 5. F Control arm - lower inner bushing F Control arm - lower inner bushing	W52813 W51690 W51691 W21172 W21173 W21058 W21212 W83387 W31088 W21172 W21014 W31704 KW2 W21105 V21014 W31704 KW2 W21105 V21105 W21172 W23369	Oct-12 Oct-12 Oct-12 Oct-12 Oct-12	2 1 1 1 1 1 1 1 1 1 1 1 1 1 1 1 1 1 1 1	2 2 4 4 4 2 2 4 4 4 4 8 8 4 4 5 5 4 2				For Rear Suspension Image refer page 8 image 12 Suits LN130, RN130 models Suits LN130, YN130 models Suits VZN130, YN130 models Cupped washers only no bushings For Front Suspension Image refer page 8 image 13 For Rear Suspension Image refer page 8 image 12 Contains both driver & passenger's side bushings Suits large bracket (bracket height = 38mm)
10/89-10/95 4/6CYL CHASSIS CONTROL BUSHINGS & OTHER F Control arm - lower inner bushing F Control arm - upper inner front bushing F Control arm - upper inner rear bushing F Shock absorber - upper bushing F Sway bar - nount bushing 24mm F Sway bar - nount bushing 25mm R Panhard rod - bushing R Shock absorber - upper bushing R Sway bar - link bushing 21mm HILUX 4 RUNNER 3RD GENERATION KDN185, KZN185, RZN11/95-02 4/6CYL CHASSIS CONTROL BUSHINGS & OTHER F Control arm - lower inner bushing F Steering - rack & pinion mount bushing F Sway bar - link bushing F Sway bar - mount bushing 25mm F Sway bar - link bushing F Sway bar - link bushing F Sway bar - link	W52813 W51690 W51691 W21172 W21058 W21212 W83387 W31088 W21172 W21014 W31704 W21014 W31704 W21014 W31704 W21015 V185, V2N18# W533377 W12978 W21172 W2369 W22598 W83374	Oct-12	2 1 1 1 1 1 1 1 1 1 1 1 1 1 1 1 1 1 1 1	2 2 2 4 4 4 4 4 4 4 4 8 8 2 4 4 0 5 4 4 2 2 4 4 0 0 10 10 10 10 10 10 10 10 10 10 10 10				For Rear Suspension Image refer page 8 image 12 Suits LN130, RN130 models Suits LN130, YN130 models Suits VZN130, YN130 models Cupped washers only no bushings For Front Suspension Image refer page 8 image 13 For Rear Suspension Image refer page 8 image 12
10/89-10/95 4/6CYL CHASSIS CONTROL BUSHINGS & OTHER F Control arm - lower inner bushing F Control arm - upper inner rear bushing F Shock absorber - upper bushing F Sway bar - link bushing F Sway bar - nount bushing 24mm F Sway bar - mount bushing 25mm R Panhard rod - bushing R Shock absorber - upper bushing R Sway bar - link bushing R Sway bar - link bushing R Sway bar - nount bushing 21mm HLUX 4 RUNNER 3RD GENERATION KDN185, KZN185, RZN 11/95-02 4/6CYL CHASSIS CONTROL BUSHINGS & OTHER F Control arm - lower inner bushing F Sway bar - inney bushing F Sway bar - link bushing F Sway bar - link bushing F Sway bar - link bushing F Sw	W52813 W51690 W51691 W21172 W21173 W21058 W21212 W83387 W31088 W21172 W21014 W31704 W21014 W21014 W21014 W21014 W2105 W2105 W2105 W2105 W22598	Oct-12 Oct-12 Oct-12 Oct-12 Oct-12	2 1 1 1 1 1 1 1 1 1 1 1 1 1 1 1 1 1 1 1	2 2 2 4 4 4 4 4 4 4 4 8 2 4 4 4 5 4 4 2 2				For Rear Suspension Image refer page 8 image 12 Suits LN130, RN130 models Suits LN130, YN130 models Suits VZN130, YN130 models Cupped washers only no bushings For Front Suspension Image refer page 8 image 13 For Rear Suspension Image refer page 8 image 12 Contains both driver & passenger's side bushings Suits large bracket (bracket height = 38mm)
10/89-10/95 4/6CYL CHASSIS CONTROL BUSHINGS & OTHER F Control arm - lower inner bushing F Control arm - upper inner front bushing F Control arm - upper inner rear bushing F Shock absorber - upper bushing F Sway bar - link bushing F Sway bar - link bushing F Sway bar - mount bushing 25mm R Panhard rod - bushing R Shock absorber - lower bushing R Shock absorber - upper bushing R Sway bar - link bushing R Sway bar - link bushing R Sway bar - link bushing 21mm HILUX 4 RUNNER 3RD GENERATION KDN185, KZN185, RZN 11/95-02 4/6CYL CHASSIS CONTROL BUSHINGS & OTHER F Control arm - lower inner bushing F Steering - rack & pinion mount bushing F Sway bar - nount bushing 25mm F Sway bar - nount bushing 25mm F Sway bar - mount bushing 26mm	W52813 W51690 W51691 W21172 W21173 W21058 W21212 W83387 W31088 W21172 W21014 W31704 KW2 W21105 V185, VZN16# W53377 W12978 W21172 W23369 W22598 W83374 W31487	Oct-12 Oct-12 Oct-12 Oct-12 Oct-12	2 1 1 1 1 1 1 1 1 1 1 1 1 1 1 1 1 1 1 1	2 2 2 4 4 2 2 4 4 4 4 4 4 8 8 4 4 5 5 4 4 2 2 2 4 4 4			Α	For Rear Suspension Image refer page 8 image 12 Suits LN130, RN130 models Suits LN130, YN130 models Suits VZN130, YN130 models Cupped washers only no bushings For Front Suspension Image refer page 8 image 13 For Rear Suspension Image refer page 8 image 12 Contains both driver & passenger's side bushings Suits large bracket (bracket height = 38mm)

APPLICATION LISTING

	Activate more grip.								
		Whiteline		eq	ick	e	nent	it	
LOC	Description	Part #	ETA	its R	in Pa	(ey Service	vlignment	əh Kit	Notes
τογο	TA cont.			Ÿ	#	s, K	AI	Š	
HILUX	4 RUNNER 4TH GENERATION (SURF) 4WD								For Front Suspension Image refer page 8 image 13
	99 4/6CYL SIS CONTROL BUSHINGS & OTHER								For Rear Suspension Image refer page 8 image 12
F&R	Vehicle Enhancement Kit	WTOY8X		1					Essential vehicle kit refer items marked "A" for contents
F	Control Arm kit - all Control arm - lower inner front & rear bushing	WTOY8FX W53312		1	4	~		B A,B	Essential front vehicle kit refer items marked "B" for contents
F	Control arm - upper inner bushing	W53313		1		Ő		.,_	Standard replacement
F	Control arm - upper inner bushing (camber correction)	W53270		1	4		х	A,B	Adds +/- 0.75° camber - suits raised vehicles
F	Diff - mount bushing	W93385		1	6				Front & rear mounts
F	Steering - rack & pinion mount bushing Panhard rod - complete adjustable assembly	W13373 W83384	Oct-12	1	4		х		Heavy duty off - car adjustable - complete assembly with 85mm adjustment
R	Panhard rod - bushing	W83383		1	4	\sim	~	Α	
	Trailing arm - complete lower arm assembly Trailing arm - lower bushing	W63096 W63380		1	2			Α	Heavy duty
	Trailing arm - upper bushing	W63215		1	8			Ā	
	4 RUNNER 5TH GENERATION (SURF) 4WD DN 4/6CYL								For Front Suspension Image refer page 8 image 13
	SIS CONTROL BUSHINGS & OTHER								For Rear Suspension Image refer page 8 image 12
	Vehicle Enhancement Kit	WTOY8X		1					Essential vehicle kit refer items marked "A" for contents
F	Control Arm kit - all Control arm - lower inner front & rear bushing	WTOY8FX W53312		1	4			B A,B	Essential front vehicle kit refer items marked "B" for contents
F	Control arm - upper inner bushing	W53313		1	4	°			Standard replacement
F	Control arm - upper inner bushing (camber correction)	W53270		1	4		х	A,B	Adds +/- 0.75° camber - suits raised vehicles
F	Diff - mount bushing	W93385		1	6				Front & rear mounts
F	Steering - rack & pinion mount bushing Panhard rod - complete adjustable assembly	W13373 W83384	Oct-12	1			х		Heavy duty off - car adjustable - complete assembly with 85mm adjustment
R	Panhard rod - bushing	W83383		1	4	\sim	~	Α	
R R	Trailing arm - complete lower arm assembly Trailing arm - lower bushing	W63096 W63380		1	2	~		Α	Heavy duty
	Trailing arm - upper bushing	W63215		1	8	ŏ		A	
нштх	4WD LEAF SPRING FRONT & REAR								
HILUX	LN36, 46, RN36, 46 4WD								For Front Suspension Image refer page 8 image 1
	0/83 4CYL SIS CONTROL BUSHINGS & OTHER								For Rear Suspension Image refer page 8 image 1
	Shock absorber - upper bushing	W21172		1	4				
F	Spring kit - all Spring - eye front & rear bushing	WTOY7F W71041		1	4	~~~ ~		A	Essential front vehicle kit refer items marked "A" for contents
F	Spring - eye front & rear bushing Spring - shackle bushing	W71041 W71093		1	4			A	
F	Steering - damper bushing Sway bar - link bushing	W22120 W21014		1		Ő			
F	Sway bar - link washers	KW2		1	8				Cupped washers only no bushings
R	Shock absorber - upper & lower bushing	W31062 WTOY5F		2	2				
R R	Spring kit - all Spring - eye front/rear & shackle bushing	WT0Y5F W71041		1	4			B	Essential rear vehicle kit refer items marked "B" for contents
HILUX	LN65, YN65, 67 4WD								For Front Suspension Image refer page 8 image 1
	9/88 4CYL SIS CONTROL BUSHINGS & OTHER								For Rear Suspension Image refer page 8 image 1
F	Shock absorber - upper bushing	W21172		1	4				
F	Spring kit - all Spring - eye front & rear bushing	WTOY7F W71041		1	4	~~~ ~		A	Essential front vehicle kit refer items marked "A" for contents
F	Spring - shackle bushing	W71093		1	4	0-0		Α	
F	Steering - damper bushing Shock absorber - upper & lower bushing	W22120 W31062		1	4				
R	Spring kit - all	WTOY5F		1				В	Essential rear vehicle kit refer items marked "B" for contents
	Spring - eye front/rear & shackle bushing RN105, LN106 4WD	W71041		3	4			В	For Front Suspension Image refer page 8 image 1
10/88-	11/97 4CYL								For Rear Suspension Image refer page 8 image 1
CHAS F	SIS CONTROL BUSHINGS & OTHER Shock absorber - lower bushing	W31088		1	4	[
F	Shock absorber - lower bushing Shock absorber - upper bushing	W21172		1	4			L	
F	Spring kit - all	WTOY7F		1		~		-	Essential front vehicle kit refer items marked "A" for contents
F	Spring - eye front & rear bushing Spring - shackle bushing	W71041 W71093		2	4			A	
F	Steering - damper bushing	W22120		1	4	~			To chassis
F	Sway bar - link bushing Sway bar - link washers	W21135 KW2		1	8 8	~~ ~		-	Cupped washers only no bushings
F	Sway bar - mount bushing 25mm	W21212		1	2				
R R	Shock absorber - upper & lower bushing Spring kit - all	W31088 WTOY5F		2	4	+		В	Essential rear vehicle kit refer items marked "B" for contents
	Spring - eye front/rear & shackle bushing	W71041		3	4	0		В	
HILLIN	4WD IFS FRONT & LEAF SPRING REAR								
HILUX	LN107, 111 RN106, 110, 111 4WD								For Front Suspension Image refer page 8 image 13
	12/97 4CYL SIS CONTROL BUSHINGS & OTHER								For Rear Suspension Image refer page 8 image 1
F	Control arm - lower inner bushing	W52813		2	2				
F	Control arm - upper inner front bushing	W51690 W51691		1		Ĵ			
F	Control arm - upper inner rear bushing Shock absorber - upper bushing	W51691 W21172		1	2	 o			
F	Sway bar - link assembly	W21807S		1					Vehicle specific link kit incl. h/duty rods, nuts, washers & bushings
F	Sway bar - link bushing Sway bar - link washers	W21135 KW2		1	8 8	~ ~			Cupped washers only no bushings
F	Sway bar - mount bushing 24mm	W21058		1	2				
F	Sway bar - mount bushing 25mm Shock absorber - upper & lower bushing	W21212 W31088		1		+			
R	Spring kit - all	WTOY5R		1		~			Essential rear vehicle kit refer items marked "A" for contents
R R	Spring - eye front bushing Spring - eye rear bushing	W71506 W71041		1	4			A	
R	Spring - shackle bushing	W71694		1	4			A	

	Description	Whiteline Part #	ΕΤΑ	Kits Req	# in Pack	Key Service	Alignment	Veh Kit	Notes
HILU) 11/97	X KZN165 LN167, 172, RZN169, 174, VZN167 4WD 7-4/05 4CYL								For Front Suspension Image refer page 8 image 13 For Rear Suspension Image refer page 8 image 1
	SSIS CONTROL BUSHINGS & OTHER	14/500 / 0			0				
F	Control arm - lower inner bushing Control arm - upper inner front bushing	W52813 W51690	_	2	2				
F	Control arm - upper inner rear bushing	W51691		1	2				
F	Shock absorber - upper bushing	W21173		1	4				
F	Sway bar - link assembly	W21807S		1	2	°			Vehicle specific link kit incl. h/duty rods, nuts, washers & bushings
F	Sway bar - link bushing	W21014		1	8	Ô			
F	Sway bar - link washers Sway bar - mount bushing 25mm	KW2 W21212		1	8				Cupped washers only no bushings
R	Sway bar - mount busning 25mm Shock absorber - upper & lower bushing	W21212 W31062		2	2				
R	Spring kit - all	WTOY5R		1	2			Α	Essential rear vehicle kit refer items marked "A" for contents
R	Spring - eye front bushing	W71506		1	4	\sim		Α	
R	Spring - eye rear bushing	W71041		1	4	Ĵ		Α	
R	Spring - shackle bushing	W71694		1	4	00		Α	
R	Sway bar - link bushing X AUV GGN25R, KUN26R 4WD	W31704		1	4	0			For Front Supportion Image refer note 9 image 12
	ON 4/6CYL								For Front Suspension Image refer page 8 image 13 For Rear Suspension Image refer page 8 image 1
	SSIS CONTROL BUSHINGS & OTHER								r of Real Suspension image refer page of image r
F	Control Arm kit - all	WTOY8FX		1				Α	Essential front vehicle kit refer items marked "A" for contents
F	Control arm - lower inner front & rear bushing	W53312		1	4	Ů		Α	
F	Control arm - upper inner bushing	W53313		1	4	Ô			Standard replacement
F	Control arm - upper inner bushing (camber correction)	W53270		1	4		х	Α	Adds +/- 0.75° camber - suits raised vehicles
R	Spring kit - all	WTOY8R		1				в	Essential rear vehicle kit refer items marked "B" for contents
R	Spring - eye front bushing	W1018K W73254		1	4			B	
	Spring - eye rear & shackle bushing	W73255		1	8	õ		В	
	<u> </u>								
	DCRUISER 40 SERIES (F = PETROL, B & H = DIESEL)								
	DCRUISER BJ40, 42, FJ40, 45, HJ45, 47 -12/84 4/6CYL								For Front Suspension Image refer page 8 image 1
	SSIS CONTROL BUSHINGS & OTHER								For Rear Suspension Image refer page 8 image 1
	Shock absorber - upper & lower bushing	W31062		2	2				
F	Spring - eye front/rear & shackle bushing	W71041		3					Suits models 8/80 - on
F	Spring - eye front/rear & shackle bushing	W71042		1		0			Suits models 8/80 - on
R	Shock absorber - upper & lower bushing	W31062		2	2				
R	Spring kit - all	WTOY5F		1				Α	Suits 30mm OD 35mm L bushing - essential rear vehicle kit refer items marked
						\sim			"A" for contents
R R	Spring - eye front/rear & shackle bushing Spring - eye front/rear & shackle bushing	W71041 W71042		3	4 12			Α	30mm OD, 35mm L 35mm OD
R	Sway bar - link bushing	W22107		2	4				Sonin OD Suits models 1/79 - on
ANC 1/72 CHAS	DCRUISER 50 SERIES (F = PETROL) DCRUISER FJ55 41180 6CYL SSIS CONTROL BUSHINGS & OTHER								For Front Suspension Image refer page 8 image 1 For Rear Suspension Image refer page 8 image 1
	Shock absorber - lower bushing	W31062		1	2				
F	Shock absorber - upper bushing	W21173		1	4				
R R	Shock absorber - upper & lower bushing Sway bar - link bushing	W31062 W22107		2	2	~~ ~			Suits models 1/79 - on
	Gway bai - iink bushing	1122101		-		• •			
ANC	DCRUISER 60 SERIES (F = PETROL, H = DIESEL) DCRUISER FJ60, 62, HJ60, 61, 62								For Front Suspension Image refer page 8 image 1
ANC 1/80	DCRUISER FJ60, 62, HJ60, 61, 62)-12/91 6CYL								For Front Suspension Image refer page 8 image 1 For Rear Suspension Image refer page 8 image 1
ANC 1/80 HAS	DCRUISER FJ60, 62, HJ60, 61, 62 D-12/91 6CYL SSIS CONTROL BUSHINGS & OTHER	W31062		1	2				For Rear Suspension Image refer page 8 image 1
ANC 1/80 <mark>HAS</mark>	DCRUISER FJ60, 62, HJ60, 61, 62)-12/91 6CYL	W31062 W31088		1	2				For Front Suspension Image refer page 8 image 1 For Rear Suspension Image refer page 8 image 1 Suits FJ60, 62 models to - 8/87 Suits FJ62 9/87 - on & HJ60, 61, 62 models
AND 1/80 HAS F F F	DCRUISER FJ60, 62, HJ60, 61, 62 J-12/91 6CYL SSIS CONTROL BUSHINGS & OTHER Shock absorber - lower bushing Shock absorber - lower bushing Shock absorber - upper bushing	W31088 W31487		1 1	4 4				For Rear Suspension Image refer page 8 image 1 Suits FJ60, 62 models to - 8/87
AND 1/80 F F F F	DCRUISER FJ60, 62, HJ60, 61, 62 12/91 6CYL SSIS CONTROL BUSHINGS & OTHER Shock absorber - lower bushing Shock absorber - lower bushing Shock absorber - upper bushing Spring - eye front/rear & shackle bushing	W31088 W31487 W71042		1 1 1	4 4 12	00			For Rear Suspension Image refer page 8 image 1 Suits FJ60, 62 models to - 8/87
AND 1/80 F F F F F	DCRUISER FJ60, 62, HJ60, 61, 62 J-12/91 6CYL SSIS CONTROL BUSHINGS & OTHER Shock absorber - lower bushing Shock absorber - lower bushing Shock absorber - upper bushing Spring - eye front/rear & shackle bushing Sway bar - link bushing	W31088 W31487 W71042 W21014		1 1 1	4 4 12 8	0			For Rear Suspension Image refer page 8 image 1 Suits FJ60, 62 models to - 8/87 Suits FJ62 9/87 - on & HJ60, 61, 62 models
AND 1/80 F F F F F F	DCRUISER FJ60, 62, HJ60, 61, 62)-12/91 6CYL SSIS CONTROL BUSHINGS & OTHER Shock absorber - lower bushing Shock absorber - upper bushing Shock absorber - upper bushing Spring - eye front/rear & shackle bushing Sway bar - link bushing Sway bar - link washers	W31088 W31487 W71042 W21014 KW2		1 1 1 1	4 4 12 8 8				For Rear Suspension Image refer page 8 image 1 Suits FJ60, 62 models to - 8/87
AND 1/80 F F F F F F F	DCRUISER FJ60, 62, HJ60, 61, 62)-12/91 6CYL SSIS CONTROL BUSHINGS & OTHER Shock absorber - lower bushing Shock absorber - lower bushing Shock absorber - upper bushing Shock absorber - upper bushing Shock absorber - upper bushing Shock absorber - link washers Sway bar - link washers Sway bar - mount bushing 23mm	W31088 W31487 W71042 W21014 KW2 W22119		1 1 1 1 1	4 4 12 8 8 2				For Rear Suspension Image refer page 8 image 1 Suits FJ60, 62 models to - 8/87 Suits FJ62 9/87 - on & HJ60, 61, 62 models Cupped washers only no bushings
AND 1/80 F F F F F R	DCRUISER FJ60, 62, HJ60, 61, 62 9-12/91 6CYL SSIS CONTROL BUSHINGS & OTHER Shock absorber - lower bushing Shock absorber - upper bushing Shock absorber - upper bushing Spring - eye front/rear & shackle bushing Sway bar - link bushing Sway bar - link washers Sway bar - nount bushing 23mm Shock absorber - upper & lower bushing	W31088 W31487 W71042 W21014 KW2 W22119 W31062		1 1 1 1 1 2	4 12 8 8 2 2				For Rear Suspension Image refer page 8 image 1 Suits FJ60, 62 models to - 8/87 Suits FJ62 9/87 - on & HJ60, 61, 62 models Cupped washers only no bushings Suits models to - 7/87
AND 1/80 F F F F F F F	DCRUISER FJ60, 62, HJ60, 61, 62 12/91 6CYL SSIS CONTROL BUSHINGS & OTHER Shock absorber - lower bushing Shock absorber - upper bushing Shock absorber - upper bushing Sway bar - link bushing Sway bar - link bushing Sway bar - link washers Sway bar - mount bushing 23mm Shock absorber - upper & lower bushing Shock absorber - upper & lower bushing	W31088 W31487 W71042 W21014 KW2 W22119		1 1 1 1 1 2 2	4 4 12 8 8 2 2 4				For Rear Suspension Image refer page 8 image 1 Suits FJ60, 62 models to - 8/87 Suits FJ62 9/87 - on & HJ60, 61, 62 models Cupped washers only no bushings
AND 1/80 F F F F F F F R R	DCRUISER FJ60, 62, HJ60, 61, 62 9-12/91 6CYL SSIS CONTROL BUSHINGS & OTHER Shock absorber - lower bushing Shock absorber - upper bushing Shock absorber - upper bushing Spring - eye front/rear & shackle bushing Sway bar - link bushing Sway bar - link washers Sway bar - nount bushing 23mm Shock absorber - upper & lower bushing	W31088 W31487 W71042 W21014 KW2 W22119 W31062 W31088		1 1 1 1 1 2	4 4 12 8 8 2 2 4 12				For Rear Suspension Image refer page 8 image 1 Suits FJ60, 62 models to - 8/87 Suits FJ62 9/87 - on & HJ60, 61, 62 models Cupped washers only no bushings Suits models to - 7/87
AND 1/80 F F F F F F R R R R R	DCRUISER FJ60, 62, HJ60, 61, 62)-1291 6CYL SSIS CONTROL BUSHINGS & OTHER Shock absorber - lower bushing Shock absorber - upper bushing Spring - eye front/rear & shackle bushing Sway bar - link bushing Sway bar - link bushing Sway bar - nount bushing 23mm Shock absorber - upper & lower bushing Shock absorber - upper & lower bushing Shork absorber - upper & lower bushing Shork absorber - upper & lower bushing Shork absorber - upper & lower bushing	W31088 W31487 W71042 W21014 KW2 W22119 W31062 W31088 W71042		1 1 1 1 2 2 1	4 12 8 8 2 2 4 12 4				For Rear Suspension Image refer page 8 image 1 Suits FJ60, 62 models to - 8/87 Suits FJ62 9/87 - on & HJ60, 61, 62 models Cupped washers only no bushings Suits models to - 7/87
AND 1/80 F F F F F F F F R R R R R R R R	DCRUISER FJ60, 62, HJ60, 61, 62 9-12/91 6CYL SSIS CONTROL BUSHINGS & OTHER Shock absorber - lower bushing Shock absorber - lower bushing Shock absorber - upper bushing Shock absorber - upper bushing Shock absorber - upper bushing Sway bar - link bushing Sway bar - nount bushing 23mm Shock absorber - upper & lower bushing Sway bar - ink bushing Sway bar - link bushing Sway bar - nount bushing 23mm	W31088 W31487 W71042 W21014 KW2 W22119 W31062 W31088 W71042 W22107 W22107		1 1 1 1 2 2 1 2 1	4 12 8 8 2 2 4 12 4				For Rear Suspension Image refer page 8 image 1 Suits FJ60, 62 models to - 8/87 Suits FJ62 9/87 - on & HJ60, 61, 62 models Cupped washers only no bushings Suits models to - 7/87 Suits models 7/87 - on
AND 1/80 F F F F F F F R R R R R R AND (85-	DCRUISER FJ60, 62, HJ60, 61, 62 (-12)91 6CYL SSIS CONTROL BUSHINGS & OTHER Shock absorber - lower bushing Shock absorber - upper bushing Shock absorber - upper bushing Smay bar - link bushing Sway bar - link washers Sway bar - link washers Sway bar - nount bushing 23mm Shock absorber - upper & lower bushing Shock absorber - upper & lower bushing Sway bar - link bushing Sway bar - link bushing Sway bar - link bushing 23mm DCRUISER 70 SERIES COIL SPRING FRONT & REAR (R DCRUISER BUNDERA LJ70, RJ70 (PRADO NZ) 12/91 4CYL	W31088 W31487 W71042 W21014 KW2 W22119 W31062 W31088 W71042 W22107 W22107		1 1 1 1 2 2 1 2 1	4 12 8 8 2 2 4 12 4				For Rear Suspension Image refer page 8 image 1 Suits FJ60, 62 models to - 8/87 Suits FJ62 9/87 - on & HJ60, 61, 62 models Cupped washers only no bushings Suits models to - 7/87 Suits models 7/87 - on
AND 1/80 HAS F F F F F F F F R R R R R R R R R R R R R	DCRUISER FJ60, 62, HJ60, 61, 62 (-12)91 6CYL SSIS CONTROL BUSHINGS & OTHER Shock absorber - lower bushing Shock absorber - upper bushing Shock absorber - upper bushing Synay bar - link bushing Sway bar - link washers Sway bar - nount bushing 23mm Shock absorber - upper & lower bushing Shock absorber - upper & lower bushing Sway bar - link bushing Sway bar - link bushing Sway bar - mount bushing 23mm DCRUISER 70 SERIES COIL SPRING FRONT & REAR (R DCRUISER BUNDERA LJ70, RJ70 (PRADO NZ)	W31088 W31487 W71042 W21014 KW2 W22119 W31062 W31088 W71042 W22107 W22107	- = DIESE	1 1 1 1 2 2 1 2 1	4 12 8 8 2 2 4 12 4				For Rear Suspension Image refer page 8 image 1 Suits FJ60, 62 models to - 8/87 Suits FJ62 9/87 - on & HJ60, 61, 62 models Cupped washers only no bushings Suits models to - 7/87 Suits models 7/87 - on Suits models 7/87 - on - small bracket (bracket height = 32mm) For Front Suspension Image refer page 9 image 5
AND 1/80 F F F F F F F F F F F R R R R R R R R	DCRUISER FJ60, 62, HJ60, 61, 62 -12/91 6CYL SSIS CONTROL BUSHINGS & OTHER Shock absorber - lower bushing Shock absorber - upper bushing Shock absorber - upper bushing Sway bar - link bushing Sway bar - link bushing 23mm Shock absorber - upper & lower bushing Shock absorber - u	W31088 W31487 W71042 W21014 KW2 W31062 W31062 W31088 W71042 W22107 W22119 = PETROL, L		1 1 1 1 2 2 1 2 1 1	4 4 12 8 8 8 2 2 4 12 4 2	Ů Ů			For Rear Suspension Image refer page 8 image 1 Suits FJ60, 62 models to - 8/87 Suits FJ62 9/87 - on & HJ60, 61, 62 models Cupped washers only no bushings Suits models to - 7/87 Suits models 7/87 - on Suits models 7/87 - on - small bracket (bracket height = 32mm) For Front Suspension Image refer page 9 image 5
AND 1/80 F F F F F F F F F F R R R R R R R R R R R R R	DCRUISER FJ60, 62, HJ60, 61, 62 -12/91 6CYL SSIS CONTROL BUSHINGS & OTHER Shock absorber - lower bushing Shock absorber - upper bushing Spring - eye front/rear & shackle bushing Sway bar - link bushing Sway bar - link bushing Sway bar - nount bushing 23mm Shock absorber - upper & lower bushing Shock absorber - upper & lower bushing Shock absorber - upper & lower bushing Shork absorber - upper & lower bushing Shock absorber - uppe	W31088 W31487 W71042 W21014 KW2 W22119 W31088 W71042 W22107 W22107 W22119 = PETROL, L		1 1 1 1 1 2 2 1 1 2 1 1 5 L)	4 4 12 8 8 2 2 4 12 4 2 2 4 12 4 2	Å Å		Α	For Rear Suspension Image refer page 8 image 1 Suits FJ60, 62 models to - 8/87 Suits FJ62 9/87 - on & HJ60, 61, 62 models Cupped washers only no bushings Suits models to - 7/87 Suits models 7/87 - on Suits models 7/87 - on - small bracket (bracket height = 32mm) For Front Suspension Image refer page 9 image 5
AND 1/80 F F F F F F F F F F R R R R R R R R R R R R R	DCRUISER FJ60, 62, HJ60, 61, 62)-12/91 6CYL SSIS CONTROL BUSHINGS & OTHER Shock absorber - lower bushing Shock absorber - upper bushing Shock absorber - upper bushing Smay bar - link bushing Sway bar - link washers Sway bar - link washers Sway bar - nount bushing 23mm Shock absorber - upper & lower bushing Shock absorber - upper & lower bushing DCRUISER BUNDERA LJ70, RJ70 (PRADO NZ) 12/91 4CYL SIS CONTROL BUSHINGS & OTHER Leading arm - to chassis bushing	W31088 W31487 W71042 W21014 KW2 W31062 W31088 W71042 W22107 W22107 W22119 = PETROL, L W63415 W81429 W83393 W31207	Jan-12	1 1 1 1 1 2 2 1 2 1 2 1 2 1 1 1 1 1 1 1	4 4 12 8 8 2 2 4 12 4 2 2 4 4 2 2 4 4 4 4 4 8			Α	For Rear Suspension Image refer page 8 image 1 Suits FJ60, 62 models to - 8/87 Suits FJ62 9/87 - on & HJ60, 61, 62 models Cupped washers only no bushings Suits models to - 7/87 Suits models 7/87 - on Suits models 7/87 - on - small bracket (bracket height = 32mm) For Front Suspension Image refer page 9 image 5 For Rear Suspension Image refer page 9 image 5
AND 1/80 F F F F F F F F F F F F F F F F F F F	DCRUISER FJ60, 62, HJ60, 61, 62 -12/21 6CYL SSIS CONTROL BUSHINGS & OTHER Shock absorber - lower bushing Shock absorber - upper bushing Spring - eye front/rear & shackle bushing Sway bar - link bushing Sway bar - link bushing Shock absorber - upper & lower bushing Sway bar - nount bushing 23mm DCRUISER 70 SERIES COIL SPRING FRONT & REAR (R DCRUISER BUNDERA LJ70, RJ70 (PRADO NZ) 12/91 4CYL SSIS CONTROL BUSHINGS & OTHER Leading arm - font/centre to diff bushing Leading arm - to chassis bushing Panhard rod - bushing Shock absorber - upper & lower bushing	W31088 W31487 W71042 W21014 KW2 W22119 W31062 W31088 W71042 W22107 W22107 W22119 = PETROL, L W63415 W81429 W83393 W31207 W31207	Jan-12	1 1 1 1 1 2 2 1 2 1 2 1 1 2 1 1 1 1 1 1	4 4 12 8 8 2 2 4 12 4 2 2 4 4 2 2 4 4 4 4 4 8 8 8	Å Å Å		Α	For Rear Suspension Image refer page 8 image 1 Suits FJ60, 62 models to - 8/87 Suits FJ62 9/87 - on & HJ60, 61, 62 models Cupped washers only no bushings Suits models to - 7/87 Suits models 7/87 - on Suits models 7/87 - on - small bracket (bracket height = 32mm) For Front Suspension Image refer page 9 image 5 For Rear Suspension Image refer page 9 image 5 Suits models to - 8/87
AND HAS F F F F F F F F F F F F F F F F F F F	DCRUISER FJ60, 62, HJ60, 61, 62 >12/91 6CYL SSIS CONTROL BUSHINGS & OTHER Shock absorber - lower bushing Shock absorber - lower bushing Shock absorber - upper bushing Shock absorber - upper bushing Sway bar - link bushing Sway bar - link washers Sway bar - nount bushing 23mm Shock absorber - upper & lower bushing Shock absorber - upper & lower bushing Sway bar - link bushing Sway bar - link bushing Sway bar - nount bushing 23mm DCRUISER 70 SERIES COIL SPRING FRONT & REAR (R DCRUISER BUNDERA LJ70, RJ70 (PRADO NZ) 12/91 4CYL SSIS CONTROL BUSHINGS & OTHER Leading arm - font/centre to diff bushing Leading arm - to chassis bushing Panhard rod - bushing Sway bar - link bushing Sway bar - link bushing Sway bar - link bushing	W31088 W31487 W71042 W21014 KW2 W31062 W31088 W71042 W22107 W22107 W22107 W22107 W22107 W22107 W22107 W22107 W22107 W31207 KW2	Jan-12	1 1 1 1 1 2 2 1 1 2 1 1 2 1 1 2 1 1 1 1	4 4 12 8 8 2 2 4 12 4 2 2 4 4 2 2 4 4 4 4 4 8 8 8 8 8			Α	For Rear Suspension Image refer page 8 image 1 Suits FJ60, 62 models to - 8/87 Suits FJ62 9/87 - on & HJ60, 61, 62 models Cupped washers only no bushings Suits models to - 7/87 Suits models 7/87 - on Suits models 7/87 - on - small bracket (bracket height = 32mm) For Front Suspension Image refer page 9 image 5 For Rear Suspension Image refer page 9 image 5 Suits models to - 8/87 Cupped washers only no bushings
AND 1/80 F F F F F F F F F F F F F	DCRUISER FJ60, 62, HJ60, 61, 62 >12/31 6CYL SSIS CONTROL BUSHINGS & OTHER Shock absorber - lower bushing Shock absorber - lower bushing Shock absorber - upper bushing Shock absorber - upper bushing Sway bar - link bushing Sway bar - link washers Sway bar - nount bushing 23mm Shock absorber - upper & lower bushing Shock absorber - upper & lower bushing Sway bar - link bushing Sway bar - link bushing Sway bar - mount bushing 23mm DCRUISER 70 SERIES COIL SPRING FRONT & REAR (R DCRUISER BUNDERA LJ70, RJ70 (PRADO NZ) 12/31 4CYL SSIS CONTROL BUSHINGS & OTHER Leading arm - font/centre to diff bushing Leading arm - to chassis bushing Panhard rod - bushing Sway bar - link washers Sway bar - mount bushing 23mm	W31088 W31487 W71042 W21014 KW2 W31062 W31088 W71042 W22107 W22107 W22119 = PETROL, L W63415 W81429 W83393 W31207 W31207 W31207 KW2 W22119	Jan-12	1 1 1 1 1 2 2 1 1 2 1 1 2 1 1 2 1 1 1 1	4 4 12 8 8 2 2 4 12 4 2 2 4 4 2 2 4 4 4 4 4 8 8 8 8 8 8 2			Α	For Rear Suspension Image refer page 8 image 1 Suits FJ60, 62 models to - 8/87 Suits FJ62 9/87 - on & HJ60, 61, 62 models Cupped washers only no bushings Suits models to - 7/87 Suits models 7/87 - on Suits models 7/87 - on - small bracket (bracket height = 32mm) For Front Suspension Image refer page 9 image 5 For Rear Suspension Image refer page 9 image 5 Suits models to - 8/87 Cupped washers only no bushings Suits models to - 8/87 Suits models to - 8/87
AND 1/80 F F F F F F F F F F F F F	DCRUISER FJ60, 62, HJ60, 61, 62 >12/31 6CYL SSIS CONTROL BUSHINGS & OTHER Shock absorber - lower bushing Shock absorber - lower bushing Shock absorber - upper bushing Smay bar - link bushing Sway bar - link washers Sway bar - link washers Sway bar - nount bushing 23mm Shock absorber - upper & lower bushing Shock absorber - upper & lower bushing Sway bar - link bushing Sway bar - link bushing Sway bar - link bushing 23mm DCRUISER 70 SERIES COIL SPRING FRONT & REAR (R DCRUISER BUNDERA LJ70, RJ70 (PRADO NZ) 12/91 4CYL SSIS CONTROL BUSHINGS & OTHER Leading arm - font/centre to diff bushing Leading arm - to chassis bushing Panhard rod - bushing Shock absorber - upper & lower bushing Sway bar - link bushing Sway bar - link bushing Sway bar - link bushing Sway bar - link bushing Sway bar - nount bushing 23mm Sway bar - mount bushing 25mm	W31088 W31487 W71042 W21014 KW2 W31062 W31088 W71042 W22107 W22107 W22119 = PETROL, L W63415 W81429 W83393 W31207 KW2 W31207 KW2 W22119	Jan-12 Jan-12	1 1 1 1 2 2 1 2 1 1 2 1 1 1 1 1 1 1 1 1	4 4 12 8 8 2 2 4 12 4 2 2 4 4 2 2 4 4 4 4 4 8 8 8 8 8 8 2 2 2			A A	For Rear Suspension Image refer page 8 image 1 Suits FJ60, 62 models to - 8/87 Suits FJ62 9/87 - on & HJ60, 61, 62 models Cupped washers only no bushings Suits models to - 7/87 Suits models 7/87 - on Suits models 7/87 - on - small bracket (bracket height = 32mm) For Front Suspension Image refer page 9 image 5 For Rear Suspension Image refer page 9 image 5 Suits models to - 8/87 Cupped washers only no bushings
AND 1/80 F F F F F F F F F F F F F	DCRUISER FJ60, 62, HJ60, 61, 62 -12/91 6CYL SSIS CONTROL BUSHINGS & OTHER Shock absorber - lower bushing Shock absorber - upper bushing Spring - eye front/rear & shackle bushing Sway bar - link bushing Sway bar - link bushing 23mm Shock absorber - upper & lower bushing Shock absorber - upper & lower bushing Scruiser 70 SERIES COIL SPRING FRONT & REAR (R DCRUISER BUNDERA LJ70, RJ70 (PRADO NZ) 12/91 4CYL SSIS CONTROL BUSHINGS & OTHER Leading arm - font/centre to diff bushing Enabard rod - bushing Shock absorber - upper & lower bushing Shock absorber - upper & lower bushing Sway bar - link bushing Sway bar - link bushing Sway bar - unout bushing 23mm Sway bar - link washers Sway bar - link washers Sway bar - link washers Sway bar - link bushing Sway bar - link bushing Sway bar - link bushing Sway bar - upot bushing 23mm Sway bar - mount bushing 25mm Leading arm - rear/centre to diff bushing	W31088 W31487 W71042 W21014 KW2 W22119 W31062 W31088 W71042 W22107 W22107 W22107 W22119 W63415 W81429 W83393 W31207 W31207 KW2 W31207 KW2 W22119 W21212 W63415	Jan-12	1 1 1 1 2 2 1 2 1 1 2 1 1 1 1 1 1 1 1 1	4 4 12 8 8 2 2 4 4 2 2 4 4 2 2 4 4 4 4 4 4 4			A A B	For Rear Suspension Image refer page 8 image 1 Suits FJ60, 62 models to - 8/87 Suits FJ62 9/87 - on & HJ60, 61, 62 models Cupped washers only no bushings Suits models to - 7/87 Suits models 7/87 - on Suits models 7/87 - on - small bracket (bracket height = 32mm) For Front Suspension Image refer page 9 image 5 For Rear Suspension Image refer page 9 image 5 Suits models to - 8/87 Cupped washers only no bushings Suits models to - 8/87 Suits models to - 8/87
AND 1/80 F F F F F F F F F F F F F	DCRUISER FJ60, 62, HJ60, 61, 62 -12/91 6CYL SSIS CONTROL BUSHINGS & OTHER Shock absorber - lower bushing Shock absorber - upper bushing Shock absorber - upper bushing Sring - eye front/rear & shackle bushing Sway bar - link bushing Sway bar - link washers Sway bar - mount bushing 23mm Shock absorber - upper & lower bushing Shock absorber - upper & lower bushing Sway bar - link bushing Sway bar - nount bushing 23mm DCRUISER 70 SERIES COIL SPRING FRONT & REAR (R DCRUISER BUNDERA LJ70, RJ70 (PRADO NZ) 12/91 4CYL SSIS CONTROL BUSHINGS & OTHER Leading arm - font/centre to diff bushing Leading arm - to chassis bushing Sway bar - link washers Sway bar - link washers Sway bar - mount bushing 23mm Sway bar - mount bushing 23mm Sway bar - nount bushing 23mm Sway bar - upper & lower bushing Sway bar - link washers Sway bar - upot the fug 25mm Leading arm - rear/centre to diff bushing Leading arm - rear/centre to diff bushing Leading arm - to chassis bushing	W31088 W31487 W71042 W2119 W31062 W31062 W31062 W22119 W31062 W22107 W22107 W22107 W22119 W63415 W63415 W81429 W31207 KW2 W22119 W21212 W63415	Jan-12 Jan-12	1 1 1 1 1 2 2 1 1 2 1 1 2 1 1 1 1 1 1 1	4 4 12 8 8 2 2 4 12 4 2 2 4 4 4 4 4 8 8 8 8 8 8 2 2 2 4 4			A A B B	For Rear Suspension Image refer page 8 image 1 Suits FJ60, 62 models to - 8/87 Suits FJ62 9/87 - on & HJ60, 61, 62 models Cupped washers only no bushings Suits models to - 7/87 Suits models 7/87 - on Suits models 7/87 - on - small bracket (bracket height = 32mm) For Front Suspension Image refer page 9 image 5 For Rear Suspension Image refer page 9 image 5 Suits models to - 8/87 Suits models to - 8/87 Suits models 8/87 - 1/90 - small bracket (bracket height = 32mm)
AND 1/80 FFFFFFFFFFFFFFFFFFFFFFFFFFFFFFFFFFFF	DCRUISER FJ60, 62, HJ60, 61, 62 -12/91 6CYL SSIS CONTROL BUSHINGS & OTHER Shock absorber - lower bushing Shock absorber - upper bushing Spring - eye front/rear & shackle bushing Sway bar - link bushing Sway bar - link bushing 23mm Shock absorber - upper & lower bushing Shock absorber - upper & lower bushing Scruiser 70 SERIES COIL SPRING FRONT & REAR (R DCRUISER BUNDERA LJ70, RJ70 (PRADO NZ) 12/91 4CYL SSIS CONTROL BUSHINGS & OTHER Leading arm - font/centre to diff bushing Enabard rod - bushing Shock absorber - upper & lower bushing Shock absorber - upper & lower bushing Sway bar - link bushing Sway bar - link bushing Sway bar - unout bushing 23mm Sway bar - link washers Sway bar - link washers Sway bar - link washers Sway bar - link bushing Sway bar - link bushing Sway bar - link bushing Sway bar - upot bushing 23mm Sway bar - mount bushing 25mm Leading arm - rear/centre to diff bushing	W31088 W31487 W71042 W21014 KW2 W22119 W31062 W31088 W71042 W22107 W22107 W22107 W22119 W63415 W81429 W83393 W31207 W31207 KW2 W31207 KW2 W22119 W21212 W63415	Jan-12 Jan-12	1 1 1 1 2 2 1 2 1 1 2 1 1 1 1 1 1 1 1 1	4 4 12 8 8 2 2 4 12 4 2 2 4 4 4 4 4 8 8 8 8 8 8 2 2 2 4 4			A A B B	For Rear Suspension Image refer page 8 image 1 Suits FJ60, 62 models to - 8/87 Suits FJ62 9/87 - on & HJ60, 61, 62 models Cupped washers only no bushings Suits models to - 7/87 Suits models 7/87 - on Suits models 7/87 - on - small bracket (bracket height = 32mm) For Front Suspension Image refer page 9 image 5 For Rear Suspension Image refer page 9 image 5 Suits models to - 8/87 Cupped washers only no bushings Suits models to - 8/87 Suits models to - 8/87

APPLICATION LISTING

	Description	Whiteline Part #	ΕΤΑ	Kits Req	# in Pack	Key Service	Alignment	Veh Kit	Notes
LAND	DTA cont. DCRUISER KZJ73 MID WHEEL BASE -2002 4CYL								For Front Suspension Image refer page 9 image 5 For Rear Suspension Image refer page 9 image 5
	SSIS CONTROL BUSHINGS & OTHER	-	1						
F	Leading arm - front/centre to diff bushing Leading arm - front/centre to diff bushing (caster	W81428		1	4	00			Standard replacement
F	correction)	W81730		1	4	~_ ~	х		2.5° caster adjustment - heavily voided provides greater articulation
F	Leading arm - front/centre to diff bushing (caster correction)	W81730E		1	4		х		2.5° caster adjustment - non voided design economy option
F	Leading arm - front/centre to diff bushing (caster correction)	W81730X		1	4		х		3º caster adjustment - non voided
F	Shock absorber - lower bushing	W31704		1	4				
F	Sway bar - mount bushing 25mm	W23369		1	2				Suits large bracket (bracket height = 38mm)
F	Sway bar - mount bushing 26mm	W23257		1	2	•			Suits large bracket (bracket height = 38mm)
R R	Leading arm - rear/centre to diff bushing	W81428 W22107		1	4				
R	Sway bar - link lower bushing Shock absorber - lower bushing	W22107 W31704		1	4				
R	Sway bar - mount bushing 25mm	W23369		1	2	-			Suits large bracket (bracket height = 38mm)
R	Sway bar - mount bushing 26mm	W23257		1	2				Suits large bracket (bracket height = 38mm)
	OCRUISER 70 SERIES LEAF SPRING FRONT & REAF DCRUISER BJ70, 73, 74	t (F=PETROL, B,	H & P =	DIE	SEL)				For Front Suspension Image refer page 8 image 1
1/85-3	3/90 4CYL								For Rear Suspension Image refer page 8 image 1
	SSIS CONTROL BUSHINGS & OTHER	W24000		1	4				
F	Shock absorber - lower bushing Shock absorber - upper bushing	W31088 W31487		1	4				
F	Shock absorber - upper busning Spring - eye front/rear & shackle bushing	W31487 W71042		1	4	 o			
F	Sway bar - link assembly	W21807ST		1	2	ŏ			Incl rods & bushings
F	Sway bar - link bushing	W31207		1	8	Ô			
F	Sway bar - link washers	KW2		1	8				Cupped washers only no bushings
F	Sway bar - mount bushing 23mm	W22119		1	2				Suits models to - 5/86
F	Sway bar - mount bushing 23mm	W21175 W31062		1	2				Suits models 6/86 - on - small bracket (bracket height = 35mm) Suits models to - 8/87
R R	Shock absorber - upper & lower bushing Shock absorber - upper & lower bushing	W31062 W31088		2	2				Suits models to - 8/8/ Suits models 8/87 - on
R	Spring - eye front/rear & shackle bushing	W71042		1	12	0-0			
R	Sway bar - link outer bushing	W22107		1	4	00			
R	Sway bar - mount bushing 23mm	W22119		1	2				Suits models 7/87 - on - small bracket (bracket height = 32mm)
	DCRUISER FJ70, 73, 75								For Front Suspension Image refer page 8 image 1
	10/92 6CYL SSIS CONTROL BUSHINGS & OTHER								For Rear Suspension Image refer page 8 image 1
F	Shock absorber - lower bushing	W31088		1	4				
F	Shock absorber - lower bushing	W31062		1	2				16mm ID
F	Shock absorber - upper bushing	W31487		1	4				19mm ID
F	Spring - eye front/rear & shackle bushing	W71042		1	12	Ô			
F	Sway bar - link bushing	W31207		1	8	Ů			
F	Sway bar - link washers	KW2		1	8				Cupped washers only no bushings
F	Sway bar - mount bushing 23mm Sway bar - mount bushing 23mm	W22119 W21175		1	2				Suits models to - 5/86 - small bracket (bracket height = 31mm) Suits models 6/86 - on - small bracket (bracket height = 35mm)
F	Sway bar - mount bushing 25mm	W21173		1	2				Suits FJ75 models to - 8/91 - small bracket (bracket height = 35mm)
R	Shock absorber - upper & lower bushing	W31062		2	2				Suits models to - 8/87
R	Shock absorber - upper & lower bushing	W31088		2	4				Suits models 8/87 - on
R	Spring - eye front/rear & shackle bushing	W71042		1	12	Ĵ			Suits FJ70, 73 models
	Spring - eye front/rear & shackle bushing	W71084		1	12				Suits FJ75 models
	Sway bar - mount bushing 25mm	W23369		1	2				Suits models 4/91 - on large bracket (bracket height = 38mm)
	DCRUISER FZJ70, 75, HZJ70, 73, 75	W23369		1	2				Suits models 4/91 - on large bracket (bracket height = 38mm) For Front Suspension Image refer page 8 image 1
1/88- 1		W23369		1	2				Suits models 4/91 - on large bracket (bracket height = 38mm)
1/88-1 CHAS F	DCRUISER FZJ70, 75, HZJ70, 73, 75 11/99 6CYL SSIS CONTROL BUSHINGS & OTHER Shock absorber - lower bushing	W31088		1	4				Suits models 4/91 - on large bracket (bracket height = 38mm) For Front Suspension Image refer page 8 image 1
1/88-1 CHAS F F	DCRUISER FZJ70, 75, HZJ70, 73, 75 11/99 GCYL SSIS CONTROL BUSHINGS & OTHER Shock absorber - lower bushing Shock absorber - upper bushing	W31088 W31487		1	4				Suits models 4/91 - on large bracket (bracket height = 38mm) For Front Suspension Image refer page 8 image 1
1/88-1 CHAS F F F	CRUISER FZJ70, 75, HZJ70, 73, 75 11/99 GCYL SSIS CONTROL BUSHINGS & OTHER Shock absorber - lower bushing Shock absorber - upper bushing Spring - eye front/rear & shackle bushing	W31088 W31487 W71042		1 1 1	4 4 12	0 ——••			Suits models 4/91 - on large bracket (bracket height = 38mm) For Front Suspension Image refer page 8 image 1
1/88-1 CHAS F F F F	CRUISER FZJ70, 75, HZJ70, 73, 75 11/99 6CYL SSIS CONTROL BUSHINGS & OTHER Shock absorber - lower bushing Shock absorber - upper bushing Spring - eye front/rear & shackle bushing Sway bar - link bushing	W31088 W31487 W71042 W31207		1 1 1 1	4 4 12 8				Suits models 4/91 - on large bracket (bracket height = 38mm) For Front Suspension Image refer page 8 image 1 For Rear Suspension Image refer page 8 image 1
1/88-1 CHAS F F F F F	CRUISER FZJ70, 75, HZJ70, 73, 75 11/99 6CYL SSIS CONTROL BUSHINGS & OTHER Shock absorber - lower bushing Shock absorber - upper bushing Spring - eye front/rear & shackle bushing Sway bar - link bushing Sway bar - link washers	W31088 W31487 W71042 W31207 KW2		1 1 1 1	4 4 12 8 8	0 ——••			Suits models 4/91 - on large bracket (bracket height = 38mm) For Front Suspension Image refer page 8 image 1 For Rear Suspension Image refer page 8 image 1
1/88-1 CHAS F F F F	CRUISER FZJ70, 75, HZJ70, 73, 75 11/99 6CYL SSIS CONTROL BUSHINGS & OTHER Shock absorber - lower bushing Shock absorber - upper bushing Spring - eye front/rear & shackle bushing Sway bar - link bushing	W31088 W31487 W71042 W31207		1 1 1 1	4 4 12 8	0 ——••			Suits models 4/91 - on large bracket (bracket height = 38mm) For Front Suspension Image refer page 8 image 1 For Rear Suspension Image refer page 8 image 1
1/88-1 CHAS F F F F F F R	Sway bar - mount bushing 23mm Sway bar - upper bushing	W31088 W31487 W71042 W31207 KW2 W21175 W21212 W31088		1 1 1 1 1 1 1 2	4 4 12 8 8 2 2 4				Suits models 4/91 - on large bracket (bracket height = 38mm) For Front Suspension Image refer page 8 image 1 For Rear Suspension Image refer page 8 image 1 Cupped washers only no bushings Suits HZJ75 models to - 4/91 - small bracket (bracket height = 35mm) Suits HZJ75 models to - 4/91 - small bracket (bracket height = 35mm)
1/88-1 CHAS F F F F F F R R	Server F2J70, 75, HZJ70, 73, 75 11/99 6CYL Ssis CONTROL BUSHINGS & OTHER Shock absorber - lower bushing Spring - eye front/rear & shackle bushing Sway bar - link bushing Sway bar - link washers Sway bar - mount bushing 25mm Shock absorber - upper & lower bushing	W31088 W31487 W71042 W31207 KW2 W21175 W21212 W31088 W71042		1 1 1 1 1 1 1 1 2 1	4 12 8 8 2 2 4 12	Å Å			Suits models 4/91 - on large bracket (bracket height = 38mm) For Front Suspension Image refer page 8 image 1 For Rear Suspension Image refer page 8 image 1 Cupped washers only no bushings Suits HZJ75 models to - 4/91 - small bracket (bracket height = 35mm) Suits HZJ75 models to - 4/91 - small bracket (bracket height = 35mm) Suits HZJ70 & 73 models
I/88-1 CHAS F F F F F F R R R	OCRUISER FZJ70, 75, HZJ70, 73, 75 11/99 GCYL SSIS CONTROL BUSHINGS & OTHER Shock absorber - lower bushing Shock absorber - upper bushing Spring - eye front/rear & shackle bushing Sway bar - link washers Sway bar - link washers Sway bar - mount bushing 25mm Shock absorber - upper & lower bushing Spring - eye front/rear & shackle bushing Spring - eye front/rear & shackle bushing	W31088 W31487 W71042 W31207 KW2 W21175 W21212 W31088 W71042 W71084		1 1 1 1 1 1 1 2 1 1	4 4 12 8 8 2 2 4 12 12				Suits models 4/91 - on large bracket (bracket height = 38mm) For Front Suspension Image refer page 8 image 1 For Rear Suspension Image refer page 8 image 1 Cupped washers only no bushings Suits HZJ75 models to - 4/91 - small bracket (bracket height = 35mm) Suits HZJ75 models to - 4/91 - small bracket (bracket height = 35mm) Suits HZJ75 models to - 4/91 - small bracket (bracket height = 35mm) Suits HZJ75 models to - 4/91 - small bracket (bracket height = 35mm) Suits HZJ75 models to - 4/91 - small bracket (bracket height = 35mm)
I/88-1 F F F F F F R R R R R	Serverse Sign Control Bushings & OTHER Siss Control Bushings & OTHER Shock absorber - lower bushing Shock absorber - upper bushing Syring - eye front/rear & shackle bushing Sway bar - link bushing Sway bar - link bushing 23mm Sway bar - mount bushing 25mm Shock absorber - upper & lower bushing Sway bar - mount bushing 25mm Spring - eye front/rear & shackle bushing Sway bar - mount bushing 25mm	W31088 W31487 W71042 W31207 KW2 W21175 W21212 W31088 W71042		1 1 1 1 1 1 1 1 2 1	4 4 12 8 8 2 2 4 12 12	Å Å			Suits models 4/91 - on large bracket (bracket height = 38mm) For Front Suspension Image refer page 8 image 1 For Rear Suspension Image refer page 8 image 1 Cupped washers only no bushings Suits HZJ75 models to - 4/91 - small bracket (bracket height = 35mm) Suits HZJ75 models to - 4/91 - small bracket (bracket height = 35mm) Suits HZJ75 models Suits HZJ75 models Suits HZJ75 models Suits HZJ75 models Suits HZJ75 models Suits models 4/91 - on large bracket (bracket height = 38mm)
I/88-1 CHAS F F F F F F R R R R R	OCRUISER FZJ70, 75, HZJ70, 73, 75 11/99 GCYL SSIS CONTROL BUSHINGS & OTHER Shock absorber - lower bushing Shock absorber - upper bushing Spring - eye front/rear & shackle bushing Sway bar - link washers Sway bar - link washers Sway bar - mount bushing 25mm Shock absorber - upper & lower bushing Spring - eye front/rear & shackle bushing Spring - eye front/rear & shackle bushing	W31088 W31487 W71042 W31207 KW2 W21175 W21212 W31088 W71042 W71084		1 1 1 1 1 1 1 2 1 1	4 4 12 8 8 2 2 4 12 12	Å Å			Suits models 4/91 - on large bracket (bracket height = 38mm) For Front Suspension Image refer page 8 image 1 For Rear Suspension Image refer page 8 image 1 Cupped washers only no bushings Suits HZJ75 models to - 4/91 - small bracket (bracket height = 35mm) Suits HZJ75 models to - 4/91 - small bracket (bracket height = 35mm) Suits HZJ75 models to - 4/91 - small bracket (bracket height = 35mm) Suits HZJ75 models Suits HZ SUITS HZ SUIT
/88-1 F F F F F R R R R AND /85-3	Server F2J70, 75, HZJ70, 73, 75 11/99 6CYL SSIS CONTROL BUSHINGS & OTHER Shock absorber - lower bushing Shork absorber - upper bushing Spring - eye front/rear & shackle bushing Sway bar - link bushing Sway bar - nount bushing 23mm Sway bar - nount bushing 25mm Shock absorber - upper & lower bushing Sway bar - nount bushing 25mm Spring - eye front/rear & shackle bushing Spring - Byer - mount bushing 25mm OCRUISER HJ75	W31088 W31487 W71042 W31207 KW2 W21175 W21212 W31088 W71042 W71084		1 1 1 1 1 1 1 2 1 1	4 4 12 8 8 2 2 4 12 12	Å Å			Suits models 4/91 - on large bracket (bracket height = 38mm) For Front Suspension Image refer page 8 image 1 For Rear Suspension Image refer page 8 image 1 Cupped washers only no bushings Suits HZJ75 models to - 4/91 - small bracket (bracket height = 35mm) Suits HZJ75 models to - 4/91 - small bracket (bracket height = 35mm) Suits HZJ75 models Suits HZJ75 models Suits HZJ75 models Suits HZJ75 models Suits HZJ75 models Suits models 4/91 - on large bracket (bracket height = 38mm)
1/88-1 F F F F F F F F R R R R R R R R R R R	Sisser FZJ70, 75, HZJ70, 73, 75 11/99 GCYL Siss CONTROL BUSHINGS & OTHER Shock absorber - lower bushing Shock absorber - upper bushing Shock absorber - upper bushing Sway bar - link bushing Sway bar - link bushing Sway bar - nount bushing 23mm Sway bar - mount bushing 25mm Shock absorber - upper & lower bushing Spring - eye front/rear & shackle bushing Spring - eye front/rear & shackle bushing Sway bar - mount bushing 25mm Shock absorber - upper & lower bushing Spring - eye front/rear & shackle bushing Sway bar - mount bushing 25mm CRUISER HJ75 3/90 6CYL Sist CONTROL BUSHINGS & OTHER Shock absorber - lower bushing	W31088 W31487 W71042 W31207 KW2 W21175 W21212 W31088 W71084 W71084 W23369		1 1 1 1 1 1 1 1 1 1 1 1 1 1	4 4 12 8 8 8 2 2 4 12 12 2 2 4 4 4	Å Å			Suits models 4/91 - on large bracket (bracket height = 38mm) For Front Suspension Image refer page 8 image 1 For Rear Suspension Image refer page 8 image 1 Cupped washers only no bushings Suits HZJ75 models to - 4/91 - small bracket (bracket height = 35mm) Suits HZJ75 models to - 4/91 - small bracket (bracket height = 35mm) Suits HZJ75 models to - 4/91 - small bracket (bracket height = 35mm) Suits HZJ75 models Suits HZ SUITS HZ SUIT
1/88-1 F F F F F F F F R R R R R R R R R R R	Since Part of the part	W31088 W31487 W71042 W31207 KW2 W21175 W21212 W31088 W71042 W71084 W23369 W31088 W31088 W31487		1 1 1 1 1 1 1 1 1 1 1 1 1 1	4 4 12 8 8 8 2 2 4 12 12 2 2 4 4 4 4				Suits models 4/91 - on large bracket (bracket height = 38mm) For Front Suspension Image refer page 8 image 1 For Rear Suspension Image refer page 8 image 1 Cupped washers only no bushings Suits HZJ75 models to - 4/91 - small bracket (bracket height = 35mm) Suits HZJ75 models to - 4/91 - small bracket (bracket height = 35mm) Suits HZJ75 models to - 4/91 - small bracket (bracket height = 35mm) Suits HZJ75 models Suits HZ SUITS HZ SUIT
1/88-1 F F F F F F R R R R R R R R R R R CHAS F F F F F F F F F F F F F	OCRUISER FZJ70, 75, HZJ70, 73, 75 11/99 6CYL SSIS CONTROL BUSHINGS & OTHER Shock absorber - lower bushing Shork absorber - upper bushing Spring - eye front/rear & shackle bushing Sway bar - link bushing Sway bar - link bushing 23mm Sway bar - mount bushing 25mm Shock absorber - upper & lower bushing Spring - eye front/rear & shackle bushing Spring - Bushing Shock absorber - upper bushing	W31088 W31487 W71042 W31207 KW2 W21175 W21212 W31088 W71042 W71084 W23369 W31088 W31088 W31088 W31088 W31487 W71042		1 1 1 1 1 1 1 1 1 1 1 1 1 1 1	4 4 12 8 8 2 2 4 12 12 2 2 4 4 4 4 4 12				Suits models 4/91 - on large bracket (bracket height = 38mm) For Front Suspension Image refer page 8 image 1 For Rear Suspension Image refer page 8 image 1 Cupped washers only no bushings Suits HZJ75 models to - 4/91 - small bracket (bracket height = 35mm) Suits HZJ75 models to - 4/91 - small bracket (bracket height = 35mm) Suits HZJ75 models to - 4/91 - small bracket (bracket height = 35mm) Suits HZJ75 models Suits HZ SUITS HZ SUIT
1/88-1 F F F F F F R R R R R R R R R R R L AND 1/85-3 F F F F F F F	OCRUISER FZJ70, 75, HZJ70, 73, 75 11/99 GCYL SIS CONTROL BUSHINGS & OTHER Shock absorber - lower bushing Shock absorber - upper bushing Spring - eye front/rear & shackle bushing Sway bar - link washers Sway bar - mount bushing 25mm Shock absorber - upper & lower bushing Sway bar - mount bushing 25mm Shock absorber - upper & lower bushing Spring - eye front/rear & shackle bushing Spock absorber - lower bushing Shock absorber - lower bushing Shock absorber - upper bushing Shock absorber - upper bushing Shock absorber - lower bushing Sway bar - link bushing	W31088 W31487 W71042 W31207 KW2 W21175 W21212 W31088 W71042 W71084 W71084 W23369 W31088 W31088 W31088 W31088 W31088 W31088 W31082 W31088		1 1 1 1 1 1 1 1 1 1 1 1 1 1 1 1	4 4 12 8 8 2 2 4 12 12 2 2 4 4 4 4 4 12 8				Suits models 4/91 - on large bracket (bracket height = 38mm) For Front Suspension Image refer page 8 image 1 For Rear Suspension Image refer page 8 image 1 Cupped washers only no bushings Suits HZJ75 models to - 4/91 - small bracket (bracket height = 35mm) Suits HZJ75 models to - 4/91 - small bracket (bracket height = 35mm) Suits HZJ75 models to - 4/91 - small bracket (bracket height = 35mm) Suits HZJ75 models to - 4/91 - small bracket (bracket height = 35mm) Suits HZJ75 models Suits HZJ77 & 73 models Suits models 4/91 - on large bracket (bracket height = 38mm) For Front Suspension Image refer page 8 image 1 For Rear Suspension Image refer page 8 image 1
1/88-1 F F F F F F R R R R R R R R R R R R R	Sissecontreet Sway bar - link bushing Sway bar - mount bushing 23mm Sway bar - mount bushing 25mm Shock absorber - upper & lower bushing Spring - eye front/rear & shackle bushing Spring - eye front/rear & shackle bushing Sway bar - mount bushing 25mm CRUISER HJ75 3/90 6CYL Sister Contreet Shock absorber - lower bushing Shock absorber - lower bushing Shock absorber - upper bushing Shock absorber - lower bushing Spring - eye front/rear & shackle bushing Shock absorber - lower bushing Shock absorber - lower bushing Sway bar - link bushing Sway bar -	W31088 W31487 W71042 W31207 KW2 W21175 W21212 W31088 W71042 W71084 W23369 W31088 W31487 W31088 W31487 W71042 W31088		1 1 1 1 1 1 1 1 1 1 1 1 1 1 1 1 1 1 1	4 4 12 8 8 2 2 4 12 12 2 2 4 4 12 2 4 4 4 4 12 8 8 8				Suits models 4/91 - on large bracket (bracket height = 38mm) For Front Suspension Image refer page 8 image 1 For Rear Suspension Image refer page 8 image 1 Cupped washers only no bushings Suits HZJ75 models to - 4/91 - small bracket (bracket height = 35mm) Suits HZJ75 models to - 4/91 - small bracket (bracket height = 35mm) Suits HZJ75 models to - 4/91 - small bracket (bracket height = 35mm) Suits HZJ75 models to - 4/91 - small bracket (bracket height = 35mm) Suits HZJ75 models Suits HZJ75 models Suits HZJ75 models Suits MZJ75 models Suits models 4/91 - on large bracket (bracket height = 38mm) For Front Suspension Image refer page 8 image 1 For Rear Suspension Image refer page 8 image 1 Cupped washers only no bushings
1/88-1 F F F F F F R R R R R R R R R R R L AND 1/85-3 F F F F F F F	OCRUISER FZJ70, 75, HZJ70, 73, 75 11/99 GCYL SIS CONTROL BUSHINGS & OTHER Shock absorber - lower bushing Shock absorber - upper bushing Spring - eye front/rear & shackle bushing Sway bar - link washers Sway bar - mount bushing 25mm Shock absorber - upper & lower bushing Sway bar - mount bushing 25mm Shock absorber - upper & lower bushing Spring - eye front/rear & shackle bushing Spock absorber - lower bushing Shock absorber - lower bushing Shock absorber - upper bushing Shock absorber - upper bushing Shock absorber - lower bushing Sway bar - link bushing	W31088 W31487 W71042 W31207 KW2 W21175 W21212 W31088 W71042 W71084 W71084 W23369 W31088 W31088 W31088 W31088 W31088 W31088 W31082 W31088		1 1 1 1 1 1 1 1 1 1 1 1 1 1 1 1	4 4 12 8 8 2 2 4 12 12 2 2 4 4 4 4 4 12 8				Suits models 4/91 - on large bracket (bracket height = 38mm) For Front Suspension Image refer page 8 image 1 For Rear Suspension Image refer page 8 image 1 Cupped washers only no bushings Suits HZJ75 models to - 4/91 - small bracket (bracket height = 35mm) Suits HZJ75 models to - 4/91 - small bracket (bracket height = 35mm) Suits HZJ70 & 73 models Suits MZJ70 arg models Suits MZJ75 models Suits MZJ75 models Cupped washers only no bushings Suits models 4/91 - State Page 8 image 1 For Rear Suspension Image refer page 8 image 1 Cupped washers only no bushings Suits models to - 5/86
1/88-1 F F F F F F R R R R R R R R R R R R R	OCRUISER FZJ70, 75, HZJ70, 73, 75 11/99 GCYL SSIS CONTROL BUSHINGS & OTHER Shock absorber - lower bushing Shock absorber - upper bushing Shock absorber - upper bushing Sway bar - link bushing Sway bar - link bushing 23mm Sway bar - mount bushing 23mm Sway bar - mount bushing 25mm Shock absorber - upper & lower bushing Spring - eye front/rear & shackle bushing Sing - eye front/rear & shackle bushing Sists CONTROL BUSHINGS & OTHER Shock absorber - lower bushing Shock absorber - upper bushing Shock absorber - lower bushing Shock absorber - upper bushing Sway bar - link washers Sway bar - link washers Sway bar - link washers	W31088 W31487 W71042 W31207 KW2 W21175 W21212 W71084 W71084 W71084 W23369 W31088 W31088 W31487 W71042 W31207 KW2 W22119		1 1 1 1 1 1 1 1 1 1 1 1 1 1 1 1 1 1 1	4 4 12 8 8 2 2 4 12 12 2 2 4 4 4 4 4 4 12 8 8 8 2				Suits models 4/91 - on large bracket (bracket height = 38mm) For Front Suspension Image refer page 8 image 1 For Rear Suspension Image refer page 8 image 1 Cupped washers only no bushings Suits HZJ75 models to - 4/91 - small bracket (bracket height = 35mm) Suits HZJ75 models to - 4/91 - small bracket (bracket height = 35mm) Suits HZJ75 models to - 4/91 - small bracket (bracket height = 35mm) Suits HZJ75 models to - 4/91 - small bracket (bracket height = 35mm) Suits HZJ75 models Suits HZJ75 models Suits HZJ75 models Suits MZJ75 models Suits models 4/91 - on large bracket (bracket height = 38mm) For Front Suspension Image refer page 8 image 1 For Rear Suspension Image refer page 8 image 1 Cupped washers only no bushings
1/88-1 F F F F F F F R R R R R R R R R R R R R	Sist CONTROL BUSHINGS & OTHER Sist CONTROL BUSHINGS & OTHER Shock absorber - lower bushing Shock absorber - upper bushing Spring - eye front/rear & shackle bushing Sway bar - link washers Sway bar - mount bushing 25mm Shock absorber - upper & lower bushing Sway bar - link washers Sway bar - mount bushing 25mm Shock absorber - upper & lower bushing Spring - eye front/rear & shackle bushing Spring - eye front/rear & shackle bushing Syring - eye front/rear & shackle bushing Spring - eye front/rear & shackle bushing Spring - eye front/rear & shackle bushing Syng bar - mount bushing 25mm OCRUISER HJ75 300 6CYL Sist CONTROL BUSHINGS & OTHER Shock absorber - lower bushing Shock absorber - lower bushing Shock absorber - lower bushing Sway bar - link washers Sway bar - link washers Sway bar - link bushing 23mm Sway bar - mount bushing 23mm	W31088 W31487 W71042 W31207 KW2 W21175 W21212 W31088 W71042 W71084 W23369 W31088 W31487 W71042 W31088 W31487 W71042 W31207 KW2 W31207 KW2 W22119 W22175 W21212 W23369		1 1	4 4 12 8 8 2 2 4 12 12 12 2 4 4 4 4 4 4 2 2 2 2 2				Suits models 4/91 - on large bracket (bracket height = 38mm) For Front Suspension Image refer page 8 image 1 For Rear Suspension Image refer page 8 image 1 Cupped washers only no bushings Suits HZJ75 models to - 4/91 - small bracket (bracket height = 35mm) Suits HZJ75 models to - 4/91 - small bracket (bracket height = 35mm) Suits HZJ70 & 73 models Suits HZJ70 & 73 models Suits MZJ70 with a models Suits MZJ75 models to - 4/91 - small bracket (bracket height = 35mm) Suits HZJ70 & 73 models Suits models 4/91 - on large bracket (bracket height = 38mm) For Front Suspension Image refer page 8 image 1 For Rear Suspension Image refer page 8 image 1 Cupped washers only no bushings Suits models to - 5/86 Suits models 6/86 - on - small bracket (bracket height = 35mm)
1/88-1 CHAS F F F F F F R R R R R R R R R R R R R	Sise Control BUSHINGS & OTHER Sise Control BUSHINGS & OTHER Shock absorber - lower bushing Shock absorber - upper bushing Shock absorber - lower bushing Sway bar - link bushing Sway bar - link bushing 23mm Sway bar - mount bushing 25mm Shock absorber - upper & lower bushing Sway bar - mount bushing 25mm Shock absorber - upper & lower bushing Spring - eye front/rear & shackle bushing Sway bar - mount bushing 25mm CRUISER HJ75 3/90 6CYL Sist CONTROL BUSHINGS & OTHER Shock absorber - lower bushing Shock absorber - upper bushing Sway bar - link washers Sway bar - link washers Sway bar - mount bushing 23mm Sway bar - mount bushing 25mm	W31088 W31487 W71042 W31207 KW2 W21175 W21212 W71084 W71044 W7104		1 1 1 1 1 1 1 1 1 1 1 1 1 1 1 1 1 1 1	4 4 12 8 8 8 2 2 4 12 12 2 2 2 2 2 2 2 2 2 2 2				Suits models 4/91 - on large bracket (bracket height = 38mm) For Front Suspension Image refer page 8 image 1 For Rear Suspension Image refer page 8 image 1 Cupped washers only no bushings Suits HZJ75 models to - 4/91 - small bracket (bracket height = 35mm) Suits HZJ75 models to - 4/91 - small bracket (bracket height = 35mm) Suits HZJ75 models to - 4/91 - small bracket (bracket height = 35mm) Suits HZJ75 models to - 4/91 - small bracket (bracket height = 35mm) Suits HZJ75 models Suits HZJ75 models Cupped washers only no bushings Suits HZJ75 models Suits models 4/91 - on large bracket (bracket height = 38mm) For Front Suspension Image refer page 8 image 1 For Rear Suspension Image refer page 8 image 1 Cupped washers only no bushings Suits models to - 5/86 Suits models to - 5/86 Suits models for a small bracket (bracket height = 35mm) Suits anall bracket (bracket height = 35mm) Suits models to - 8/87
1/88-1 F F F F F F F R R R R R R R R R R R R R	OCRUISER FZJ70, 75, HZJ70, 73, 75 11/99 GCYL SIS CONTROL BUSHINGS & OTHER Shock absorber - lower bushing Shock absorber - upper bushing Smig - eye front/rear & shackle bushing Sway bar - link washers Sway bar - mount bushing 23mm Shock absorber - upper & lower bushing Spring - eye front/rear & shackle bushing Sold Scotter - upper & shackle bushing Spring - eye front/rear & shackle bushing Sway bar - mount bushing 25mm CRUISER HJ75 3/90 6CYL Sisis CONTROL BUSHINGS & OTHER Shock absorber - lower bushing Shock absorber - upper bushing Spring - eye front/rear & shackle bushing Sway bar - link bushing Sway bar - link bushing Sway bar - link bushing Sway bar - mount bushing 23mm Sway bar - mount bushing 23mm Sway bar - mount bushing 23mm Sway bar - mount bushing 25mm Sway bar - mount bushing 25mm	W31088 W31487 W71042 W31207 KW2 W21175 W21212 W31088 W71042 W71084 W23369 W31088 W31487 W71042 W31088 W31487 W71042 W31207 KW2 W31207 KW2 W22119 W22175 W21212 W23369		1 1	4 4 12 8 8 2 2 4 12 12 12 2 2 4 4 4 4 4 12 8 8 8 2 2 2 2 2 2 2 2 4				Suits models 4/91 - on large bracket (bracket height = 38mm) For Front Suspension Image refer page 8 image 1 For Rear Suspension Image refer page 8 image 1 Cupped washers only no bushings Suits HZJ75 models to - 4/91 - small bracket (bracket height = 35mm) Suits HZJ75 models to - 4/91 - small bracket (bracket height = 35mm) Suits HZJ70 & 73 models Suits HZJ75 models Suits MZJ75 models Suits models 4/91 - on large bracket (bracket height = 38mm) For Front Suspension Image refer page 8 image 1 For Rear Suspension Image refer page 8 image 1 For Rear Suspension Image refer page 8 image 1 Suits models 4/91 - on large bracket (bracket height = 38mm) Cupped washers only no bushings Suits models 6/86 - on - small bracket (bracket height = 35mm) Suits large bracket (bracket height = 35mm) Suits large bracket (bracket height = 35mm)

	Description	Whiteline Part #	ΕΤΑ	Kits Req	# in Pack	Key Service	Alignment	Veh Kit	Notes
	CRUISER PZJ70, 73								For Front Suspension Image refer page 8 image 1
3/90-2	/91 6CYL								For Rear Suspension Image refer page 8 image 1
CHAS	SIS CONTROL BUSHINGS & OTHER								
F	Shock absorber - lower bushing	W31088		1	4				
F	Shock absorber - upper bushing	W31487		1	4				
F	Spring - eye front/rear & shackle bushing	W71042		1	12	Ô			
F	Sway bar - link bushing	W31207		1	8	Ô			
F	Sway bar - link washers	KW2		1	8				Cupped washers only no bushings
R	Shock absorber - upper & lower bushing	W31088		2	4	-			
R	Spring - eye front/rear & shackle bushing	W71042		1	12	0			
LAND	CRUISER 70 SERIES COIL SPRING FRONT LEAF SPR	ING REAR (F =	PETRO	L, H	= DIE	SEL, HD = T	URBO	DIES	
LAND	CRUISER FZJ76, VDJ76								For Front Suspension Image refer page 9 image 5
	ON 8CYL								For Rear Suspension Image refer page 8 image 1
CHAS	SIS CONTROL BUSHINGS & OTHER					-			
F	Leading arm - front/centre to diff bushing	W81428		1	4	0			Standard replacement
F	Leading arm - front/centre to diff bushing (caster correction)	W81730		1	4	~ ~	Х		2.5° caster adjustment - heavily voided provides greater articulation
F	Leading arm - front/centre to diff bushing (caster correction)	W81730E		1	4		Х		2.5° caster adjustment - non voided design economy option
F	Leading arm - front/centre to diff bushing (caster correction)	W81730X		1	4		х		3º caster adjustment - non voided
F	Leading arm - to chassis bushing	W81697		1	4	Ô			
F	Panhard rod - bushing	W81698		1	2	Ů			
F	Shock absorber - upper & lower bushing	W21793		2	4				
F	Sway bar - mount bushing 26mm	W23257		1	2				Suits large bracket (bracket height = 38mm)
R	Shock absorber - upper & lower bushing	W31088		2	4	-			
R	Spring - eye front/rear & shackle bushing	W73381		1	8	0			
8/99-2	CRUISER FZJ78, 79, HDJ78, 79, HZJ78, 79 /07 6CYL (78 SERIES TROOP CARRIER, 79 SERIES CA	B CHASSIS)							For Front Suspension Image refer page 9 image 5 For Rear Suspension Image refer page 8 image 1
	SIS CONTROL BUSHINGS & OTHER	10/04 400			-			1	Other dead were been and
F	Leading arm - front/centre to diff bushing Leading arm - front/centre to diff bushing (caster	W81428			4	00			Standard replacement
F	correction) Leading arm - front/centre to diff bushing (caster	W81730		1	4	~	Х		2.5° caster adjustment - heavily voided provides greater articulation
F	correction)	W81730E		1	4		Х		2.5° caster adjustment - non voided design economy option
F	Leading arm - front/centre to diff bushing (caster correction)	W81730X		1	4	-	Х		3º caster adjustment - non voided
F	Leading arm - to chassis bushing	W81697		1	4	0			
F	Panhard rod - bushing	W81698		1	2	0			
F	Shock absorber - upper & lower bushing	W21793		2	4			ļ	
F	Sway bar - mount bushing 23mm	W21175		1	2				Suits small bracket (bracket height = 35mm)
F	Sway bar - mount bushing 25mm	W21212		1	2	~		<u> </u>	Suits small bracket (bracket height = 35mm)
R	Spring - eye front/rear & shackle bushing	W73381		1	8				Suits 78 series models
R	Spring - eye front/rear & shackle bushing	W73382 W31704		1	8				Suits 79 series models
R	Sway bar - link inner bushing	W31704 W22107		1	4				
R	Sway bar - link outer lower bushing Sway bar - link outer upper bushing	W22107 W31704		1	4				
_	Sway bar - link outer upper busning Sway bar - mount bushing 25mm	W23369		1	4				Suits large bracket (bracket height = 38mm)
к	Sway bal - mount bushing 20mm	VV23309			2			1	ouito large prachet (prachet neight - pontiti)

<u>Activate more grip.</u>

	OC Description		ETA	Kits Req	# in Pack	Key Service	Alignment	Veh Kit	Notes
	TA cont.								
	CRUISER 80 SERIES (F = PETROL, H = DIESEL, HD =	TURBO DIESE	L)						
	CRUISER FJ80, FZJ80 HDJ80, HZJ80								For Front Suspension Image refer page 9 image 5
	/98 6CYL								For Rear Suspension Image refer page 8 image 12
	SIS CONTROL BUSHINGS & OTHER Vehicle Enhancement Kit	WTOY1X	1	1					Essential vehicle kit offset refer items marked "A" for contents
F/R F	Leading arm - front/centre to diff bushing	W1011X W81428		1	4	0		A	Standard replacement
-	Leading arm - front/centre to diff bushing (caster								
F	correction)	W81730		1	4	~	х	Α	2.5° caster adjustment - heavily voided provides greater articulation
F	Leading arm - front/centre to diff bushing (caster correction)	W81730E		1	4		х		2.5° caster adjustment - non voided design economy option
F	Leading arm - front/centre to diff bushing (caster correction)	W81730X		1	4		х		3º caster adjustment - non voided
F	Leading arm - to chassis bushing	W81697		1	4	00		Α	
	Panhard rod - complete adjustable assembly	KPR007		1	1	• •	Х		Heavy duty off - car adjustable - complete assembly with 85mm adjustment
	Panhard rod - complete adjustable assembly	W83050		1	1		Х		LHD only - heavy duty off-car adjustable - complete assembly with 85mm adjustment
F	Panhard rod - bushing	W81698		1	2	0		Α	adjustment
F	Shock absorber - upper & lower bushing	W21793		2	4	<u> </u>		~	
F	Spring - pad bushing (+20mm)	W72821		1	2			~	Ride height increase
F	Spring - pad bushing (+25mm)	W72820		1	2				Ride height increase
F	Sway bar - link lower bushing	W22107		1	4	0		Α	
F	Sway bar - link lower bushing	W22107 W31704		1	4				
F	Sway bar - mount bushing 23mm	W21175		1	2	• •		-	Suits small bracket (bracket height = 35mm)
F	Sway bar - mount bushing 24mm	W21058		1	2				Suits small bracket (bracket height = 35mm)
F	Sway bar - mount bushing 25mm	W21212		1	2				Suits small bracket (bracket height = 35mm)
F	Sway bar - mount bushing 26mm	W22788		1	2				Suits small bracket (bracket height = 35mm)
F	Sway bar - mount bushing 26mm	W23257		1	2				Suits large bracket (bracket height = 38mm)
F	Sway bar - mount bushing 29mm	W23364		1	2				Suits large bracket (bracket height = 38mm)
R	Panhard rod - complete adjustable assembly	KPR008		1	1		Х		Heavy duty off - car adjustable - complete assembly with 85mm adjustment
	Panhard rod - bushing	W81701		1	2			Α	
R	Shock absorber - lower bushing	W31088		1	4			Α	
R	Shock absorber - upper bushing	W21793		1	4			Α	
R	Spring - pad bushing (+20mm)	W72821		1	2				Ride height increase
R	Spring - pad bushing (+25mm)	W72820		1	2			1	Ride height increase
R	Spring - pad bushing (+30mm)	W73385		1	2			1	Ride height increase
R	Sway bar - link lower bushing	W22107		1	4	0		Α	
R	Sway bar - link upper bushing	W31704		1	4	0		Α	
R	Sway bar - mount bushing 25mm	W21212		1	2			1	Suits small bracket (bracket height = 35mm)
R	Sway bar - mount bushing 25mm	W23369		1	2				Suits large bracket (bracket height = 38mm)
R	Trailing arm - complete lower arm assembly	W63043		1	2				Complete new heavy duty arms & bushings installed - easy installation
R	Trailing arm - lower bushing	W61700A		1	4	0			
R	Trailing arm - complete upper arm assembly (pinion angle correction)	W63036		1	2		Х		Complete arms with 40mm adjustment - on-car adjustable for pinion angle
R	Trailing arm - upper bushing	W61699A		1	4	0		1	
		• • • • • •							•

LANDCRUISER 100 SERIES IFS FRONT COIL SPRING REAR (F & U = PETROL, HD = TURBO DIESEL) LANDCRUISER FZJ100, HDJ100, UZJ100 IFS

LANL	CRUISER FZJ100, HDJ100, UZJ100 IFS		For Front Suspension Image refer page 8 Image 13					
3/98-1	0/07 8CYL							For Rear Suspension Image refer page 8 image 12
CHAS	SIS CONTROL BUSHINGS & OTHER							
F	Steering - rack & pinion mount bushing	W13210		1	4			Suits models to - 9/02
F	Steering - rack & pinion mount bushing	W13208		1	4			Suits models 9/02 - on
F	Sway bar - link upper bushing	W21172		1	4	ļ		
F	Sway bar - mount bushing 25mm	W23369		1	2			Suits large bracket (bracket height = 38mm)
R	Panhard rod - bushing	W83388	Oct-12	1	2	°		Suits models with 14mm Bolt
R	Spring - pad bushing (+20mm)	W72821		1	2			Ride height increase
R	Spring - pad bushing (+25mm)	W72820		1	2			Ride height increase
R	Spring - pad bushing (+30mm)	W73385		1	2			Ride height increase
R	Sway bar - link lower bushing	W22107		1	4	ļ		
R	Sway bar - link upper bushing	W31704		1	4	°		
R	Trailing arm - complete lower arm assembly	W63043		1	2			Complete new heavy duty arms & bushings installed - easy installation
R	Trailing arm - lower bushing	W63352		1	4	°		
R	Trailing arm - complete upper arm assembly (pinion angle correction)	W63036		1	2		Х	Complete arms with 40mm adjustment - on-car adjustable for pinion angle
R	Trailing arm - upper bushing	W63351		1	8	0		Non shelled bushing design
R	Trailing arm - upper bushing	W61699A		1	4	0		Shell bushing design

.0C	Description	Whiteline Part #	ETA	Kits Req	# in Pack	Key Service	Alignment	Veh Kit	Notes
	OTA cont.								
	OCRUISER 105 SERIES COIL SPRING FRONT & REAR (OCRUISER FZJ105, HZJ105 SOLID AXLE	(F = PETROL, I	1 = DIES	EL)					
	10/07 6CYL								For Front Suspension Image refer page 9 image 5 For Rear Suspension Image refer page 8 image 12
	SSIS CONTROL BUSHINGS & OTHER		-						
F	Leading arm - front/centre to diff bushing	W81428		1	4	00			Standard replacement
F	Leading arm - front/centre to diff bushing (caster	W81730		1	4		х		2.5° caster adjustment - heavily voided provides greater articulation
F	correction) Leading arm - front/centre to diff bushing (caster	W81730E		1	4		x		2.5° caster adjustment - non voided design economy option
F	correction) Leading arm - front/centre to diff bushing (caster	W81730X		1	4		X		3º caster adjustment - non voided
F	correction) Leading arm - to chassis bushing	W81697		1	4				
F	Panhard rod - complete adjustable assembly	KPR007		1	1	• •	Х		Heavy duty off - car adjustable - complete assembly with 85mm adjustment
F	Panhard rod - complete adjustable assembly	W83050		1	1		х		LHD only - heavy duty off-car adjustable - complete assembly with 85mm adjustment
F	Panhard rod - bushing	W81698		1	2	0			
F	Shock absorber - upper & lower bushing	W21793		2	4				
F	Spring - pad bushing (+20mm)	W72821		1	2				Ride height increase
F	Spring - pad bushing (+25mm)	W72820		1	2				Ride height increase
F	Sway bar - link lower bushing	W22107		1	4	00			
F	Sway bar - link upper bushing	W31704		1	4	0			
F	Sway bar - mount bushing 29mm	W23364		1	2				Suits large bracket (bracket height = 38mm)
R	Panhard rod - complete adjustable assembly	KPR008	0.1.15	1	1	<u> </u>	Х		Heavy duty off - car adjustable - complete assembly with 85mm adjustment
R	Panhard rod - bushing	W83388	Oct-12	1	2	~			Suits models with 14mm Bolt
R	Shock absorber - lower bushing	W31088 W21793		1	4				
R R	Shock absorber - upper bushing Spring - pad bushing (+20mm)	W21793 W72821		1	4				Ride height increase
R	Spring - pad bushing (+20mm) Spring - pad bushing (+25mm)	W72821 W72820		1	2				Ride height increase
۲ ۲	Spring - pad bushing (+25mm) Spring - pad bushing (+30mm)	W72820 W73385		1	2				Ride height increase
`	Sway bar - link lower bushing	W22107		1	4	0			Tide height increase
`	Sway bar - link lower bushing	W31704		1	4	000			
<u>,</u>	Sway bar - mount bushing 25mm	W21212		1	2	\$			Suits small bracket (bracket height = 35mm)
२	Sway bar - mount bushing 25mm	W23369		1	2				Suits large bracket (bracket height = 38mm)
<u>،</u>	Trailing arm - complete lower arm assembly	W63043		1	2				Complete new heavy duty arms & bushings installed - easy installation
R	Trailing arm - lower bushing	W61700A		1	4	0-0			onipiete new newly daty anno a baoninge instanca - odey instancion
R	Trailing arm - complete upper arm assembly (pinion angle correction)	W63036		1	2		Х		Complete arms with 40mm adjustment - on-car adjustable for pinion angle
R	Trailing arm - upper bushing	W61699A		1	4	0			
AND 1/07-	OCRUISER 200 SERIES IFS FRONT COIL SPRING REAP ICRUISER UZJ200, VDJ200 IFS -ON 8CYL	R (U = PETROL	., V = TUI	RBO	DIES	SEL)			For Front Suspension Image refer page 8 image 13 For Rear Suspension Image refer page 8 image 12
	SIS CONTROL BUSHINGS & OTHER				2				
		14/50000	1						
	Control arm - lower inner front bushing	W53306		1		00			
	Control arm - lower inner rear bushing	W53487	Mar-13	1	2	0			
=	Control arm - lower inner rear bushing Control arm - upper inner bushing	W53487 W53307		1	2 4				
= २	Control arm - lower inner rear bushing Control arm - upper inner bushing Shock absorber - upper bushing	W53487 W53307 W33344	Mar-13	1 1 1	2 4 2	0			Pide baintt increase
= R =	Control arm - lower inner rear bushing Control arm - upper inner bushing Shock absorber - upper bushing Spring - pad bushing (+10mm)	W53487 W53307 W33344 W73409	Mar-13 Mar-13	1 1 1	2 4 2 2	0			Ride height increase
= R = =	Control arm - lower inner rear bushing Control arm - upper inner bushing Shock absorber - upper bushing Spring - pad bushing (+10mm) Spring - pad bushing (+20mm)	W53487 W53307 W33344 W73409 W73410	Mar-13 Mar-13 Mar-13	1 1 1 1	2 4 2 2 2				Ride height increase Ride height increase
= = =	Control arm - lower inner rear bushing Control arm - upper inner bushing Shock absorber - upper bushing Spring - pad bushing (+10mm) Spring - pad bushing (+20mm) Steering - rack & pinion mount bushing	W53487 W53307 W33344 W73409	Mar-13 Mar-13	1 1 1	2 4 2 2	0			
- - - -	Control arm - lower inner rear bushing Control arm - upper inner bushing Shock absorber - upper bushing Spring - pad bushing (+10mm) Spring - pad bushing (+20mm)	W53487 W53307 W33344 W73409 W73410 W13381	Mar-13 Mar-13 Mar-13	1 1 1 1 1 1	2 4 2 2 2 6				
F F F F F R	Control arm - lower inner rear bushing Control arm - upper inner bushing Shock absorber - upper bushing Spring - pad bushing (+10mm) Spring - pad bushing (+20mm) Steering - rack & pinion mount bushing Panhard rod - bushing	W53487 W53307 W33344 W73409 W73410 W13381 W83229	Mar-13 Mar-13 Mar-13 Mar-13	1 1 1 1 1 1 1	2 4 2 2 2 6				Ride height increase
FRFFRRR	Control arm - lower inner rear bushing Control arm - upper inner bushing Shock absorber - upper bushing Spring - pad bushing (+10mm) Spring - pad bushing (+20mm) Steering - rack & pinion mount bushing Panhard rod - bushing Spring - pad bushing (+10mm)	W53487 W53307 W33344 W73409 W73410 W13381 W83229 W73411 W73412 W63223	Mar-13 Mar-13 Mar-13 Mar-13 Mar-13	1 1 1 1 1 1 1	2 4 2 2 6 4 2				Ride height increase Ride height increase
	Control arm - lower inner rear bushing Control arm - upper inner bushing Shock absorber - upper bushing Spring - pad bushing (+10mm) Spring - pad bushing (+20mm) Steering - rack & pinion mount bushing Panhard rod - bushing Spring - pad bushing (+10mm) Spring - pad bushing (+20mm)	W53487 W53307 W33344 W73409 W73410 W13381 W83229 W73411 W73412	Mar-13 Mar-13 Mar-13 Mar-13 Mar-13	1 1 1 1 1 1 1 1 1 1	2 4 2 2 6 4 2				Ride height increase Ride height increase
F F F R R R R R R ND 06-1	Control arm - lower inner rear bushing Control arm - upper inner bushing Shock absorber - upper bushing Spring - pad bushing (+10mm) Steering - pad bushing (+20mm) Steering - rack & pinion mount bushing Panhard rod - bushing Spring - pad bushing (+10mm) Spring - pad bushing (+20mm) Trailing arm - lower bushing Trailing arm - lower bushing DERUISER FJ SERIES IFS FRONT COIL SPRING REAR DERUISER FJ GSJ15 ON 6CYL	W53487 W53307 W33344 W73409 W73410 W13381 W83229 W73411 W73412 W63223 W63224	Mar-13 Mar-13 Mar-13 Mar-13 Mar-13	1 1 1 1 1 1 1 1 1 1 1 1	2 4 2 2 6 4 4 2 8				Ride height increase Ride height increase
= 	Control arm - lower inner rear bushing Control arm - upper inner bushing Shock absorber - upper bushing Spring - pad bushing (+10mm) Spring - pad bushing (+20mm) Steering - rack & pinion mount bushing Panhard rod - bushing Spring - pad bushing (+10mm) Spring - pad bushing (+20mm) Trailing arm - lower bushing Trailing arm - upper bushing CRUISER FJ SERIES IFS FRONT COIL SPRING REAR CRUISER FJ SESIJS ON 6CYL SIS CONTROL BUSHINGS & OTHER	W53487 W53307 W33344 W73409 W73410 W13381 W83229 W73411 W73412 W63223 W63224	Mar-13 Mar-13 Mar-13 Mar-13 Mar-13	1 1 1 1 1 1 1 1 1 1 1	2 4 2 2 6 4 4 2 8				Ride height increase Ride height increase Ride height increase For Front Suspension Image refer page 8 image 13 For Rear Suspension Image refer page 8 image 12
= - - - - - - - - - - - - -	Control arm - lower inner rear bushing Control arm - upper inner bushing Shock absorber - upper bushing Spring - pad bushing (+10mm) Spring - pad bushing (+20mm) Steering - rack & pinion mount bushing Panhard rod - bushing Spring - pad bushing (+10mm) Spring - pad bushing (+20mm) Trailing arm - lower bushing Trailing arm - upper bushing CRUISER FJ SERIES IFS FRONT COIL SPRING REAR CRUISER FJ GSJ15 ON 6CYL SIS CONTROL BUSHINGS & OTHER Vehicle Enhancement Kit	W53487 W53307 W33344 W73409 W73410 W13381 W83229 W73411 W73412 W63223 W63224 W63224	Mar-13 Mar-13 Mar-13 Mar-13 Mar-13	1 1 1 1 1 1 1 1 1 1 1 1 1	2 4 2 2 6 4 4 2 8				Ride height increase Ride height increase Ride height increase For Front Suspension Image refer page 8 image 13 For Rear Suspension Image refer page 8 image 12 Essential vehicle kit refer items marked "A" for contents
= R = R R R R ND 06- ND S R =	Control arm - lower inner rear bushing Control arm - upper inner bushing Shock absorber - upper bushing Spring - pad bushing (+10mm) Spring - pad bushing (+20mm) Steering - rack & pinion mount bushing Panhard rod - bushing Spring - pad bushing (+10mm) Spring - pad bushing (+20mm) Trailing arm - lower bushing Trailing arm - lower bushing CRUISER FJ SERIES IFS FRONT COIL SPRING REAR CRUISER FJ GSJ15 ON 6CYL SIS CONTROL BUSHINGS & OTHER Vehicle Enhancement Kit Control Arm kit - all	W53487 W53307 W33344 W73409 W73410 W13381 W83229 W73411 W73412 W63223 W63224 W63224 WTOY8X	Mar-13 Mar-13 Mar-13 Mar-13 Mar-13	1 1 1 1 1 1 1 1 1 1 1 1 1 1 1 1 1 1	2 4 2 2 6 4 4 2 8 8 8			В	Ride height increase Ride height increase Ride height increase For Front Suspension Image refer page 8 image 13 For Rear Suspension Image refer page 8 image 12
= - - - - - - - - - - - - -	Control arm - lower inner rear bushing Control arm - upper inner bushing Shock absorber - upper bushing Spring - pad bushing (+10mm) Spring - pad bushing (+20mm) Steering - rack & pinion mount bushing Panhard rod - bushing Spring - pad bushing (+20mm) Spring - pad bushing (+20mm) Trailing arm - lower bushing Trailing arm - upper bushing CRUISER FJ SERIES IFS FRONT COIL SPRING REAR CRUISER FJ CSJ15 ON 6CYL SIS CONTROL BUSHINGS & OTHER Vehicle Enhancement Kit Control Arm kit - all Control Arm kit - all	W53487 W53307 W33344 W73409 W73410 W13381 W83229 W73411 W63223 W63224 W63224 W63224 W70Y8X WTOY8KX WTOY8KX WTOY8KX	Mar-13 Mar-13 Mar-13 Mar-13 Mar-13	1 1 1 1 1 1 1 1 1 1 1 1 1 1 1 1 1 1 1	2 4 2 2 6 4 4 2 8 8 8				Ride height increase Ride height increase Ride height increase Ride height increase For Front Suspension Image refer page 8 image 13 For Rear Suspension Image refer page 8 image 12 Essential vehicle kit refer items marked "A" for contents Essential front vehicle kit refer items marked "B" for contents
= - - - - - - - - - - - - -	Control arm - lower inner rear bushing Control arm - upper inner bushing Shock absorber - upper bushing Spring - pad bushing (+10mm) Spring - pad bushing (+20mm) Steering - rack & pinion mount bushing Panhard rod - bushing Spring - pad bushing (+10mm) Spring - pad bushing (+20mm) Trailing arm - lower bushing Trailing arm - lower bushing CRUISER FJ SERIES IFS FRONT COIL SPRING REAR CRUISER FJ GSJ15 ON 6CYL SIS CONTROL BUSHINGS & OTHER Vehicle Enhancement Kit Control Arm kit - all	W53487 W53307 W33344 W73409 W73410 W13381 W83229 W73411 W73412 W63223 W63224 W63224 WTOY8X	Mar-13 Mar-13 Mar-13 Mar-13 Mar-13	1 1 1 1 1 1 1 1 1 1 1 1 1 1 1 1 1 1	2 4 2 2 6 4 4 2 8 8 8			B A,B	Ride height increase Ride height increase Ride height increase For Front Suspension Image refer page 8 image 13 For Rear Suspension Image refer page 8 image 12 Essential vehicle kit refer items marked "A" for contents
F F F R R R R R R R R R R R R R R R R R	Control arm - lower inner rear bushing Control arm - upper inner bushing Shock absorber - upper bushing Spring - pad bushing (+10mm) Steering - rack & pinion mount bushing Panhard rod - bushing Spring - pad bushing (+10mm) Spring - pad bushing (+20mm) Trailing arm - lower bushing Trailing arm - lower bushing Trailing arm - upper bushing CRUISER FJ SERIES IFS FRONT COIL SPRING REAR ICRUISER FJ GSJ15 ON 6CYL SIS CONTROL BUSHINGS & OTHER Vehicle Enhancement Kit Control Arm kit - all Control arm - upper inner front & rear bushing Control arm - upper inner bushing Control arm - upper inner bushing (camber correction)	W53487 W53307 W33344 W73409 W73410 W13381 W83229 W73411 W63223 W63224 W63224 W63224 WTOY88X WTOY8FX W53312 W53313 W53270	Mar-13 Mar-13 Mar-13 Mar-13 Mar-13	1 1 1 1 1 1 1 1 1 1 1 1 1 1 1 1 1 1 1	2 4 2 2 6 4 4 2 8 8 8 8			B A,B	Ride height increase Ride height increase Ride height increase For Front Suspension Image refer page 8 image 13 For Rear Suspension Image refer page 8 image 12 Essential vehicle kit refer items marked "A" for contents Essential front vehicle kit refer items marked "B" for contents Standard replacement Adds +/- 0.75° camber - suits raised vehicles
= = = = = = = = = = = = = =	Control arm - lower inner rear bushing Control arm - upper inner bushing Shock absorber - upper bushing Spring - pad bushing (+10mm) Spring - pad bushing (+20mm) Steering - rack & pinion mount bushing Panhard rod - bushing Spring - pad bushing (+20mm) Trailing arm - lower bushing Trailing arm - lower bushing Trailing arm - upper bushing CRUISER FJ SERIES IFS FRONT COIL SPRING REAR CRUISER FJ SERIES IFS FRONT COIL SPRING REAR CRUISER FJ CSJ15 ON 6CYL SIS CONTROL BUSHINGS & OTHER Vehicle Enhancement Kit Control Arm kit - all Control Arm kit - all Control arm - upper inner bushing Control arm - upper inner bushing (camber correction) Diff - mount bushing	W53487 W53307 W33344 W73409 W73410 W13381 W83229 W73411 W63223 W63224 W63224 W63224 W63224 W63224 W53312 W53312 W53312 W53313 W53270 W93385	Mar-13 Mar-13 Mar-13 Mar-13 Mar-13 Mar-13	1 1 1 1 1 1 1 1 1 1 1 1 1 1 1 1 1 1 1	2 4 2 2 6 4 4 8 8 8 8 8 8			B A,B	Ride height increase Ride height increase Ride height increase Ride height increase For Front Suspension Image refer page 8 image 13 For Rear Suspension Image refer page 8 image 12 Essential vehicle kit refer items marked "A" for contents Essential front vehicle kit refer items marked "B" for contents Standard replacement
= = = = = = = ND 06-(AS AS = = = = = = = = = = = = =	Control arm - lower inner rear bushing Control arm - upper inner bushing Shock absorber - upper bushing Spring - pad bushing (+10mm) Spring - pad bushing (+20mm) Steering - rack & pinion mount bushing Panhard rod - bushing Spring - pad bushing (+10mm) Spring - pad bushing (+20mm) Trailing arm - lower bushing Trailing arm - lower bushing Trailing arm - upper bushing CRUISER FJ SERIES IFS FRONT COIL SPRING REAR CRUISER FJ SERIES IFS FRONT COIL SPRING REAR CRUISER FJ CSJ15 ON 6CYL SIS CONTROL BUSHINGS & OTHER Vehicle Enhancement Kit Control Arm kit - all Control Arm kit - all Control arm - upper inner bushing Control arm - upper inner bushing Steering - rack & pinion mount bushing	W53487 W53307 W33344 W73409 W73410 W1381 W83229 W73411 W73412 W63223 W63224 W63224 W63224 W63224 W63224 W63224 W63224 W63224 W63224 W63227 W73812 W53313 W53270 W93885 W13373	Mar-13 Mar-13 Mar-13 Mar-13 Mar-13	1 1 1 1 1 1 1 1 1 1 1 1 1 1 1 1 1 1 1	2 4 2 2 6 4 4 2 8 8 8 8 8 7 4 4 4 4 4 4 4 6 4			B A,B	Ride height increase For Front Suspension Image refer page 8 image 13 For Rear Suspension Image refer page 8 image 12 Essential vehicle kit refer items marked "A" for contents Essential front vehicle kit refer items marked "B" for contents Standard replacement Adds +/- 0.75° camber - suits raised vehicles Suit front and rear mounts
F F F F F F F R R F F F F F F F F F F F	Control arm - lower inner rear bushing Control arm - upper inner bushing Shock absorber - upper bushing Spring - pad bushing (+10mm) Spring - pad bushing (+20mm) Steering - rack & pinion mount bushing Panhard rod - bushing Spring - pad bushing (+10mm) Spring - pad bushing (+20mm) Trailing arm - lower bushing Trailing arm - upper bushing Trailing arm - upper bushing CRUISER FJ SERIES IFS FRONT COIL SPRING REAR CRUISER FJ SERIES IFS FRONT COIL SPRING REAR CRUISER FJ GSJ15 ON 6CYL SIS CONTROL BUSHINGS & OTHER Vehicle Enhancement Kit Control Arm kit - all Control arm - upper inner bushing Control arm - upper inner bushing (camber correction) Diff - mount bushing Steering - rack & pinion mount bushing Panhard rod - complete adjustable assembly	W53487 W53307 W33344 W73409 W73410 W13381 W83229 W73411 W73412 W63223 W63224 W63224 W63224 W63224 W63224 W63224 W63224 W632313 W63270 W93385 W13373 W83384	Mar-13 Mar-13 Mar-13 Mar-13 Mar-13 Mar-13	1 1 1 1 1 1 1 1 1 1 1 1 1 1 1 1 1 1 1	2 4 2 2 6 4 7 8 8 8 8 8 8 8 7 4 4 4 4 4 4 4 4 1			B A,B A,B	Ride height increase Ride height increase Ride height increase For Front Suspension Image refer page 8 image 13 For Rear Suspension Image refer page 8 image 12 Essential vehicle kit refer items marked "A" for contents Essential front vehicle kit refer items marked "B" for contents Standard replacement Adds +/- 0.75° camber - suits raised vehicles
	Control arm - lower inner rear bushing Control arm - upper inner bushing Shock absorber - upper bushing Spring - pad bushing (+10mm) Spring - pad bushing (+20mm) Steering - rack & pinion mount bushing Panhard rod - bushing Spring - pad bushing (+20mm) Trailing arm - lower bushing Trailing arm - lower bushing Trailing arm - upper bushing CRUISER FJ SERIES IFS FRONT COIL SPRING REAR DCRUISER FJ GSJ15 ON 6CYL SIS CONTROL BUSHINGS & OTHER Vehicle Enhancement Kit Control Arm kit - all Control arm - upper inner front & rear bushing Control arm - upper inner bushing Steering - rack & pinion mount bushing Panhard rod - complete adjustable assembly Panhard rod - bushing	W53487 W53307 W33344 W73409 W73410 W13381 W83229 W73411 W73412 W63223 W63224 W63224 W63224 W63224 W63224 W63224 W63224 W63224 W63223 W63224 W63224 W63227 W63313 W53312 W53312 W53313 W53270 W93385 W13373 W83384 W83383	Mar-13 Mar-13 Mar-13 Mar-13 Mar-13 Mar-13	1 1 1 1 1 1 1 1 1 1 1 1 1 1 1 1 1 1 1	2 4 2 2 6 4 7 2 8 8 8 8 8 7 7 4 4 4 4 4 4 4 4 4 1 1 4			B A,B	Ride height increase Ride height increase Ride height increase Ride height increase For Front Suspension Image refer page 8 image 13 For Rear Suspension Image refer page 8 image 12 Essential vehicle kit refer items marked "A" for contents Essential front vehicle kit refer items marked "B" for contents Standard replacement Adds +/- 0.75° camber - suits raised vehicles Suit front and rear mounts Heavy duty off - car adjustable - complete assembly with 85mm adjustment
F F F F F R R R R R R R R R R R R R	Control arm - lower inner rear bushing Control arm - upper inner bushing Shock absorber - upper bushing Spring - pad bushing (+10mm) Spring - pad bushing (+20mm) Steering - rack & pinion mount bushing Panhard rod - bushing Spring - pad bushing (+20mm) Trailing arm - lower bushing Trailing arm - lower bushing Trailing arm - upper bushing CRUISER FJ SERIES IFS FRONT COIL SPRING REAR CRUISER FJ GSJ15 ON 6CYL SIS CONTROL BUSHINGS & OTHER Vehicle Enhancement Kit Control Arm kit - all Control Arm kit - all Control arm - upper inner bushing Control arm - upper inner bushing Steering - rack & pinion mount bushing Panhard rod - complete adjustable assembly Panhard rod - bushing Sway bar - link washers	W53487 W53307 W33304 W73409 W73410 W13381 W83229 W73411 W73412 W63223 W63224 W63224 W63224 W63224 W63224 W63224 W63224 W63224 W63223 W63224 W63224 W63227 W63227 W63227 W63227 W63227 W63227 W63227 W63227 W63228 W70Y8X W70Y7	Mar-13 Mar-13 Mar-13 Mar-13 Mar-13 Mar-13	1 1 1 1 1 1 1 1 1 1 1 1 1 1 1 1 1 1 1	2 4 2 6 4 4 8 8 8 8 8 8 8 8 8 8 8 8 8 8 8 8 8			B A,B A,B	Ride height increase Ride height increase Ride height increase Ride height increase For Front Suspension Image refer page 8 image 13 For Rear Suspension Image refer page 8 image 12 Essential vehicle kit refer items marked "A" for contents Essential front vehicle kit refer items marked "B" for contents Standard replacement Adds +/- 0.75° camber - suits raised vehicles Suit front and rear mounts Heavy duty off - car adjustable - complete assembly with 85mm adjustment Cupped washers only no bushings
FRRRRR ND ND ND ND SR FFFFFRRRR RRRRRRRRRRRRRRRRRRRRRRRRR	Control arm - lower inner rear bushing Control arm - upper inner bushing Shock absorber - upper bushing Spring - pad bushing (+10mm) Spring - pad bushing (+20mm) Steering - rack & pinion mount bushing Panhard rod - bushing Spring - pad bushing (+10mm) Spring - pad bushing (+20mm) Trailing arm - lower bushing Trailing arm - lower bushing Trailing arm - upper bushing CRUISER FJ SERIES IFS FRONT COIL SPRING REAR CRUISER FJ SERIES IFS FRONT COIL SPRING REAR CRUISER FJ CSJ15 ON 6CYL SIS CONTROL BUSHINGS & OTHER Vehicle Enhancement Kit Control Arm kit - all Control arm - upper inner bushing Control arm - upper inner bushing Control arm - upper inner bushing Control arm - upper inner bushing Steering - rack & pinion mount bushing Panhard rod - bushing Sway bar - link washers Sway bar - mount bushing 19mm	W53487 W53307 W33344 W73409 W73410 W1381 W83229 W73411 W73412 W63223 W63224 W73410 W73410 W63223 W63224 W73410 W73412 W63224 W73411 W63223 W63224 W73412 W63224 W73412 W63224 W73412 W63224 W73412 W63224 W73412 W63224 W73412 W63224 W73412 W63224 W73412 W63224 W73412 W73412 W63224 W73412 W73	Mar-13 Mar-13 Mar-13 Mar-13 Mar-13 Mar-13	1 1 1 1 1 1 1 1 1 1 1 1 1 1 1 1 1 1 1	2 4 2 2 6 4 4 8 8 8 8 8 8 8 7 4 4 4 4 4 4 4 4 4 4			B A,B A,B	Ride height increase Ride height increase Ride height increase Ride height increase For Front Suspension Image refer page 8 image 13 For Rear Suspension Image refer page 8 image 12 Essential vehicle kit refer items marked "A" for contents Essential front vehicle kit refer items marked "B" for contents Standard replacement Adds +/- 0.75° camber - suits raised vehicles Suit front and rear mounts Heavy duty off - car adjustable - complete assembly with 85mm adjustment
R ND ND 06-0 1AS	Control arm - lower inner rear bushing Control arm - upper inner bushing Shock absorber - upper bushing Spring - pad bushing (+10mm) Spring - pad bushing (+20mm) Steering - rack & pinion mount bushing Panhard rod - bushing Spring - pad bushing (+20mm) Trailing arm - lower bushing Trailing arm - lower bushing Trailing arm - upper bushing CRUISER FJ SERIES IFS FRONT COIL SPRING REAR CRUISER FJ GSJ15 ON 6CYL SIS CONTROL BUSHINGS & OTHER Vehicle Enhancement Kit Control Arm kit - all Control Arm kit - all Control arm - upper inner bushing Control arm - upper inner bushing Steering - rack & pinion mount bushing Panhard rod - complete adjustable assembly Panhard rod - bushing Sway bar - link washers	W53487 W53307 W33304 W73409 W73410 W13381 W83229 W73411 W73412 W63223 W63224 W63224 W63224 W63224 W63224 W63224 W63224 W63224 W63223 W63224 W63224 W63227 W63227 W63227 W63227 W63227 W63227 W63227 W63227 W63228 W70Y8X W70Y7	Mar-13 Mar-13 Mar-13 Mar-13 Mar-13 Mar-13	1 1 1 1 1 1 1 1 1 1 1 1 1 1 1 1 1 1 1	2 4 2 6 4 4 8 8 8 8 8 8 8 8 8 8 8 8 8 8 8 8 8			B A,B A,B	Ride height increase For Front Suspension Image refer page 8 image 13 For Rear Suspension Image refer page 8 image 12 Essential vehicle kit refer items marked "A" for contents Essential vehicle kit refer items marked "B" for contents Standard replacement Adds +/- 0.75° camber - suits raised vehicles Suit front and rear mounts Heavy duty off - car adjustable - complete assembly with 85mm adjustment Cupped washers only no bushings Suits models with diff lock
F R R R R R R R R R R R R R	Control arm - lower inner rear bushing Control arm - upper inner bushing Shock absorber - upper bushing Spring - pad bushing (+10mm) Spring - pad bushing (+20mm) Steering - rack & pinion mount bushing Panhard rod - bushing Spring - pad bushing (+10mm) Spring - pad bushing (+20mm) Trailing arm - lower bushing Trailing arm - upper bushing CRUISER FJ SERIES IFS FRONT COIL SPRING REAR CRUISER FJ SERIES IFS FRONT COIL SPRING REAR CRUISER FJ GSJ15 ON 6CYL SIS CONTROL BUSHINGS & OTHER Vehicle Enhancement Kit Control Arm kit - all Control arm - upper inner bushing Control arm - upper inner bushing Control arm - upper inner bushing Control arm - upper inner bushing Steering - rack & pinion mount bushing Panhard rod - complete adjustable assembly Panhard rod - bushing Sway bar - link washers Sway bar - mount bushing 21mm	W53487 W53307 W33344 W73409 W73410 W13381 W83229 W73411 W73412 W63223 W63224 W70Y8FX W63224 W632270 W633270 W63385 W63384 W63384 W63383 W63384 W7046 W7040	Mar-13 Mar-13 Mar-13 Mar-13 Mar-13 Mar-13	1 1 1 1 1 1 1 1 1 1 1 1 1 1 1 1 1 1 1	2 4 2 2 6 4 4 8 8 8 8 8 8 8 8 8 8 8 8 8 8 8 8 8			B A,B A,B	Ride height increase Ride height increase Ride height increase Ride height increase For Front Suspension Image refer page 8 image 13 For Rear Suspension Image refer page 8 image 12 Essential vehicle kit refer items marked "A" for contents Essential front vehicle kit refer items marked "B" for contents Standard replacement Adds +/- 0.75° camber - suits raised vehicles Suit front and rear mounts Heavy duty off - car adjustable - complete assembly with 85mm adjustment Cupped washers only no bushings Suits models with diff lock Suits models without diff lock

t

_	Activate more grip.								
		Whiteline		d	×		ent		
LOC	Description	Part #	ETA	s Re	in Pack	Key Service	lignment	Kit	Notes
				Kits	# in	Key Ser	Aliç	Veh	
	TA cont.								
	CRUISER PRADO SERIES (G, R & V = PETROL, K = D CRUISER PRADO 70 SERIES	IESEL/TURBO	DIESEL)						Ear Front Supportion Image refer have 9 image 5
	1995 4/6CYL								For Front Suspension Image refer page 9 image 5 For Rear Suspension Image refer page 9 image 5
CHAS	SIS CONTROL BUSHINGS & OTHER							T	
	Leading arm - front/centre to diff bushing	W81428	-	1	4	0			Standard replacement
F	Leading arm - front/centre to diff bushing (caster correction)	W81730		1	4	 o	Х		2.5° caster adjustment - heavily voided provides greater articulation
F	Leading arm - front/centre to diff bushing (caster	W81730E		1	4		х		2.5° caster adjustment - non voided design economy option
	correction) Leading arm - front/centre to diff bushing (caster								, , , , , , , , , , , , , , , , , , , ,
F	correction)	W81730X		1	4		Х		3º caster adjustment - non voided
F	Panhard rod - bushing	W83393	Jan-12	1	4	00			
F	Shock absorber - lower bushing Sway bar - mount bushing 25mm	W31704 W23369		1	4				Suits large bracket (bracket height = 38mm)
F	Sway bar - mount bushing 26mm	W23257		1	2				Suits large bracket (bracket height = 38mm)
	Leading arm - rear/centre to diff bushing	W81428		1	4	0			
	Sway bar - link lower bushing Shock absorber - lower bushing	W22107 W31704		1	4	~ ~			
	Sway bar - mount bushing 25mm	W23369		1	2				Suits large bracket (bracket height = 38mm)
	Sway bar - mount bushing 26mm	W23257		1	2				Suits large bracket (bracket height = 38mm)
	CRUISER PRADO RZJ95, VZJ95, KZJ95 /03 4/6CYL								For Front Suspension Image refer page 8 image 13 For Rear Suspension Image refer page 8 image 12
	SIS CONTROL BUSHINGS & OTHER								ror real ouspension image refer page of mage 12
	Control arm - lower inner bushing	W53377		1	4				
	Steering - rack & pinion mount bushing Sway bar - link bushing	W12978 W21172		1	5 4			<u> </u>	Contains both driver & passenger's side bushings
	Sway bar - mount bushing 25mm	W21172 W23369		1	4			L	Suits large bracket (bracket height = 38mm)
F	Sway bar - mount bushing 26mm	W22598	Oct-12	1	2				Suits large bracket (bracket height = 38mm)
	Panhard rod - bushing Shock absorber - upper bushing	W83374 W31487		1	4	~		Α	
	Spring - pad bushing (+20mm)	W72821		1	2				Ride height increase
R	Sway bar - link assembly	W23442		1	2	0			Pair - vehicle specific ball/bushing style link
	Sway bar - link upper bushing	W31704 WTOY11R		1	4	~		Α	E se sufficient successive de la construction de la construction
	Trailing arm/panhard rod kit - all Trailing arm - lower bushing	W10111R W63378		1	8	0			Essential rear vehicle kit refer items marked "A" for contents Suits models 8/97 - on
R	Trailing arm - upper bushing	W63379		1	8	00		Α	
	CRUISER PRADO GRJ120, RZJ120, KZJ120 0/09 4/6CYL								For Front Suspension Image refer page 8 image 13
	SIS CONTROL BUSHINGS & OTHER								For Rear Suspension Image refer page 8 image 12
F&R	Vehicle Enhancement Kit	WTOY8X		1					Essential vehicle kit refer items marked "A" for contents
F	Control Arm kit - all Control arm - lower inner front & rear bushing	WTOY8FX W53312	-	1	4	~		B A,B	Essential front vehicle kit refer items marked "B" for contents
	Control arm - lower inner hushing	W53312 W53313		1	4			А,В	Standard replacement
	Control arm - upper inner bushing (camber correction)	W53270		1	4		х	A.B	Adds +/- 0.75° camber - suits raised vehicles
F	Diff - mount bushing	W93385		1	6			· ·	Suit front and rear mounts
F	Steering - rack & pinion mount bushing	W13373	Oct-12	1	4	~			
	Panhard rod - complete adjustable assembly	W83384		1	1	A	Х		Heavy duty off - car adjustable - complete assembly with 85mm adjustment
R R	Panhard rod - bushing Sway bar - link washers	W83383 KW2		1	4	~ ~		A	Cupped washers only no bushings
R	Sway bar - mount bushing 19mm	W21053		1	2				Suits models with diff lock
	Sway bar - mount bushing 21mm	W21105		1	I				Suits models without diff lock
	Trailing arm - complete lower arm assembly Trailing arm - lower bushing	W63096 W63380		1	2	~~ ~		Α	Complete new heavy duty arms & bushings installed - easy installation
	Trailing arm - upper bushing	W63215		1				A	
	SXA10, 11, 116								For Front Suspension Image refer page 9 image 16
	/00 4CYL SIS CONTROL BUSHINGS & OTHER								For Rear Suspension Image refer page 9 image 17
F	Sway bar - link assembly	W23255		1	2				Heavy duty universal ball/ball style link must cut to 62mm
	Sway bar - mount bushing 23mm	W22119		1	2				Suits 31mm height bracket
	Shock absorber - lower bushing Shock absorber - upper bushing	W31062 W21172		1	2				
RAV 4	ACA20, 21, 22, 23			, í					For Front Suspension Image refer page 9 image 16
									For Rear Suspension Image refer page 9 image 17
	SIS CONTROL BUSHINGS & OTHER Camber adj bolt kit - 15mm	KCA415		1	2		х		Adds +/- 1.5° camber
	Sway bar - link assembly	W23185		1	2	~~ ~		L	Pair - vehicle specific ball/ball style link
	Shock absorber - lower bushing	W31062		1	2				
	Shock absorber - upper bushing Sway bar - link assembly	W21172 W23180		1	4	~~ ~		-	Heavy duty universal ball/ball style link must cut to 100mm
VAUXI	HALL	1120100		<u> </u>		<u> </u>			
	EREY UBS25, 26, 69, 73								For Front Suspension Image refer page 8 image 13
	18 4/6CYL SIS CONTROL BUSHINGS & OTHER								For Rear Suspension Image refer page 8 or 9 image 12 or 1
	Control arm - lower inner rear bushing	W53446		1	4			L	
F	Control arm - upper inner bushing	W52811		1	4	0-0			
	Shock absorber - upper bushing Shock absorber - upper bushing	W31487 W21172		1	4				Suits models to - 11/01 Suits models 12/01 - on
	Shock absorber - upper bushing Sway bar - link assembly	W21172 W23180		1	4				Suits models 12/01 - on Heavy duty universal ball/ball style link must cut to 150mm
R	Sway bar - link assembly	W23180		1	2				Heavy duty universal ball/ball style link must cut to 210mm
	SWAGEN								For Front Suppopulation Imago references 9 imago 49
	OK 4WD DN 4CYL								For Front Suspension Image refer page 8 image 13 For Rear Suspension Image refer page 8 image 1
CHAS	SIS CONTROL BUSHINGS & OTHER								
	Spring - eye rear bushing	W73394	Jan-13	1	4				
R	Spring - eye shackle bushing	W73393	Jan-13	1	4	0-0		I	

LOC Description	Whiteline Part #	ETA	Kits Req	# in Pack	Key Service	Alignment	Veh Kit	Notes
UNIVERSAL PRODUCTS								
BUMP STOP - BUSHING Bump stop - bushing	W52278		1	2				OD=43, ID=0, L=58mm
Bump stop - bushing	W92328		1	2				OD=49, ID=12, L=35mm
Bump stop - bushing	W92333		1	2				OD=96, ID=34, L=87mm
Bump stop - bushing	W92334		1	2				OD=96, ID=19, L=68mm
Bump stop - bushing Bump stop - bushing	W92346 W92347		1	2				OD=55, ID=19.6, L=28mm OD=53.5, ID=19.6, L=50mm
Bump stop - bushing	W92348		1	2				OD=53.5, ID=19.6, L=50mm
Bump stop - bushing	W92827		1	2				OD=45.5, ID=0, L=38mm
Bump stop - bushing	W92898		1	2				OD=44.3, ID=18, L=70mm
Bump stop - bushing	W92899 W92900		1	2				OD=44, ID=18, L=57mm
Bump stop - bushing Bump stop - bushing	W92900 W92901		1	2				OD=43, ID=18, L=35mm OD=53, ID=12.3, L=49.5mm
Bump stop - bushing	W52124		1	2				1 stud L=61, W=25, H=43mm
Bump stop - bushing	W71824		1	2				2 stud L=61, W=25, H=48, X=40mm
EZY GREASE						_		
Ezy grease	W93200		1	10				Contains 10 sachets of "Ezy Grease"
Ezy grease HI-LIFT - JACK HANDLE HOLDER	W93201		1	50				Contains 50 sachets of "Ezy Grease"
Hi-lift - jack handle holder	W93405		1	1				No more rattling or lost jack handles - secures handle to jack body
SHEET				-				,
Sheet	W91252		1	1				L=600, W=300, T=5mm - 85A Duro
SHOCK ABSORBER - STONE GUARD	14/00/100		,	^				
Shock absorber - stone guard	W93192		1	2 100				Urethane shock absorber covers to protect shock body from damage
Shock absorber - stone guard	W93190			100				Urethane shock absorber covers to protect shock body from damage - bulk
Solid rod	W91797		1	1				OD=22, L=300mm - 85A Duro
Solid rod	W91798		1	1			L	OD=25, L=300mm - 85A Duro
Solid rod	W91799		1	1				OD=31, L=300mm - 85A Duro
Solid rod	W91800		1	1			<u> </u>	OD=37, L=300mm - 85A Duro
Solid rod Solid rod	W91801 W91803		1	1				OD=40, L=300mm - 85A Duro OD=50, L=300, 85A Duro
Solid rod	W91803		1	1				OD=50, L=300, 85A Duro
Solid rod	W91805		1	1				OD=75, L=300, 85A Duro
SPRING - PAD/TRIM PACKER BUSHING								
Spring - pad/trim packer bushing	W71473		1	2				115mm(OD) x 85mm(ID) x 4mm(Thick)
Spring - pad/trim packer bushing	W71474 W71475		1	2				115mm(OD) x 85mm(ID) x 6mm(Thick)
Spring - pad/trim packer bushing Spring - pad/trim packer bushing	W71475 W71477		1	2				OD=115, ID=85, H= 8mm OD=130, ID=95, H= 6mm
Spring - pad/trim packer bushing	W71478		1	2				OD=130, ID=95, H= 8mm
Spring - pad/trim packer bushing	W71476		1	2				OD=130, ID=95, H= 10mm
Spring - pad/trim packer bushing	W71479		1	2				135mm(OD) x 100mm(ID) x 4mm(Thick)
Spring - pad/trim packer bushing	W71480		1	2				135mm(OD) x 100mm(ID) x 6mm(Thick)
Spring - pad/trim packer bushing Spring - pad/trim packer bushing	W72042 W72043		1	2				OD=140, ID=32, H= 6mm 140mm(OD) x 33mm(ID) x 8mm(Thick)
Spring - pad/trim packer bushing	W72043 W72044		1	2				OD=140, ID=32, H=10mm
Spring - pad/trim packer bushing	W72045		1	2				140mm(OD) x 33mm(ID) x 12mm(Thick)
Spring - pad/trim packer bushing	W72821		1	2				OD=150, ID=110, T=20mm
Spring - pad/trim packer bushing	W72820		1	2				OD=150, ID=110, T=25mm
Spring - pad/trim packer bushing Spring - pad/trim packer bushing	W72821 W72821		1	2				OD=158, ID=98, H=20mm OD=180, ID=140, H=20mm
Spring - pad/trim packer bushing	W72821 W73385		1	2				OD=180, ID=140, H=2011III OD=180, ID=140, H=30mm
SWAY BAR - LINK KIT ADJUSTABLE BALL JOINT				-				
Sway bar - link assembly heavy duty adj steel ball	KLC140-060		1	2				Heavy duty steel ball with 10mm ball stud - 60-80mm (no turnbuckle)
Sway bar - link assembly heavy duty adj steel ball	KLC140-090		1	2				Heavy duty steel ball with 10mm ball stud - 90-115mm
Sway bar - link assembly heavy duty adj steel ball	KLC140-115 KLC140-135		1	2				Heavy duty steel ball with 10mm ball stud - 115-140mm
Sway bar - link assembly heavy duty adj steel ball Sway bar - link assembly heavy duty adj steel ball	KLC140-135 KLC140-155		1	2				Heavy duty steel ball with 10mm ball stud - 135-160mm Heavy duty steel ball with 10mm ball stud - 155-180mm
Sway bar - link assembly heavy duty adj steel ball	KLC140-175		1	2		<u> </u>		Heavy duty steel ball with 10mm ball stud - 155-180mm
Sway bar - link assembly heavy duty adj steel ball	KLC140-195		1	2				Heavy duty steel ball with 10mm ball stud - 195-220mm
Sway bar - link assembly heavy duty adj steel ball	KLC140-215		1	2				Heavy duty steel ball with 10mm ball stud - 215-240mm
Sway bar - link assembly heavy duty adj steel ball	KLC140-235		1	2				Heavy duty steel ball with 10mm ball stud - 235-260mm
Sway bar - link assembly heavy duty adj steel ball Sway bar - link assembly heavy duty adj steel ball	KLC140-255 KLC140-275		1	2				Heavy duty steel ball with 10mm ball stud - 255-280mm Heavy duty steel ball with 10mm ball stud - 275-300mm
Sway bar - link assembly heavy duty adj steel ball	KLC140-275		1	2				Heavy duty steel ball with 10mm ball stud - 275-300mm
Sway bar - link assembly heavy duty adj steel ball	KLC140-315		1	2			L	Heavy duty steel ball with 10mm ball stud - 255-520mm
Sway bar - link assembly heavy duty adj steel ball	KLC140-335		1	2				Heavy duty steel ball with 10mm ball stud - 335-360mm
Sway bar - link assembly heavy duty adj steel ball	W23180		1	2				H/D universal ball link cut to length, range 80 - 320mm long,10mm stud & fully adj
Sway bar - link assembly heavy duty adj steel ball	W23391		1	2				H/D universal ball/bush link cut to length, link is 260mm long, 10mm ball stud with washers nuts & bushings
Sway bar - link assembly heavy duty adj steel ball	KLC180-060		1	2				Heavy duty steel ball with 12mm ball stud - adjustable 60-80mm (no turnbuckle)
Sway bar - link assembly heavy duty adj steel ball	KLC180-090		1	2			<u> </u>	Heavy duty steel ball with 12mm ball stud - 90-115mm
Sway bar - link assembly heavy duty adj steel ball Sway bar - link assembly heavy duty adj steel ball	KLC180-115 KLC180-135		1	2				Heavy duty steel ball with 12mm ball stud - 115-140mm Heavy duty steel ball with 12mm ball stud - 135-160mm
Sway bar - link assembly heavy duty adj steel ball Sway bar - link assembly heavy duty adj steel ball	KLC180-135 KLC180-155		1	2		<u> </u>	-	Heavy duty steel ball with 12mm ball stud - 135-160mm Heavy duty steel ball with 12mm ball stud - 155-180mm
Sway bar - link assembly heavy duty adj steel ball	KLC180-175		1	2			1	Heavy duty steel ball with 12mm ball stud - 175-200mm
Sway bar - link assembly heavy duty adj steel ball	KLC180-195		1	2				Heavy duty steel ball with 12mm ball stud - 195-220mm
Sway bar - link assembly heavy duty adj steel ball	KLC180-215		1	2				Heavy duty steel ball with 12mm ball stud - 215-240mm
Sway bar - link assembly heavy duty adj steel ball	KLC180-235		1	2			<u> </u>	Heavy duty steel ball with 12mm ball stud - 235-260mm
Sway bar - link assembly heavy duty adj steel ball Sway bar - link assembly heavy duty adj steel ball	KLC180-255 KLC180-275		1	2				Heavy duty steel ball with 12mm ball stud - 255-280mm Heavy duty steel ball with 12mm ball stud - 275-300mm
Sway bar - link assembly heavy duty adj steel ball	KLC180-275		1	2			1	Heavy duty steel ball with 12mm ball stud - 275-300mm Heavy duty steel ball with 12mm ball stud - 295-320mm
Sway bar - link assembly heavy duty adj steel ball	KLC180-315		1	2		L	L	Heavy duty steel ball with 12mm ball stud - 200020mm
Sway bar - link assembly heavy duty adj steel ball	KLC180-335		1	2				Heavy duty steel ball with 12mm ball stud - 335-360mm
Sway bar - link assembly heavy duty adj steel ball	W23255		1	2				H/D universal ball link cut to length, range 80 - 320mm long,12mm stud & fully adj
Sway bar - link assembly heavy duty adj steel ball	W23393		1	2				washers nuts & bushings

	Description	Whiteline Part #	ΕΤΑ	Kits Req	# in Pack	Key Service	Alignment	Veh Kit	Notes
SWAY	BAR - LINK THREADED ROD								
	Sway bar - link threaded rod	KL13		1					115mm (4.5") - Links, Nuts & Washers
	Sway bar - link threaded rod	KL13P		1	2				140mm (5.5") - Links, Nuts & Washers & Bushings
	Sway bar - link threaded rod	W21806		1	2				L=140mm (5.5") Links, Nuts & Washers (Bushings not incl.)
	Sway bar - link threaded rod Sway bar - link threaded rod	W21806S W21807		1	2				140mm (5.5") - Links, Nuts, Washers & Bushings L=165mm (6.5") Links, Nuts & Washers (Bushings not incl.)
	Sway bar - link threaded rod	W21807 W21808		1	2				L=105mm (6.5) Links, Nuts & Washers (Bushings not incl.)
	Sway bar - link threaded rod	W21808S		1	2				200mm (8.0") - Links, Nuts, Washers & Bushings
	Sway bar - link threaded rod	W21809		1	2				L=240mm (9.5") Links, Nuts & Washers (Bushings not incl.)
	Sway bar - link threaded rod	W21809S		1	2				240mm (9.5") - Links, Nuts, Washers & Bushings
	Sway bar - link threaded rod	W21810		1	2				L=280mm (11") Links, Nuts & Washers (Bushings not incl.)
	Sway bar - link threaded rod	W21810S		1	2				280mm (11") - Links, Nuts, Washers & Bushings
	Sway bar - link threaded rod	W21807S		1	2				L=165mm (6.5) Links, Nuts & Washers (Bushings incl.)
	Sway bar - link threaded rod	W23000A		1	2				L=280mm new style h/duty "S' shaped link, Nuts & Washers (Bushings incl.)
	Sway bar - link threaded rod	W23000A/10		1	10				L=280mm new style h/duty "S' shaped link, Nuts & Washers (Bushings incl.) bulk pack containing 10 kits
SWAY	BAR - S LINK								
<u> </u>	Sway bar - S link (Double eye)	KLD55		1					Double eye S link - 55mm centres
—	Sway bar - S link (Double eye)	KLD55B		1	2				Double eye S link - 55mm centres with bolts
	Sway bar - S link (Double eye)	KLD110B KLS125		1	2				Double eye S link - 110mm centres with bolts
	Sway bar - S link (Double eye)	KLS125 KLS190		1	2				Single eye link kit - 125mm centres
<u> </u>	Sway bar - S link (Double eye) Sway bar - S link service bushing kit	W0004		1					Single eye link kit - 190mm centres Service bushing kit for S link or single eye link 2 x bushing in kit
SWAY	BAR - LINK BUSHING	¥¥0004			2				
- 1/A	Sway Bar - link bushing	W22120		1	4				OD=21, ID= 8, L=13mm
	Sway Bar - link bushing	W21169		1	8				OD=21, ID= 8, L=13mm
	Sway Bar - link bushing	W21169/100		1					OD=21, ID= 8, L=13mm - bulk pack containing 100 loose bushings
	Sway bar - link bushing	W22121		1	8				OD=21, ID=8, L=15mm locator OD = 14mm
	Sway Bar - link bushing	W31704		1	4				OD=28.5, ID=10, L=15mm
	Sway Bar - link bushing	W21014		1	8				OD=28, ID=10, L=18mm, locator OD = 14mm
	Sway Bar - link bushing	W21014/10		1	10				OD=28, ID=10, L=18mm, locator OD = 14mm - bulk pack containing 10 kits
	Sway Bar - link bushing	W21014/100		1	100				OD=28, ID=10, L=18mm, locator OD = 14mm - bulk pack containing 100 loose
	, ,	W31704		1	4				bushings OD=28, ID=10, L=18mm, locator OD = 14mm
	Sway Bar - link bushing Sway Bar - link bushing	W31704 W21013		1	4				OD=28, $ID=10$, $L=18$ mm, locator $OD=14$ mm OD=28, $ID=10$, $L=18$ mm, locator $OD=18$ mm
	Sway Bar - link bushing	W21013/10		1	10				OD=28, ID=10, L=18mm, locator OD = 18mm - bulk pack containing 10 kits
									OD=28, $ID=10$, $L=18$ mm, locator $OD=18$ mm - bulk pack containing 100 loose
	Sway Bar - link bushing	W21013/100		1	100				bushings
	Sway Bar - link bushing	W31207		1	8				OD=29.5, ID=10, L=14.5mm
	Sway Bar - link bushing	W21999A		1	8				OD=33, ID=10, L=20mm, locator OD = 17mm (saucer shape)
	Sway Bar - link bushing	W21999A/10		1	10				OD=33, ID=10, L=20mm, locator OD = 17mm (saucer shape) - bulk pack containing 10 kits
	Sway Bar - link bushing	W21999A/100		1	100				OD=33, ID=10, L=20mm, locator OD = 17mm (saucer shape) - bulk pack containing 100 loose bushings
SWAY	(BAR - LINK WASHERS				C C				
0.00	Sway bar - link washers	KW2		1	8				Cupped washers only no bushings
SWAY	(BAR - MOUNT BUSHING	14/00000		4	0				
	Sway Bar - mount bushing 14mm Sway Bar - mount bushing 17mm	W22080 W21260		1					Universal 14mm sway bar D bushings - suits Universal mounting brackets
	Sway Bar - mount bushing 17mm	W21260 W21086		1	2				Universal 17mm sway bar D bushings - suits Universal mounting brackets Universal 18mm sway bar D bushings - suits Universal mounting brackets
	Sway Bar - mount bushing 19mm	W21053		1	2				Universal 19mm sway bar D bushings - suits Universal mounting brackets
	Sway Bar - mount bushing 20mm	W21063		1	2			İ	Universal 20mm sway bar D bushings - suits Universal mounting brackets
	Sway Bar - mount bushing 21mm	W21105		1	2				Universal 21mm sway bar D bushings - suits Universal mounting brackets
	Sway Bar - mount bushing 22mm	W21047		1	2				Universal 22mm sway bar D bushings - suits Universal mounting brackets
	Sway Bar - mount bushing 23mm	W21175		1	2				Universal 23mm sway bar D bushings - suits Universal mounting brackets
	Sway Bar - mount bushing 24mm	W21058		1					Universal 24mm sway bar D bushings - suits Universal mounting brackets
	Sway Bar - mount bushing 25mm	W21212		1	2				Universal 25mm sway bar D bushings - suits Universal mounting brackets
	Sway Bar - mount bushing 26mm	W22788		1	2			L	Universal 26mm sway bar D bushings - suits Universal mounting brackets
	Sway Bar - mount bushing 27mm	W21269		1					Universal 27mm sway bar D bushings - suits Universal mounting brackets
 	Sway Bar - mount bushing 28mm	W22789		1					Universal 28mm sway bar D bushings - suits Universal mounting brackets
SWAY	Sway Bar - mount bushing 30mm / BAR - MOUNT HEAVY DUTY	W21270		1	2				Universal 30mm sway bar D bushings - suits Universal mounting brackets
OWA	Sway bar - heavy duty mount bushing 30mm	W0410-30		1	2				Universal heavy duty 30mm sway bar D bushings - suits KS30 mounting bracket
	Sway bar - heavy duty mount bushing 32mm	W0410-32		1	2				Universal heavy duty 32mm sway bar D bushings - suits KS30 mounting bracket
0									
SWAY	BAR - MOUNT BRACKET	W24204		4	2				V = 65mm contro to contro
<u> </u>	Sway Bar - mount bracket Sway bar - mount bracket	W21301 KS30		1					X = 65mm centre to centre X = 62-88mm slotted hole Heavy Duty sway bar D mount bracket
TURN	BUCKLE - KIT	1.000			2				A - 02-00mm Sidled Hole Heavy Duly Swdy Ddi D mount Didcket
	Turn buckle - kit	KTB180		2	1				3/4 UNF x 180mm - single turn buckle
	Turn buckle - kit	KTB200		2	1				M20 x 180mm - single turn buckle
-									

TERMS AND CONDITIONS

Definitions

1.1 "Seller" shall mean Redranger Pty Ltd its succ nd assigns or any person acting on behalf of and with the authority of Redranger Ptv I td.

1.2 "Buyer" shall mean the Buyer (or any person acting on behalf of and with the authority of the Buyer) as described on any quotation, work authorisation or other form as provided by the Seller to the Buyer. 1.3 "Guarantor" means that person (or persons), or entity, who agrees to be liable for the debts of the Buyer on a principal debtor basis.

1.4 "Goods" shall mean Goods supplied by the Seller to the Buyer (and where the context so permits shall include any supply of Services as hereinafter defined) and are as described on the invoices, quotation, work authorisation or any other forms as provided by the Seller to

 the Buyer.
 1.5 "Services" shall mean all Services supplied by the Seller to the Buyer and includes any advice or recommendations (and where the context so

In a match of the second received in the second
2 The Commor alth Trade Practices Act 1974 ("TPA") and Fair Trading Acts ("FTA")

2.1 Nothing in this agreement is intended to have the effect of contracting out of any applicable provisions of the TPA or the FTA in each of the States and Territories of Australia, except to the extent permitted by those Acts where applicable.

3 Acceptance

3.1 Any instructions received by the Seller from the Buyer for the supply of Goods and/or the Buyer's acceptance of Goods supplied by the Seller shall constitute acceptance of the terms and conditions contained herein.

3.2 Where more than one Buyer has entered into this agreement, the Buyers shall be jointly and severally liable for all payments of the Price.
3.3 Upon acceptance of these terms and conditions by the Buyer the terms and conditions are binding and can only be amended with the 3.4 The Buyer shall give the Seller. not less than fourteen (14) days

prior written notice of any proposed change of ownership of the Buyer prior whitein holds of any proposed change of ownership of use Sujer or any change in the Buyer's name and/or any other change in the Buyer's details (including but not limited to, changes in the Buyer's address, facsimile number, or business practice). The Buyer shall be liable for any loss incurred by the Seller as a result of the Buyer's failure to comply with this clause.

3.5 There terms and conditions replace and supersede all other terms

 and conditions between the Seller and Buyer.
 3.6 Upon acceptance of an offer by the Seller, a binding agreement shall arise between the Buyer and the Seller and these terms and conditions will be incorporated into such agreement. If any terms and conditions are contained in any order, offer, acceptance or invoice of the Buyer then it is specifically agreed between the Buyer and the Seller that such terms and conditions are null and void and shall not apply. All representations, statements, terms and conditions and warranties (whether implied by statute or otherwise) not embodied in this agreement are expressly excluded to the fullest extent permitted by law. 4 Delivery Of Goods

4.1 At the Seller's sole discretion delivery of the Goods shall take place when:

(a) the Buyer takes possession of the Goods at the Seller's address; or (b) the Buyer takes possession of the Goods at the Buyer's nominated address (in the event that the Goods are delivered by the Seller or the

 (c) the Buyer's nominated carrier takes possession of the Goods in which event the carrier shall be deemed to be the Buyer's agent

4.2 At the Seller's sole discretion the costs of delivery are:

(a) included in the Price; or (b) in addition to the Price; or

 (c) for the Buyer's account.
 4.3 The Buyer shall make all arrangements necessary to take delivery of the Goods whenever they are tendered for delivery. In the event that 4.4 Delivery of the Goods to a third party nominated by the Buyer is4.4 Delivery of the Goods as arranged then the

deemed to be delivery to the Buyer for the purposes of this agreement. **4.5** The Seller may deliver the Goods by separate installments. Each separate installment shall be invoiced and paid in accordance with the provisions in these terms and conditions.

4.6 The failure of the Seller to deliver shall not entitle either party treat this contract as repudiated.

4.7 The Seller shall not be liable for any loss or damage whatever due to all due to circumstances beyond the control of the Seller.

A8 Subject to clause 9.1, the Buyer must give written notice to the Seller within 7 days from the date of receipt of the Goods. Goods which are alleged to be defective must then be placed aside for inspection by a representative of the Seller. If the Buyer fails to give such notice. the Goods shall be deemed to be accepted by the Buyer who shall be bound to accept and pay for the Goods. Claims of shortages in delivery or damage to goods may only be made within two business days from the date of delivery.

5.1 If the Seller retains ownership of the Goods nonetheless, all risk for

5.1 If the Celer results twine still point the Code Interest, an Fisk for the Codes passes to the Buyer on delivery.
5.2 If any of the Codes are damaged or destroyed following delivery but prior to ownership passing to the Buyer, the Seller is entitled to receive all insurance proceeds payable for the Goods. The production of these terms and conditions by the Seller is sufficient evidence of the Seller's rights to receive the insurance proceeds without the need for any rson dealing with the Seller to make further enquiries 6 Title

6.1 The Seller and Buyer agree that ownership of the Goods shall not pass until:

(a) the Buyer has paid the Seller all amounts owing for the particular oods: and (b) the Buyer has met all other obligations due by the Buyer to the Seller

6.2 Receipt by the Seller of any form of payment other than cash shall

not be deemed to be payment until that form of payment has been honoured, cleared or recognised and until then the Seller's ownership or rights in respect of the Goods shall continue. 6.3 It is further agreed that:

(a) where practicable the Goods shall be kept separate and identifiable until the Seller shall have received payment and all other obligations of the Buyer are met; and

(b) until such time as ownership of the Goods shall pass from the Seller

to the Buyer the Seller may give notice in writing to the Buyer to return the Goods or any of them to the Seller. Upon such notice the rights of the Buyer to obtain ownership or any other interest in the Goods shall cease; and

(c) the Seller shall have the right of stopping the Goods in tr whether or not delivery has been made; and

(d) if the Buyer fails to return the Goods to the Seller then the Seller or the Seller's agent may enter upon and into land and premises owned, occupied or used by the Buyer, or any premises as the invitee of the Buyer, where the Goods are situated and take possession of the Gor and

(e) the Buyer is only a bailee of the Goods and until such time as the Seller has received payment in full for the Goods then the Buyer shall hold any proceeds from the sale or disposal of the Goods, up to and including the amount the Buyer owes to the Seller for the Goods, on trust for the Seller: and

(f) the Buyer shall not deal with the money of the Seller in any way which may be adverse to the Seller; and (a) the Buyer shall not charge the Goods in any way nor grant nor

of the Seller; and (h) the Seller can issue proceedings to recover the Price of the Goods sold notwithstanding that ownership of the Goods

(i) until such time that ownership in the Goods passes to the Buyer, if the Goods are converted into other products, the parties agree that the Seller will be the owner of the end products.

7 Description and Specification

7,1 Whilst every effort is made to ensure the accuracy of the descriptions, illustrations, and material contained in any catalogue price list, brochure, leaflet, specification sheet, technical data sheet, or other descriptive matter or advice provided by or on behalf of the Seller, the Buyer acknowledges and accepts that this descriptive matter or advice describes the general nature of the Goods only and does not form a part of any order or agreement or amount to a representation or warranty. The Seller reserves the right to modify the design of Goods without notice

7.2 The Seller will not be liable for any defect in Goods arising from designs, drawings or specifications supplied to the Seller by the Buyer or its agents.

7.3 The Seller reserves the right to make any changes to designs drawings or specifications supplied to the Seller which are required to comply or conform with any applicable safety or statutory requirements or which do not materially affect the quality or usage of the Goods by the Buyer.

74 The Seller does not warrant or quarantee that any Goods supplied by the Seller which are based in whole or in part upon any designs, drawings or specifications supplied to the Seller will achieve any standard or performance or be suitable for any specific purpose. 8 Fitment of Parts

8.1 It is the sole responsibility of the Buyer that the Goods are fit for purpose, and are fitted correctly as recommended by the manufacturer's instructions. The Seller shall not be liable whatso for any damage or loss caused by the fitment of incorrect parts. 9 Defects

9.1 The Buyer shall inspect the Goods on delivery and shall within fourteen (14) days of delivery (time being of the essence) notify the Seller of any alleged defect, shortage in quantity, damage or failure to comply with the description or quote. The Buyer shall afford the Seller an opportunity to inspect the Goods within a reasonable time following delivery if the Buyer believes the Goods are defective in any way. If the Buyer shall fail to comply with these provisions the Goods shall be presumed to be free from any defect or damage. For defective Goods, which the Seller has agreed in writing that the Buyer is entitled to replacing the Soller's liability is limited to either (at the Soller's discretion) replacing the Goods or repairing the Goods except where the Buyer has acquired Goods as a consumer within the meaning of the Trade Practices Act 1974 (CWIth) or the Fair Trading Acts of the relevant state or territories of Australia, and is therefore also entitled to, at the consumer's discretion either a refund of the purchase price of the Goods, or repair of the Goods, or replacement of the Goods 10 Returns

10.1 Returns will only be accepted provided that:

(a) the Buyer has complied with the provisions of clause 9.1; and

(b) the Seller has agreed in writing to accept the return of the Goods

(c) the Goods are returned at the Buyer's cost within fourteen (14) days (d) the Seller will not be liable for Goods which have not been stored or

ed in a proper manner; and

(e) the Goods are returned in the condition in which they were delivered and with all packaging material, brochures and instruction material in is new condition as is reasonably possible in the circumstances

10.2 The Seller may (in its discretion) accept the return of Goods for credit but this may incur a handling fee of fifteen percent (15%) of the value of the returned Goods plus any freight. Should the Seller decide to accept the return of the goods from the Purchaser, the Purchaser must apply for and receive a "tracking" number from the Company and provide original invoice number before a credit will be considered. Gods made to order or purchased specifically on behalf of the Purchaser will not be credited.

11 Warranty

11.1 For Goods not manufactured by the Seller, the warranty shall be the current warranty provided by the manufacturer of the Goods. The Seller shall not be bound by nor be responsible for any term, condition representation or warranty other than that which is given by the manufacturer of the Goods.

11.2 The Buyer acknowledges that any warranty for "Road-Rated" Goods will be void if used on a race circuit, or in any form of motor sport,

Goods will be vola it used off a case of our, or in any form of nacional case, or in any form of racing in general. **11.3** No warranty, either specified or implied, is given for any Goods specified as "Race", "Competition", or "Off-road".

11.4 The Seller gives no warranty as to the fitness of the Goods for any particular purpose or use and shall have no liability in that regard. Goods supplied under this agreement should only be used after the Goods have been properly tested by or on behalf of the Buyer. The risks involved and any cost of testing the Goods will be the Buyer's responsibility.

11.5 Whiteline Branded Product - The Seller warrants all road rated (excludes items marked "Race" or "for off-road use only") catalogued product under its various brands to the original Buyer against for the second s occurs first. Warranty is automatically voided for all products if they are used on a race circuit or in any form of racing in general. Any products



catalogued or marked as "Race" or "Off-road use only" are not suitable for convertional road use and are not covered by this nor any other warranty whether specified or implied. The Seller's obligation under this warranty is limited to the replacement of the defective unit. The cost of removal of the defective unit and the installation of a repla unit are not included.

12 Intellectual Property

12.1 Where the Seller has designed, drawn or written Goods for the Buyer, then the copyright in those designs and drawings and documents shall remain vested in the Seller, and shall only be used by the Buyer at the Seller's discretion. 12.2 The Buyer warrants that all designs or instructions to the Seller

will not cause the Seller to infringe any patent, registered design or trademark in the execution of the Buyer's order and the Buyer agrees to indemnify the Seller against any action taken by a third party against the Seller in respect of any such infringement.

12.3 The Buyer agrees to indemnify and keep indemnified the Seller, its servants and agents against all actions, liabilities, claims, demands, costs, expenses and damages which the Seller, its servants or agents may incur. sustain or be subjected to in consequence of it, having at the request of the Buyer, applied a design or any other markings on the Goods.

the Goods. **12.4** Where the Buyer provides information regarding Goods which are to be used for products which require particular identification pursuant to any law or regulation of a competent Government Authority, compliance with any such law or regulation is the sole responsibility of the Buyer who agrees to indemnify the Seller against all liability, claims, costs and expenses of any nature arising from any infringement or non-compliance. No liability is accepted nor warranty given concerning the readability or suitability of symbols, codes or wording on the Goods. 13 Limitation of Liability

13.1 Subject to the provisions of the Trade Practices Act, the Seller will not be liable for any direct, indirect, special or consequential loss or damage or claims, costs or expenses, suffered or incurred by the Buyer or any third party however so caused (for the avoidance of doubt this or any unit party however so caused for the avoidance in doubt this includes but is not limited to any matter arising out of any use or fitting of the goods.] The Seller is not liable for any payments in connection with or claims arising from any misuse, negligence, mishandling, incorrect or improper storage of goods or any consequential damages which flow from them. In particular, the Seller shall not be liable for:

(a) defects or damage caused in whole or in part by misuse, abuse eglect, error, electrical or other overload, improper installation, repair, alteration or accident;

(b) transport, installation, removal, labour or other costs

 (c) anapper a magnetic relation, relation is durate costs.
 (c) modifications or changes to the Goods not authorised in writing by the Seller or any other unauthorised acts by the Buyer or a third party.
 (d) Goods not manufactured by the Seller (although the Seller will (c) because the manufacture of any claim optimized in the Buyer the benefit of any claim made by the Seller and accepted by the manufacturer of such Goods under any warranty given by that manufacturer); and

(e) technical advice or assistance given or tendered by the Seller to the Buyer whether or not in connection with the manufacture or supply of the Goods. The Seller's liability shall in all circumstances be limited to:-(f) the replacement of the Goods; or

(g) the supply of equivalent Goods; or
 (h) payment of the cost of replacing the Goods or acquiring equivalent

Goods: or

(i) the repair of the Goods or payment of the cost of having the Goods repaired; as the Seller may select in its absolute discretion. 14 Cancellation

14.1 The Seller may cancel any contract to which these terms and conditions apply or cancel delivery of Goods at any time before the Goods are delivered by giving written notice to the Buyer. On giving such notice the Seller shall repay to the Buyer any sums paid in respect of the Price. The Seller shall not be liable for any loss or damage whatever arising from such cancellation. 14.2 In the event that the Buyer cancels delivery of Goods the Buyer shall be liable for any loss incurred by the Seller (including, but not limited to, any loss of profits) up to the time of cancellation

15 Force Maieure

15.1 The Seller will make all reasonable efforts to supply the Goods but failure to do so for any reason beyond the reasonable control of the Seller including, but not limited to, an Act of God, wer, strikes, lock-outs, fire, flood or drought, or owing to the Seller's inability to procure materials or supplies except at increased prices due to any of the foregoing causes, shall not constitute a breach of contract by the Seller and its obligation to supply the Goods will be suspended. In those circumstances, the Seller may at any time cancel this agreement or any unfulfilled part, or renew it upon cessation of the reason which usly made it unable to supply the Goods.

16 General

16.1 If any provision of these terms and conditions shall be invalid, void, lifegal or unenforceable the validity, existence, legality and enforceability of the remaining provisions shall not be affected, prejudiced or impaired. 16.2 These terms and conditions and any contract to which they apply shall be governed by the laws of New South Wales and are subject to the jurisdiction of the courts of New South Wales.

16.3 The Seller shall be under no liability whatever to the Buyer for any indirect loss and/or expense (including loss of profit) suffered by the Buyer arising out of a breach by the Seller of these terms and conditions.

16.4 In the event of any breach of this contract by the Seller the remedies of the Buyer shall be limited to damages which under no circumstances shall exceed the Price of the Goods.

16.5 The Buyer shall not be entitled to set off against or deduct from the

Price any sums owed or claimed to be owed to the Buyer by the Seller. 16.6 The Seller may license or sub-contract all or any part of its rights and obligations without the Buyer's consent.

16.7 The Buyer agrees that the Seller may review these terms and conditions at any time. If, following any such review there is to be any change to these terms and conditions, then that change will take effect from the date

 an which the Seller notifies the Buyer of such change.
 16.8 Neither party shall be liable for any default due to any act of God, war, terrorism, strike, lock-out, industrial action, fire, flood, drought, storm or other event beyond the reasonable control of either party.

16.9 The failure by the Seller to enforce any provision of these terms and conditions shall not be treated as a waiver of that provision, nor shall it affect the Seller's right to subsequently enforce that provision.

16.10 All equipment and other items used in the manufacture of the Goods shall, in the absence of a written agreement to the contrary, remain the exclusive property of the Seller notwithstanding any contribution by the Buyer in respect of the cost of their production, use or maintenance.

WHITELINE whiteline.com.au

Contact Details

United King	Jdom &	Europe	e Office
Phone	+44 1	383 7	23 850
Fax	+44 1	383 7	24 458

Sales : sales@redrangeruk.co.uk Technical support: support@redrangeruk.co.uk

Address: Redranger Pty Ltd Unit 3C 15 Dickson Court, Dunfermline Scotland KY12 7SG United Kingdom